# Lower Colorado River Multi-Species Conservation Program

Balancing Resource Use and Conservation

## Post Development Bat Monitoring





#### Goals

Distribution & habitat use

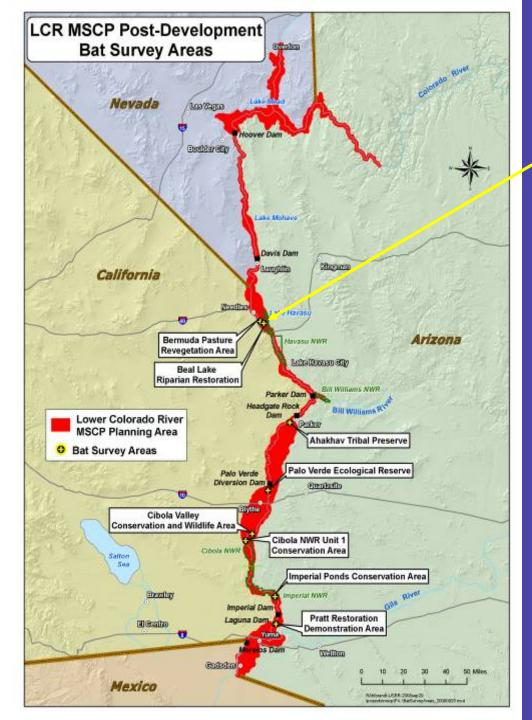
 Changes in bat activity as habitats mature

Management guidelines

Adaptive management







Beal Riparian and Marsh
Restoration Area

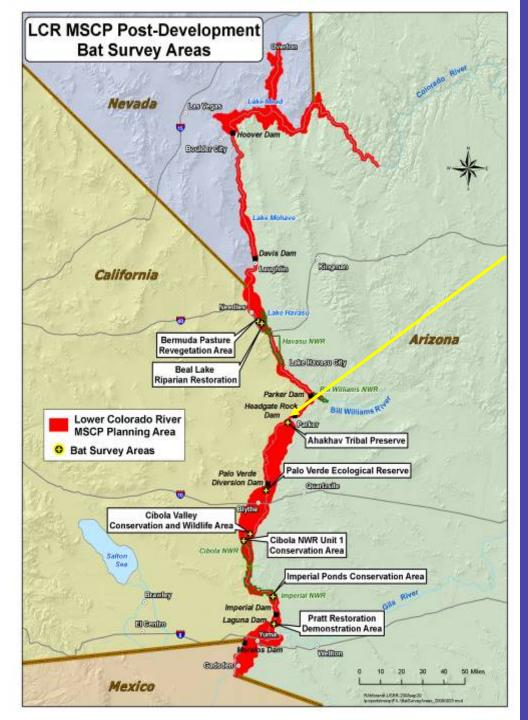
**Ahakhav Preserve** 

Palo Verde Ecological Reserve

**Cibola Valley Conservation Area** 

Cibola National Wildlife Refuge Unit #1

**Imperial Ponds Conservation Area** 



**Beal Riparian and Marsh Restoration Area** 

**Ahakhav Preserve** 

**Palo Verde Ecological Reserve** 

Cibola Valley Conservation Area

Cibola National Wildlife Refuge Unit #1

**Imperial Ponds Conservation Area** 



**Beal Riparian and Marsh Restoration Area** 

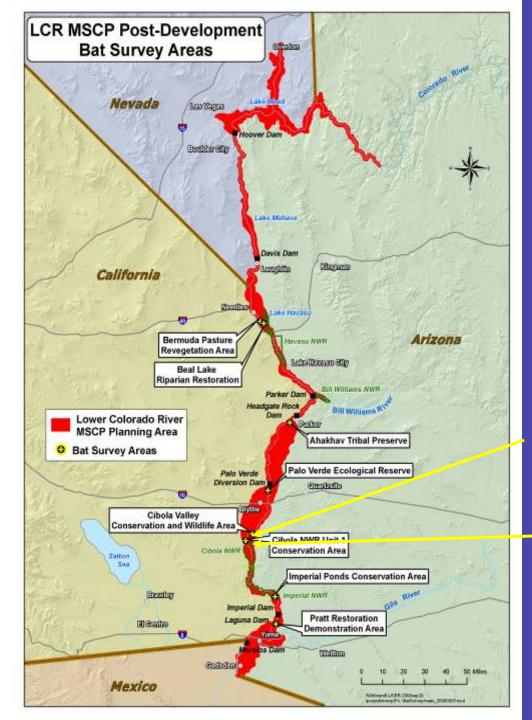
**Ahakhav Preserve** 

Palo Verde Ecological Reserve

Cibola Valley Conservation Area

Cibola National Wildlife Refuge Unit #1

**Imperial Ponds Conservation Area** 



**Beal Riparian and Marsh Restoration Area** 

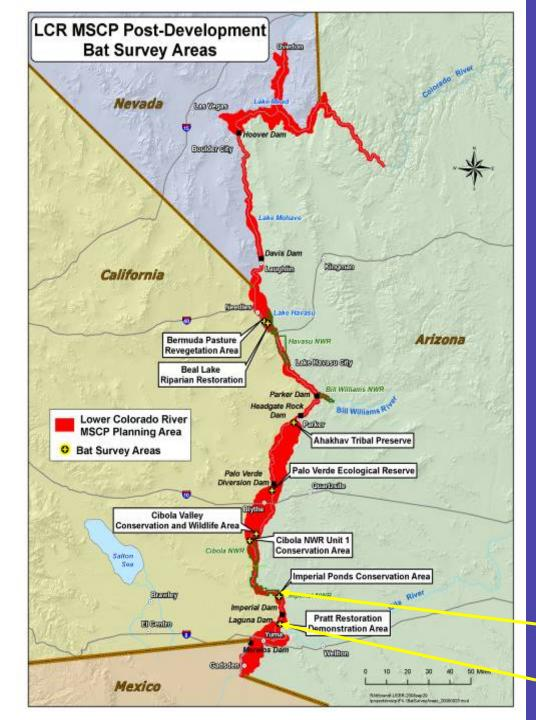
**Ahakhav Preserve** 

Palo Verde Ecological Reserve

Cibola Valley Conservation Area

Cibola National Wildlife Refuge Unit #1

**Imperial Ponds Conservation Area** 



**Beal Riparian and Marsh Restoration Area** 

**Ahakhav Preserve** 

Palo Verde Ecological Reserve

Cibola Valley Conservation Area

Cibola National Wildlife Refuge Unit #1

Imperial Ponds Conservation Area

#### **Acoustic Monitoring**

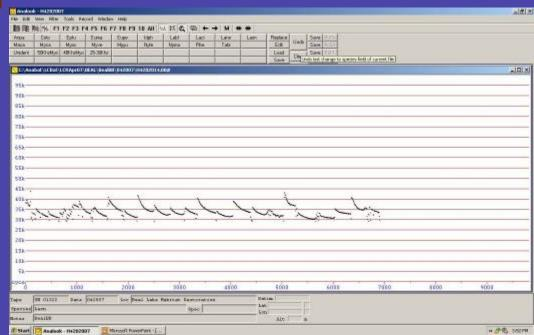


**Anabat SD1 Bat Detector** 

Because individual bats cannot be identified index of bat activity used to determine use

Echolocation calls recorded onto CFCs

9 or more units deployed simultaneously – insures variation in conditions affecting activity consistent among sampling sites



5 Habitat Types in 7 Habitat Restoration Areas

- 5 Habitat Types in 7 Habitat Restoration Areas
- CVCA/CNWR#1 and Imperial Ponds/Pratt combined to provide adequate sample

- 5 Habitat Types in 7 Habitat Restoration Areas
- CVCA/CNWR#1 and Imperial Ponds/Pratt combined to provide adequate sample
- At least 3 of the 5 habitat types are monitored per study area

- 5 Habitat Types in 7 Habitat Restoration Areas
- CVCA/CNWR#1 and Imperial Ponds/Pratt combined to provide adequate sample
- At least 3 of the 5 habitat types are monitored per study area
- 3 bat detectors are deployed in each habitat type so that at least 9 detectors are being deployed on any given night

- 5 Habitat Types in 7 Habitat Restoration Areas
- CVCA/CNWR#1 and Imperial Ponds/Pratt combined to provide adequate sample
- At least 3 of the 5 habitat types are monitored per study area
- 3 bat detectors are deployed in each habitat type so that at least 9 detectors are being deployed on any given night
- Surveys conducted for 2 days every quarter at each study area - all 4 seasons are sampled each year

#### Habitat Types:

## "Intermediate" cottonwood-willow plantings - average DBH > than 8 cm

- 'Ahakhav
- CVCA
- Cibola NWR
- Imperial
- Pratt



#### Habitat Types:

## "Sapling" cottonwood-willow plantings - average DBH < than 8 cm

- Beal
- 'Ahakhav
- PVER
- CVCA



# Habitat Types: Mesquite plantings - average canopy height ≥3 m

- Beal
- 'Ahakhay
- Cibola NWR



#### Habitat Types: Monotypic *Tamarix* spp. stands

- Beal
- PVER
- Imperial
- Pratt



### Habitat Types: Agricultural Fields

- PVER
- CVCA
- Cibola NWR
- Imperial
- Pratt



## Bat Minutes & the Index of Relative Bat Activity

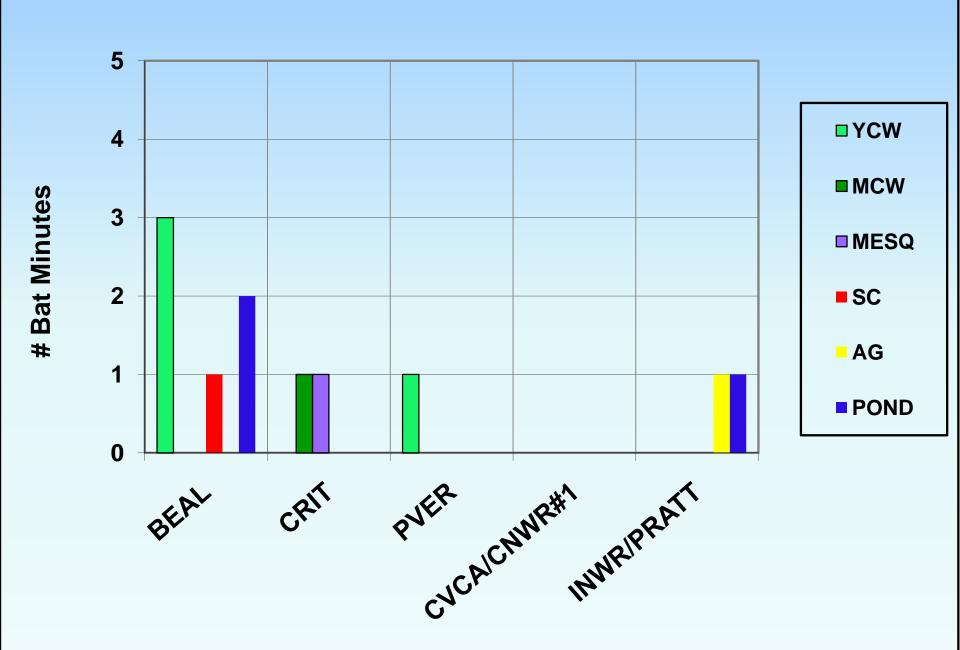
# of bat calls converted to bat minutes.

The highest rating a bat species can have is 60 in an hour indicating that the species (but not necessarily the same individual) is recorded continuously during the hour.

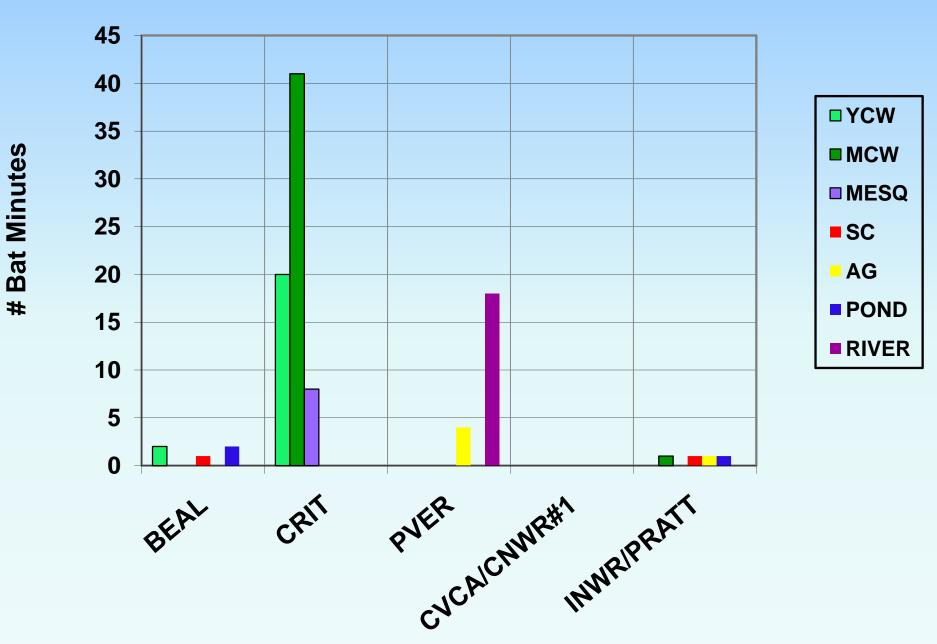
A call minute indicates that a given species is present if it is recorded within that minute.

Index of Relative Bat Activity eliminates bias of overestimating bat relative abundance if multiple files of the same individual recorded in a short time period – or underestimating bat abundance when multiple individuals are recorded within a single file.

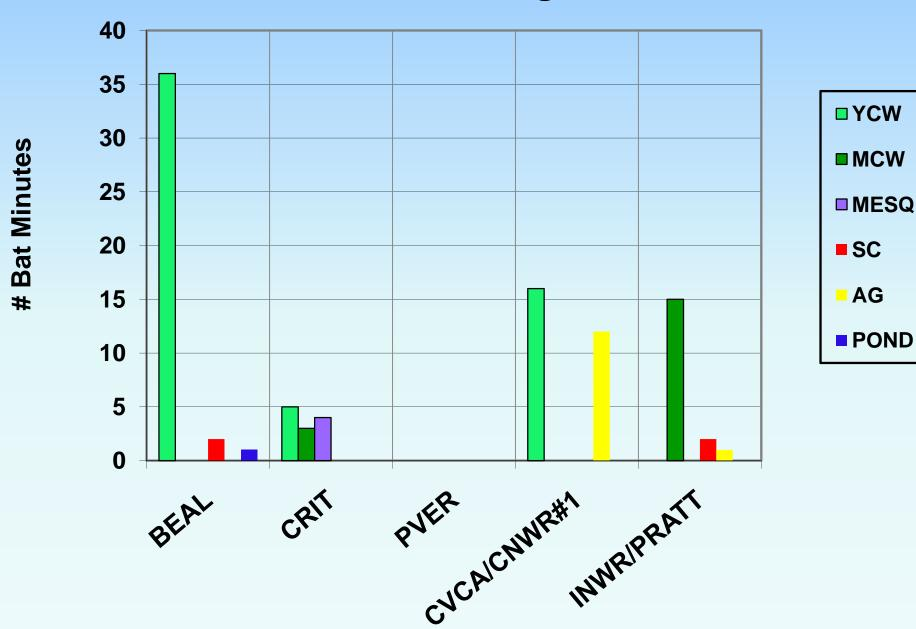
#### **Western Red Bat**



#### **Western Yellow Bat**



#### Pale Townsend's Big-Eared Bat



#### California Leaf-nosed Bat

YCW

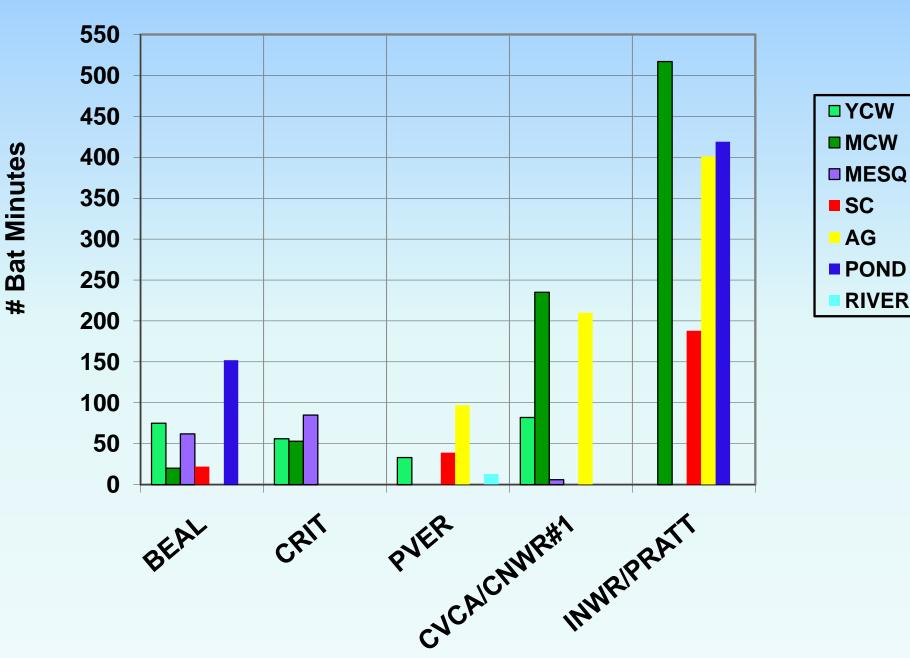
**■ MCW** 

SC

AG

POND

**RIVER** 



### **Beal Permanent Anabat Station**

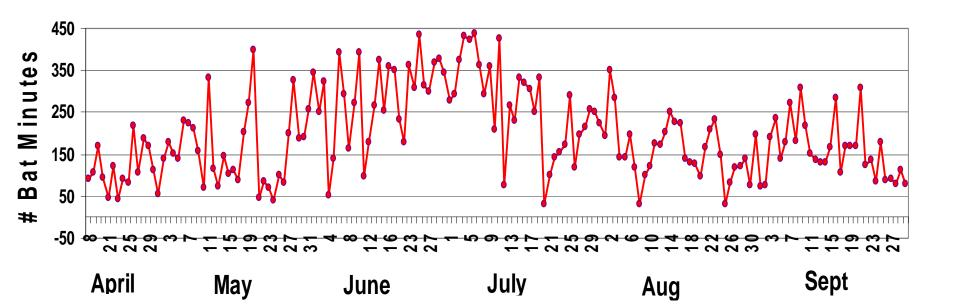


- 12-volt battery recharged by solar panel
- 1-GB flash card lasts over a month before downloading

#### Benefits of a Permanent Station

- Variation at multiple scales:
   Nightly, seasonally (migration), and annually
- Rare species higher likelihood of detection

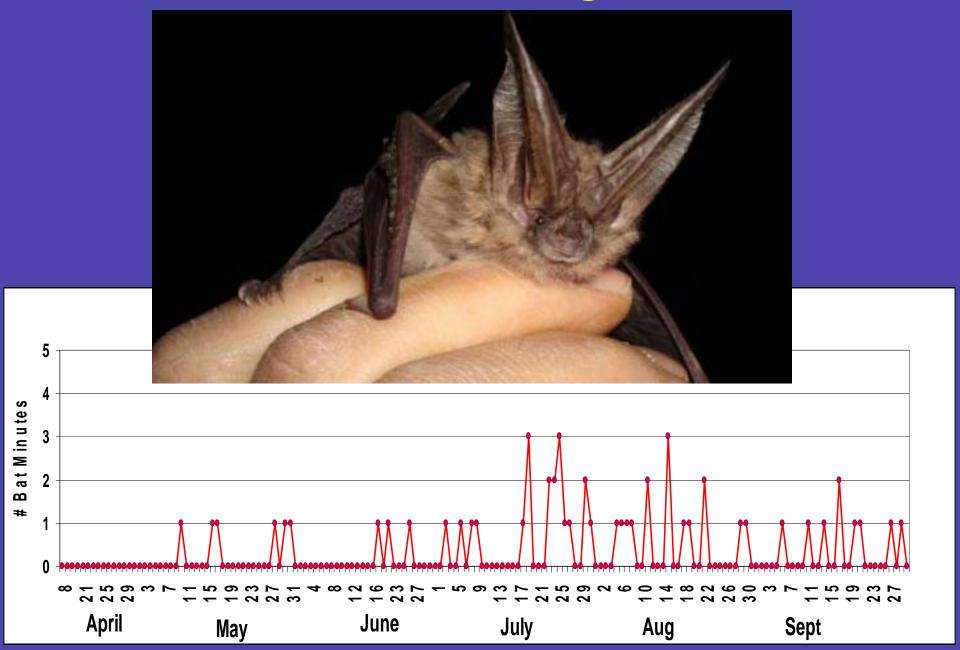
**Total # Bat Minutes - April-September, 2008** 



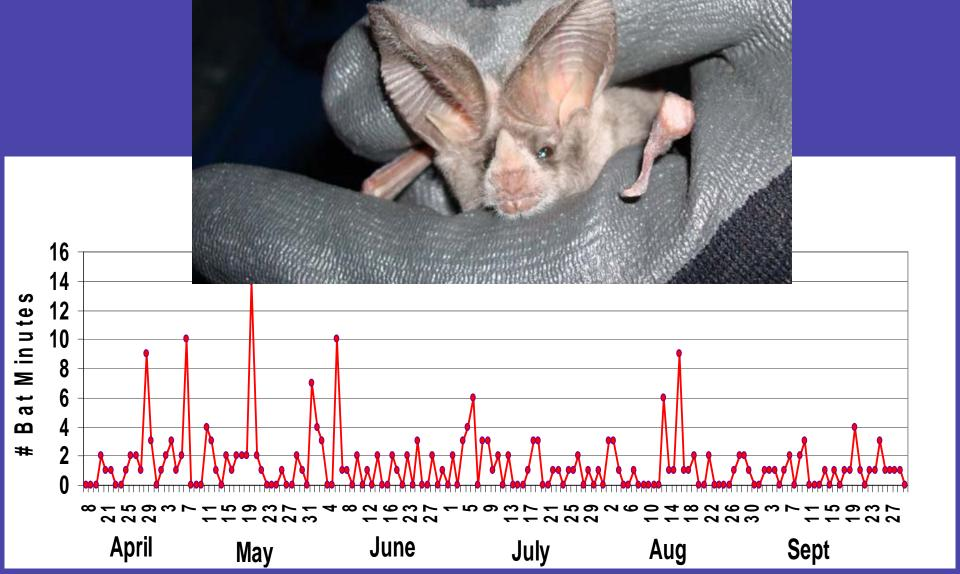
#### Western Yellow Bat




## Pale Townsend's Big-eared Bat



## California Leaf-nosed Bat





Complements Acoustic Surveys

Provides Data on Sex, Age & Reproductive Condition



Acoustic voucher calls
Observational habitat use



- 5 sites surveyed
- 22 nights
- 8 species captured
- 2 MSCP covered species

Mist-nets and harp traps placed in corridors or flyways in a habitat creation site – usually near water





#### **Data Collected**

- Sex
- Age
- Reproductive Status
- Forearm Length
- Tragus Length
- Weight



## Bat Capture Surveys

**Pratt** 

N=5

**Totals** 

K	esults from all sites for 2008				
	Beal	Bermuda Pasture	<b>'Ahakhav</b>	Unit 1	
<b>Species</b>	N=3	N=4	N= 5	N=5	1

**Pallid Bat** 

**Big Brown Bat** 

**Yuma Myotis** 

**Cave Myotis** 

Myotis spp.

**Hoary Bat** 

**Totals** 

California Leaf-nosed

**Western Yellow Bat** 

**California Myotis** 

## Bat Capture Surveys

#### Results from all sites for 2008

Bermuda

**'Ahakhay** 

**Pratt** 

N=5

**Totals** 

	Dear	Pasture	2 Kiiakiia v		
<b>Species</b>	N=3	N=4	N= 5	N=5	
Pallid Bat	2	13	35	13	
Big Brown Bat				13	
Yuma Myotis				0	
California Leaf-no				4	
Western Yellow Ba				2	
Cave Myotis		60/		0	
California Myotis				3	
Myotis spp.		The State of the S	Jan 6 Paran	0	
Hoary Bat				2	
Totals	12	19	00	37	

**Beal** 

## Bat Capture Surveys

**Pratt** 

N=5

**Totals** 

	Results from	Real Rermuda 'Ahakhay Unit 1				
	Beal	Bermuda Pasture	<b>'Ahakhav</b>	Unit 1		
<b>Species</b>	N=3	N=4	N= 5	N=5		

**Pallid Bat** 

**Big Brown Bat** 

**Yuma Myotis** 

**Cave Myotis** 

Myotis spp.

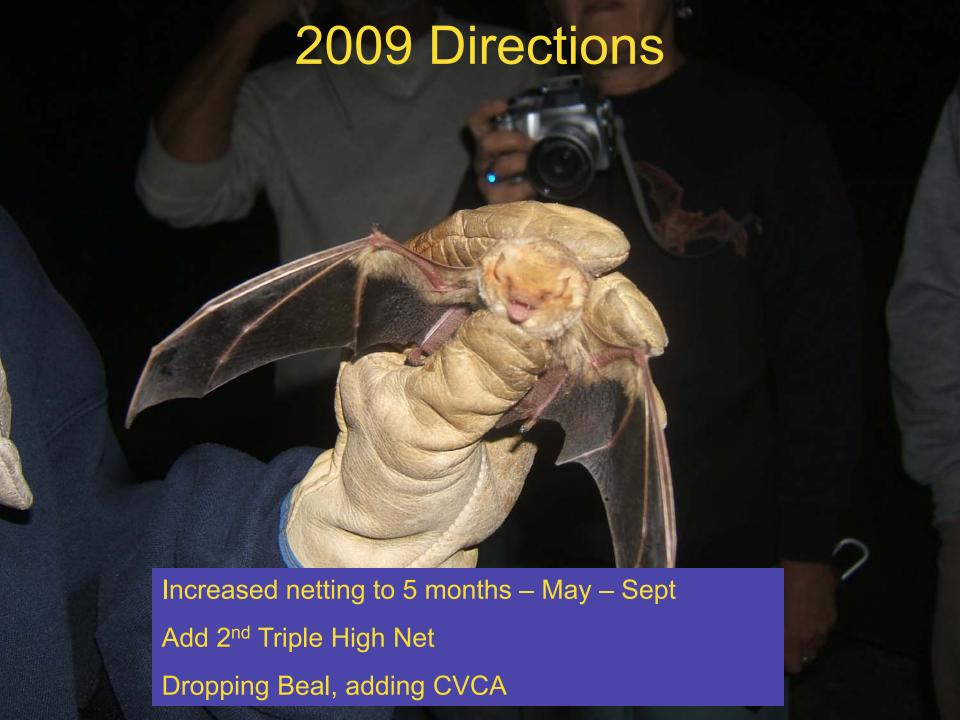
**Hoary Bat** 

**Totals** 

California Leaf-nosed

**Western Yellow Bat** 

**California Myotis** 





Detector placement to avoid insect noise

Sonobat technology may improve call I.D.

Add permanent bat station at CRIT

