Sean Wallace Illinois Institute of Technology

HPC Power Management 2016

seanjwallace.com

Power Data for HPC: What is it? How is it obtained? What use is it?

What is it?

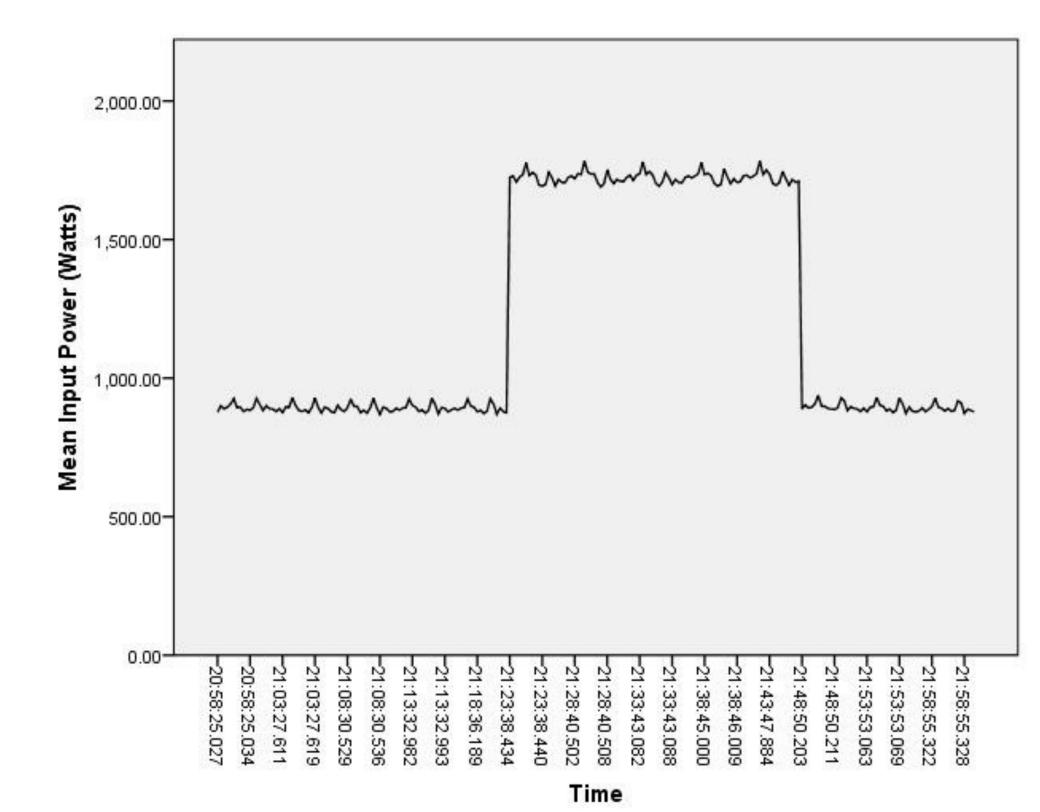
- To the pragmatist (scientist?):
 - Voltage and current at a particular time
- To the lab director:
 - That thing I would like to use less of
- To the application developer/end user:
 - What do I care !? Just make my application run faster!

Who's asking?

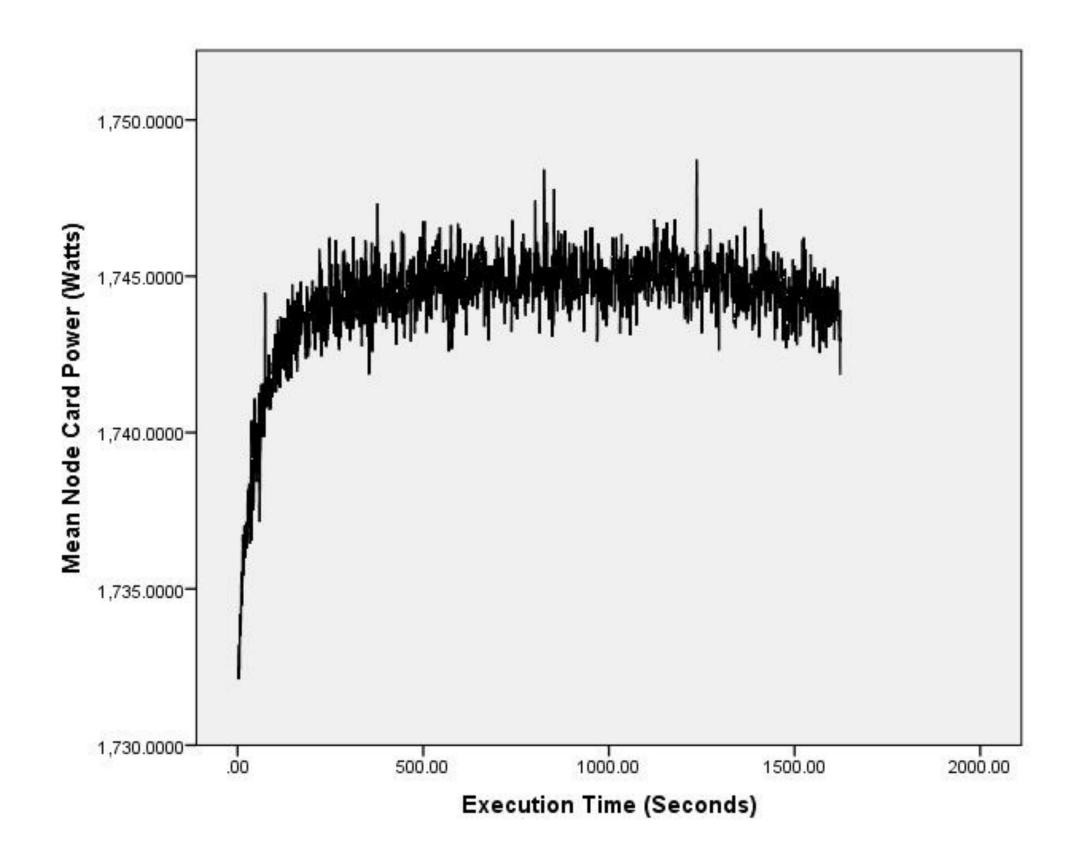
What is it?

Not the same to everyone!

One size fits all?



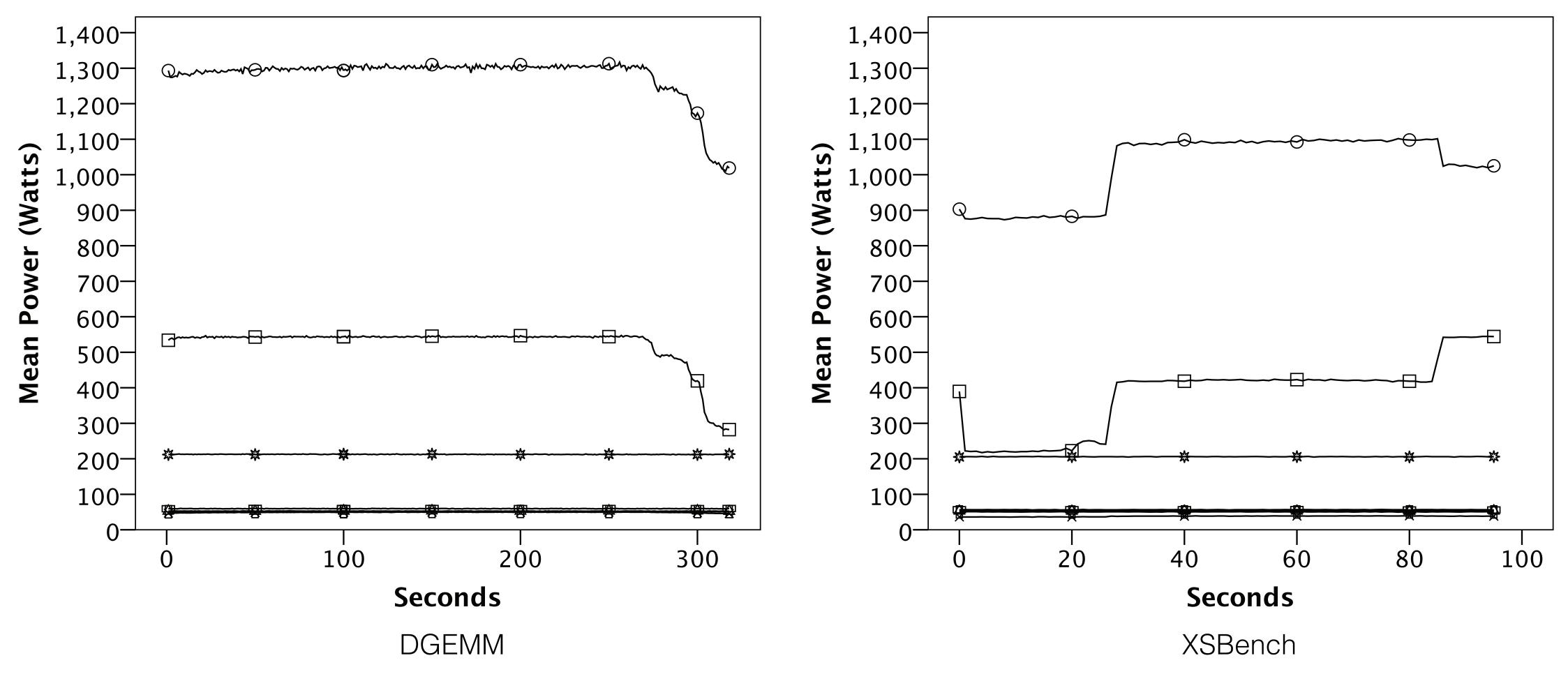
Granularity makes a big difference!



What is it?

Not the same to everyone! Not one size fits all!

Two different applications?



Application makes a big difference!

What is it?

Not the same to everyone! Not one size fits all! Not the same for all applications!

It's just data, interpretation makes it meaningful.

How is it obtained?

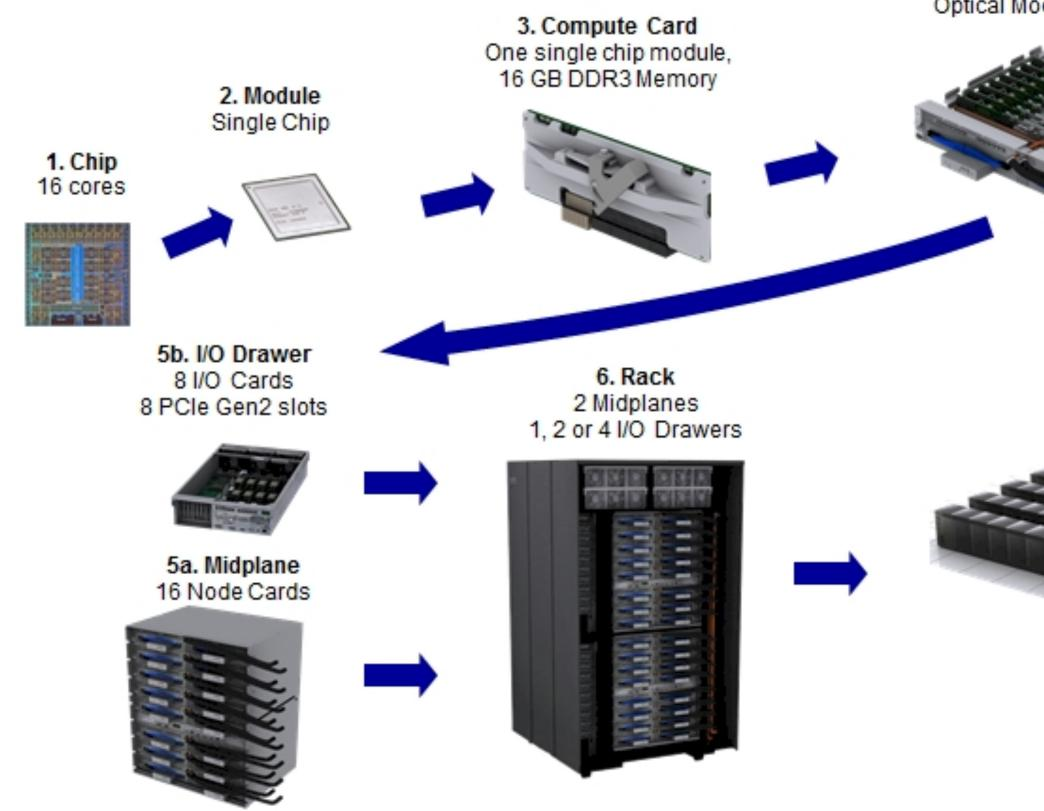
What is obtainable?

	Xeon Phi	NVML	Blue Gene/Q	RAPL
Total Power				
Consumption (Watts)	1	1	1	1
Voltage	×	1	1	1
Current	×	1	1	X
PCI Express	1	×	1	N/A
Main Memory	×	×	1	1
Temperature				
Die	1	1	×	X
DDR/GDDR	1	×	×	X
Device	×	1	×	1
Intake (Fan-In)	1	1	N/A	N/A
Exhaust (Fan-Out)	1	1	N/A	N/A
Main Memory				
Used	1	1	1	X
Free	1	1	1	X
Speed (kT/sec)	1	×	1	×
Frequency	1	×	1	×
Voltage	1	×	1	×
Clock Rate	1	1	1	×
Processor				
Voltage	1	×	1	1
Frequency	1	×	1	1
Clock Rate	1	1	1	1
Fans				
Speed (In RPM)	✓	✓	N/A	N/A
Limits				
Get/Set Power Limit	1	✓	×	1

IBM Blue Gene/Q

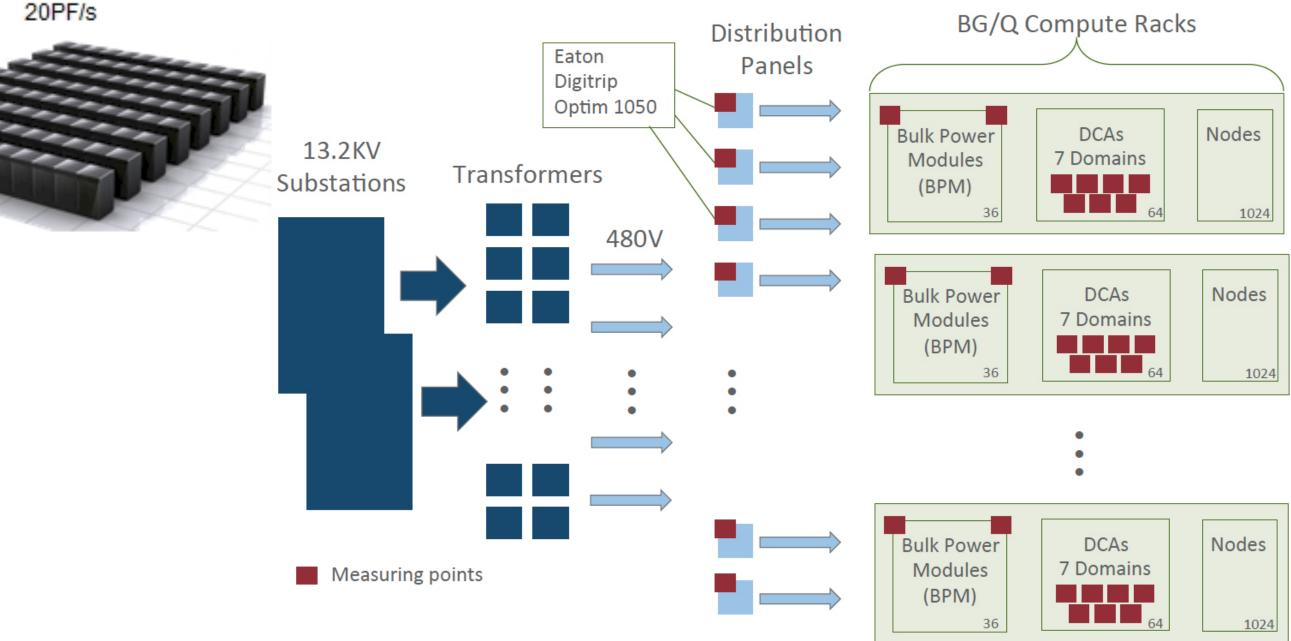
Blue Gene/Q packaging hierarchy

4. Node Card 32 Compute Cards, Optical Modules, Link Chips, Torus



Contraction of the second seco

7. System 20PF/s



BG/Q - Environmental Database

- Blue Gene systems have environmental monitoring capabilities that
- Sensors are found in service cards, node boards, compute nodes, link chips, bulk power modules (BPMs), and the coolant environment.
- speed, voltage, and current.

periodically sample and gather environmental data from various sensors.

 This information along with timestamp and location is stored in IBM DB2 relational database—commonly referred to as the environmental database.

Depending on sensor, can be temperature, coolant flow and pressure, fan

Collected at relatively long polling intervals (about 4 minutes on average).

- In addition to environmental database, IBM also provides interfaces in form of environmental monitoring API called EMON.
- Allows access to power consumption data from code running on compute nodes at much faster rate than environmental database.
- Data from EMON is total power from the oldest generation of power data.
- each of 7 "domains".

BG/Q - EMON

• Collection is done at the node card (32 compute nodes) level for

- As of the Sandy Bridge architecture, Intel has provided the "Running Average Power" Limit" (RAPL) interface.
- Originally designed to provide a way to keep processors inside of a given power limit over a sliding window of time, but can also be used to calculate power consumption over time.
- Circuitry of chip is capable of providing estimated energy consumption based on hardware counters.
- Intel model-specific registers (MSRs) are implemented within x86 instruction sets to allow for access and modification of parameters.

Domain	
Package (PKG)	Whole CPU package.
Power Plane 0 (PP0)	Processor cores.
Power Plane 1 (PP1)	The power plane of a specific platforms).
DRAM	Sum of socket's DIMM powe

Intel RAPL

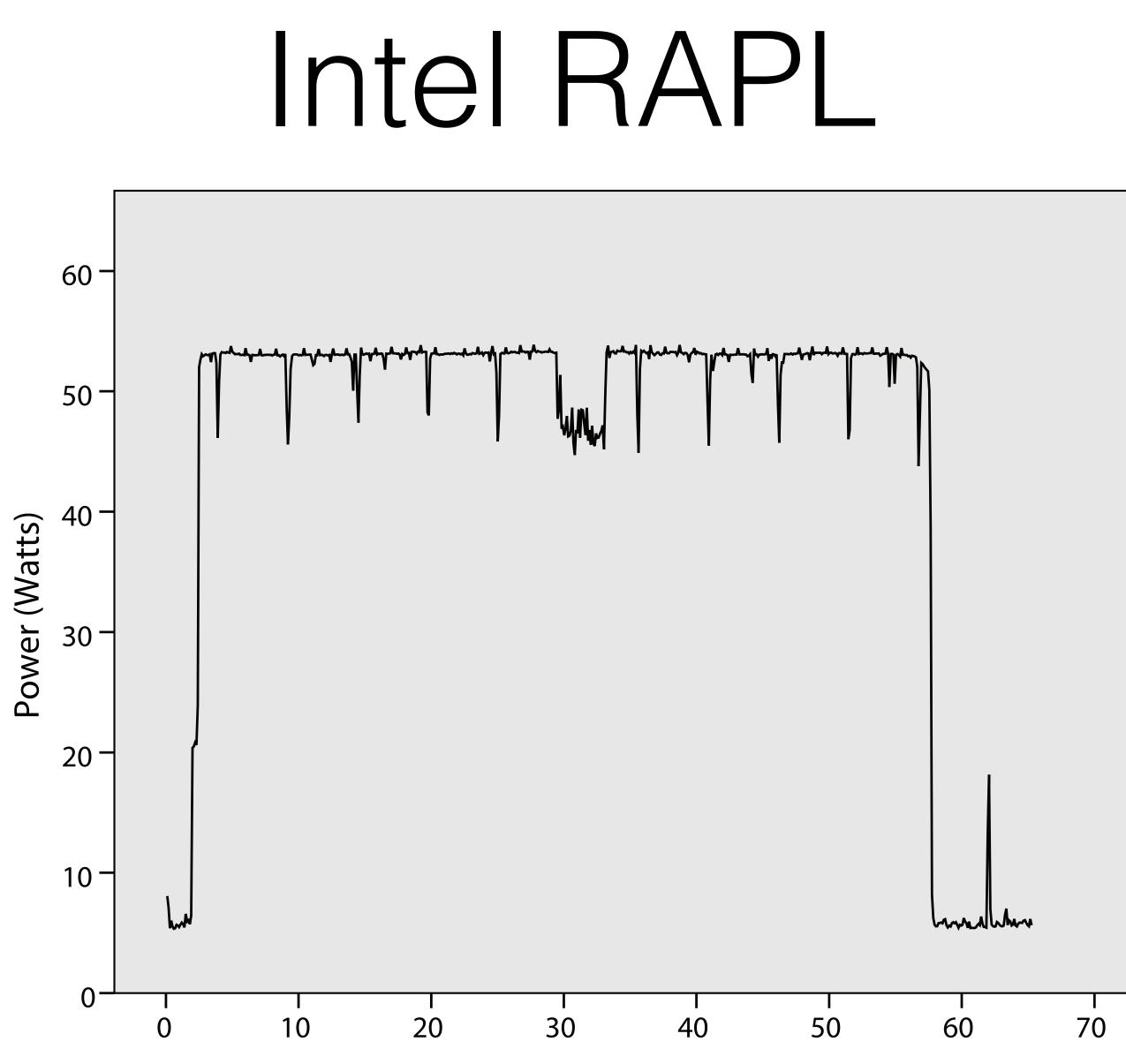
Description

fic device in the encore (such as an integrated GPU-not useful in server

ver(s).

- Access to MSRs requires elevated access to the hardware, typically something only the kernel can do.
- As a result, a kernel driver is necessary to access these registers in this way.
 - As of Linux 3.14 these kernel drivers have been included and are accessible via the perf_event (perf) interface.
- Short of having a supported kernel, only way to access is to use Linux MSR driver which exports MSR access to userspace.
- Once built and loaded, it creases a character device for each logical processor under /dev/cpu/*/msr.
- Number of limitations:
 - Collected metrics are for whole socket. Therefore, not possible to collected data for individual cores.
 - \bullet • DRAM memory measurements do not distinguish between channels.

Intel RAPL

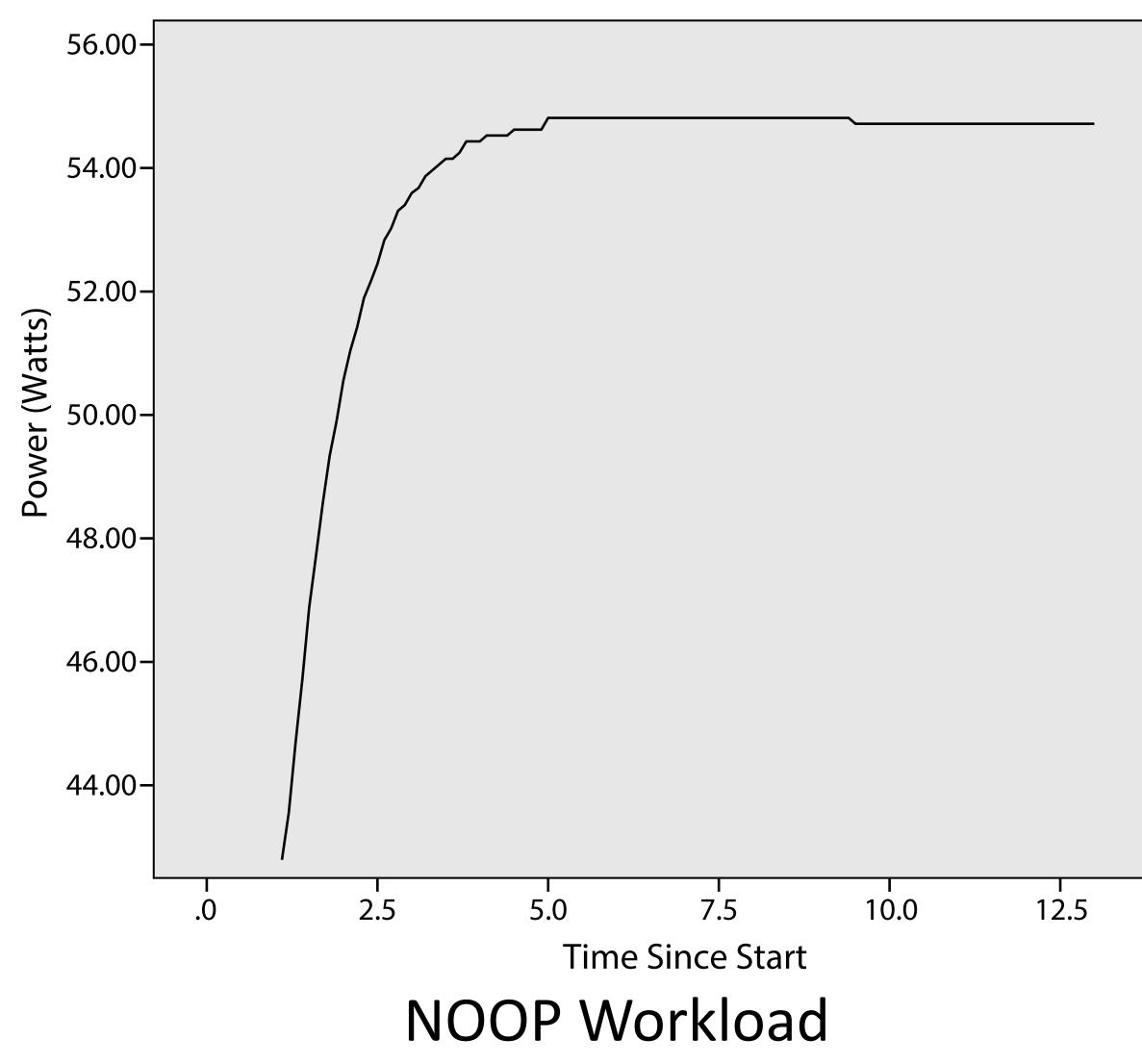


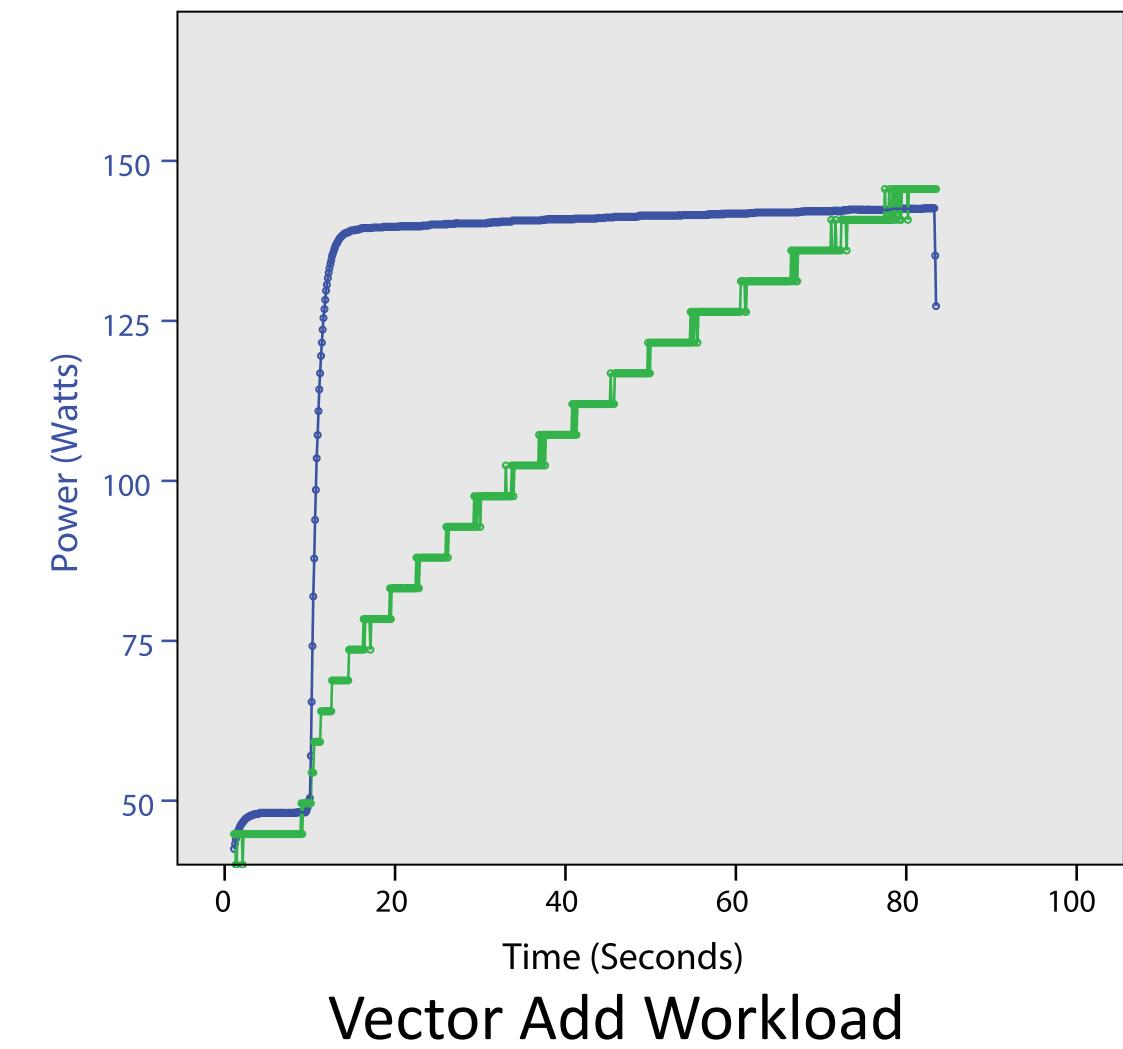
Time (Seconds)

NVIDIA Management Library

- A C-based API which allows for the monitoring and configuration of NVIDIA GPUs.
- Only supported on Kepler and newer architecture (e.g., K20, K40, K80, etc.).
- Only one call for power data collection: nvmlDeviceGetPowerUsage().
- Reported accuracy by NVIDIA is ±5W with an update time of about 60ms.
- Power consumption is for entire board including memory.

NVIDIA Management Library











Intel Xeon Phi

- Two ways to collect data on host side:
 - appropriate.
 - (BMC) using intelligent platform management bus (IPMB) protocol.
- MICRAS daemon is a tool which runs on both the host and device platforms.

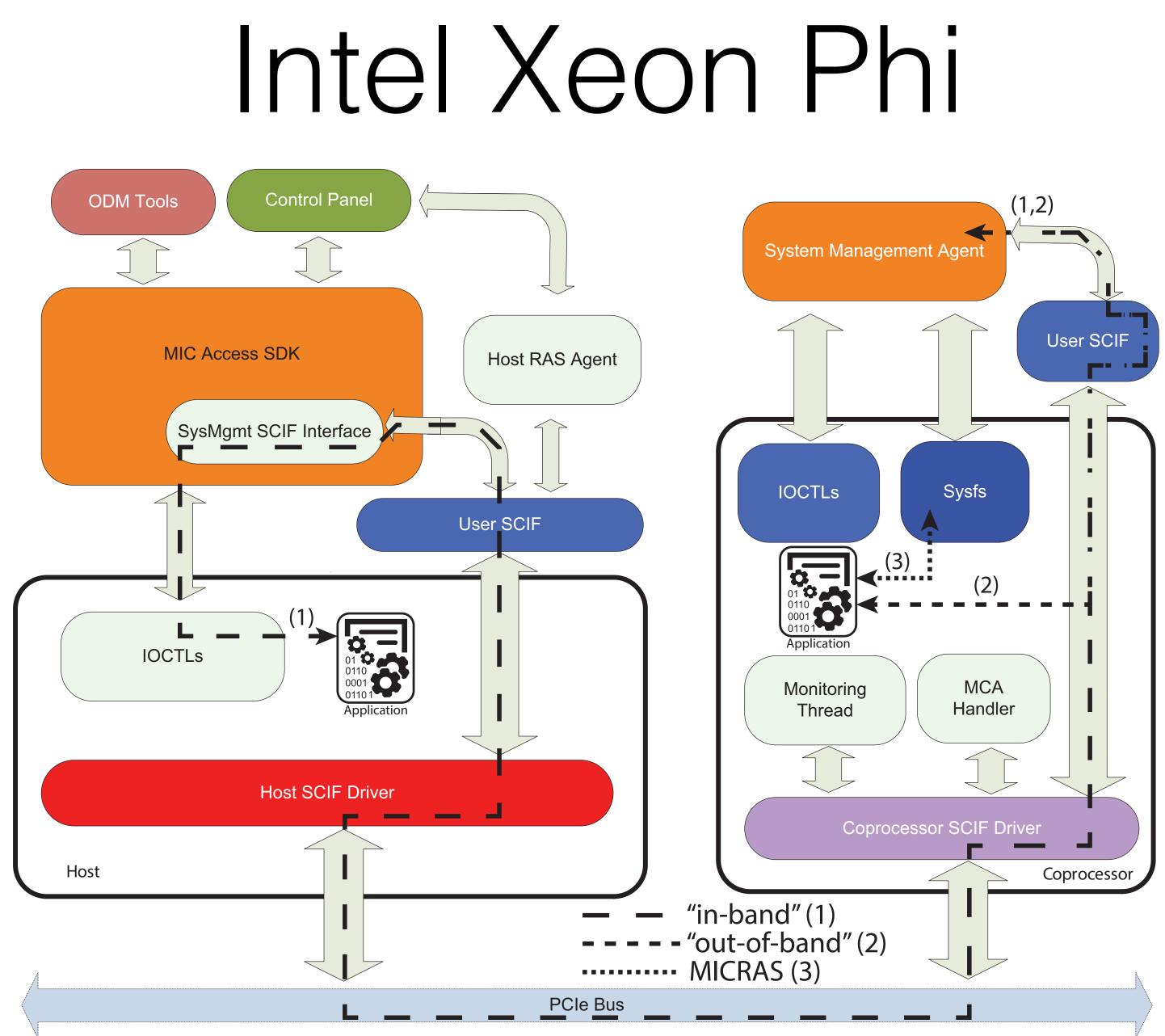
 - system.
 - To read data, just read the file and parse data.

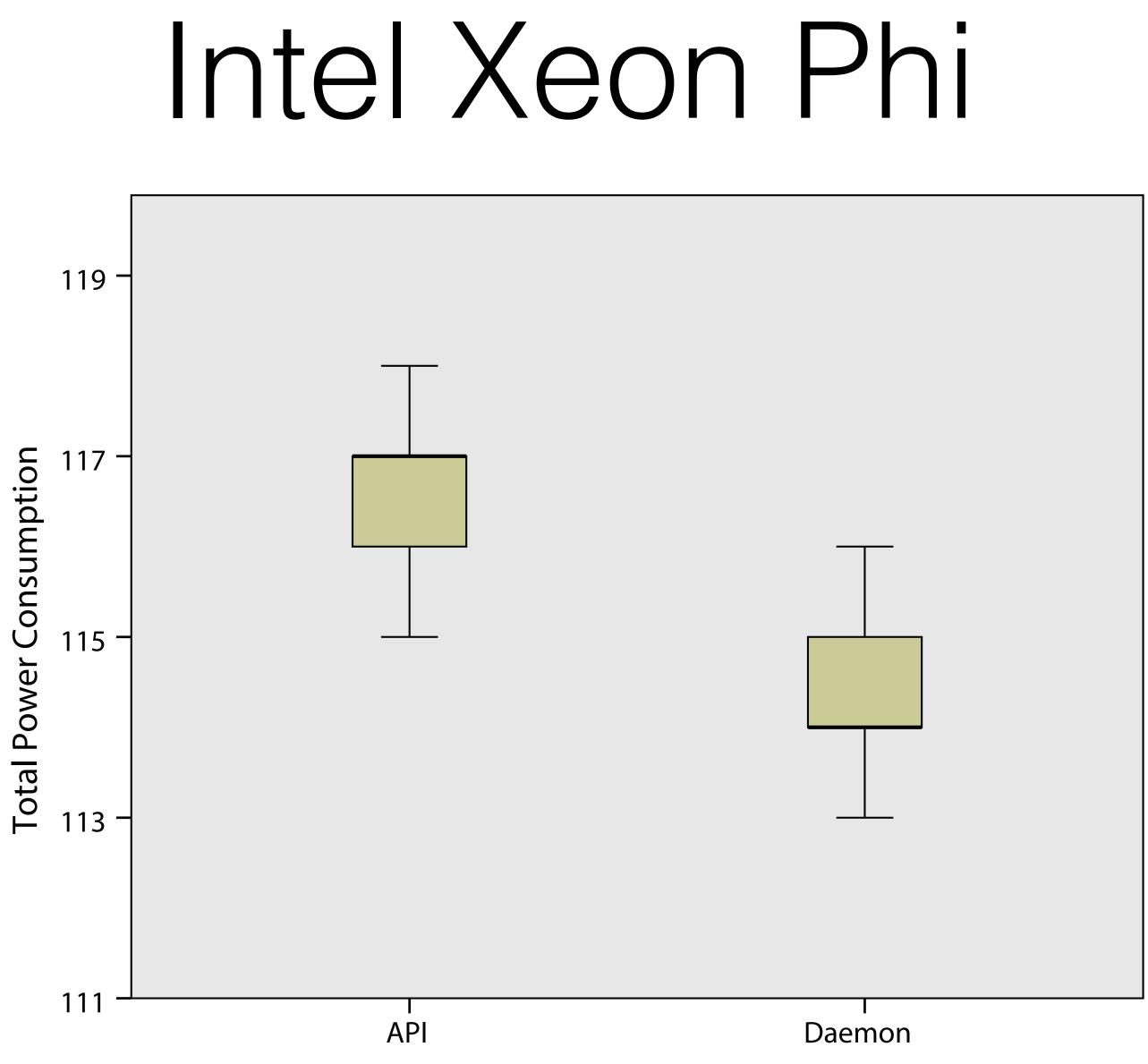
• In-band - uses symmetric communication interface (SCIF). Enables communication between host and device as well as device to device. Primary goal to provide uniform API for all communication across PCI Express buses. All drivers expose same interface on host and Xeon Phi, allows for software to execute where most

• Out-of-band - starts with same capabilities in coprocessor, but then sends information to Xeon Phi's System Management Controller (SMC). Then responds to queries from platform's Baseboard Management Controller

• On host, allows for the configuration of the device, logging of errors, and other common administrative utilities.

• On device, this daemon exposes access to environmental data through pseudo-files mounted on a virtual file





API/Daemon

There's got to be a better way!

The case for a universal API

- Each platform/system has its own method of access, data obtainable, accuracy, latency, etc.
- Developers (unless they care about power data) aren't going to gather this data.
- What if there was one tool that could capture any/all data with minimal impact to application runtime and with minimal code impact?

spend the time to implement the calls to the necessary APIs to

MonEQ

- mechanisms, we designed and developed MonEQ.
- In default mode, MonEQ pulls data from selected environmental hardware.
- Registers to receive SIGALRM signal at polling interval. When data.

Wanting to address limitations in other tools as well as in data collection

collection interface at quickest polling interval possible for the given

delivered, MonEQ calls down to the appropriate interface and records

Supports more complex features like tagging specific areas of code.

MonEQ

int status, myrank, numtasks;

```
status = MPI_Init(&argc, &argv);
```

MPI_Comm_size(MPI_COMM_WORLD, &numtasks); MPI_Comm_rank(MPI_COMM_WORLD, &myrank);


```
/* Setup Power */
status = MonEQ_Initialize();
```

/* User code */

```
/* Finalize Power */
status = MonEQ_Finalize();
```

```
MPI_Finalize();
```

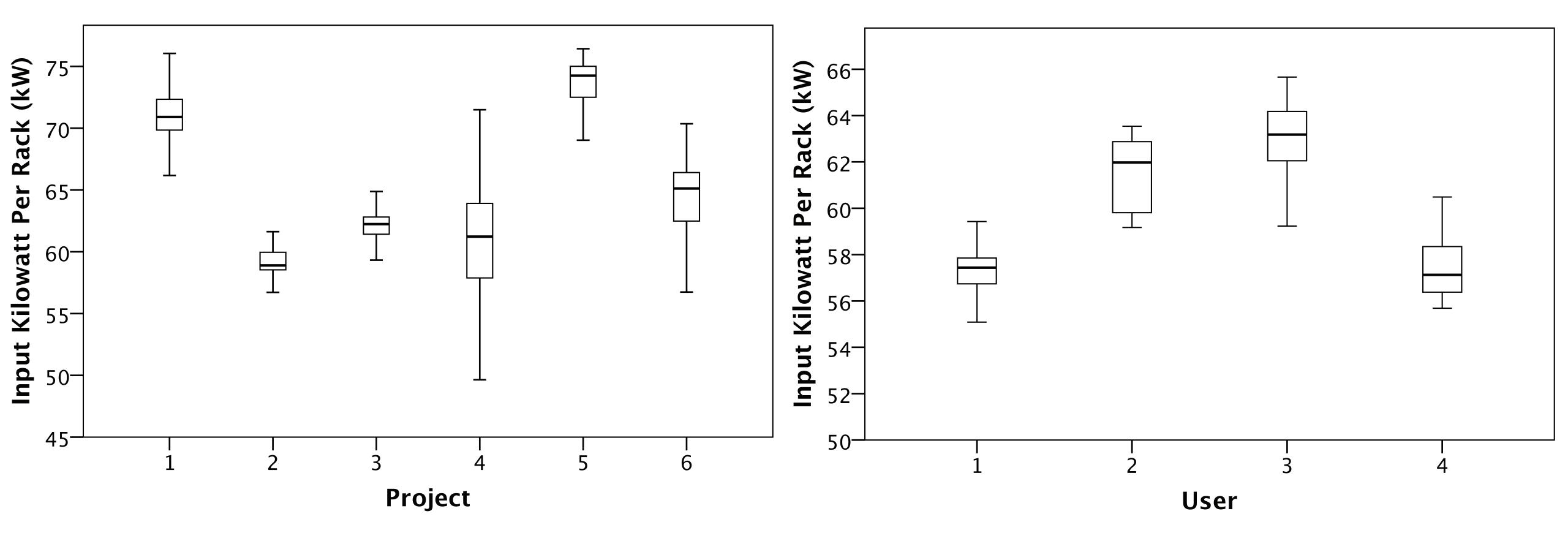
	32 Nodes	512 Nodes	1024 Noc
Application Runtime	202.78	202.73	202.74
Initialization	0.0027	0.0032	0.0033
Finalize	0.1510	0.1550	0.3347
Collection	0.3871	0.3871	0.3871
Total	0.5409	0.5455	0.7251

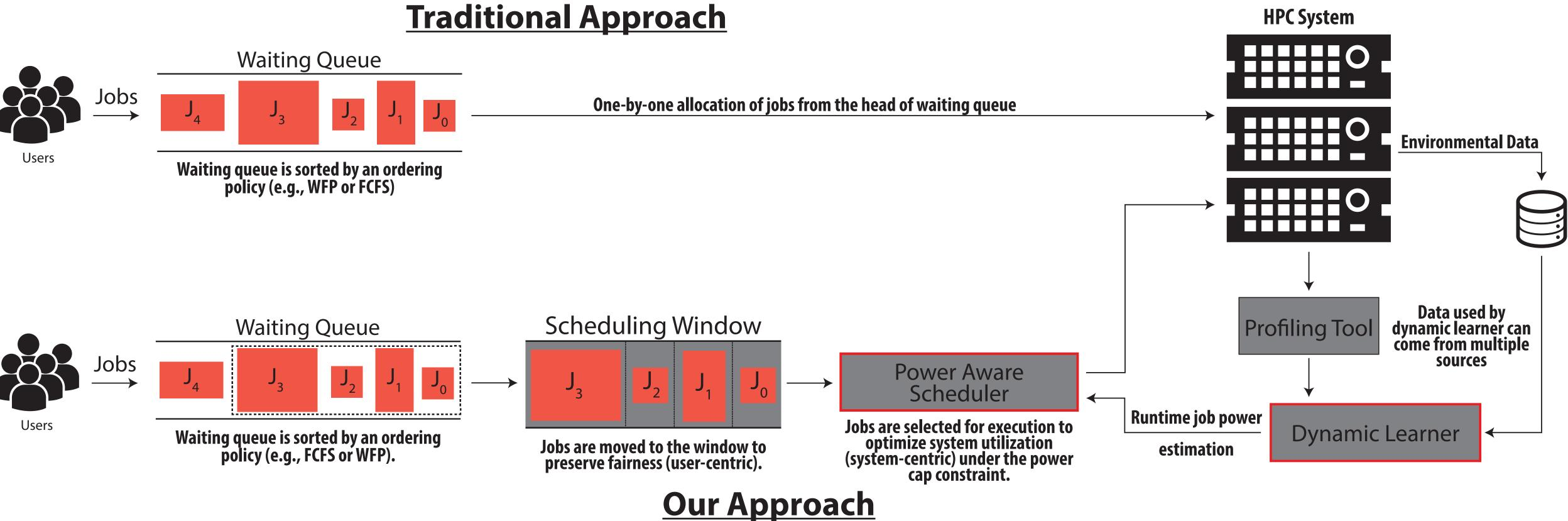


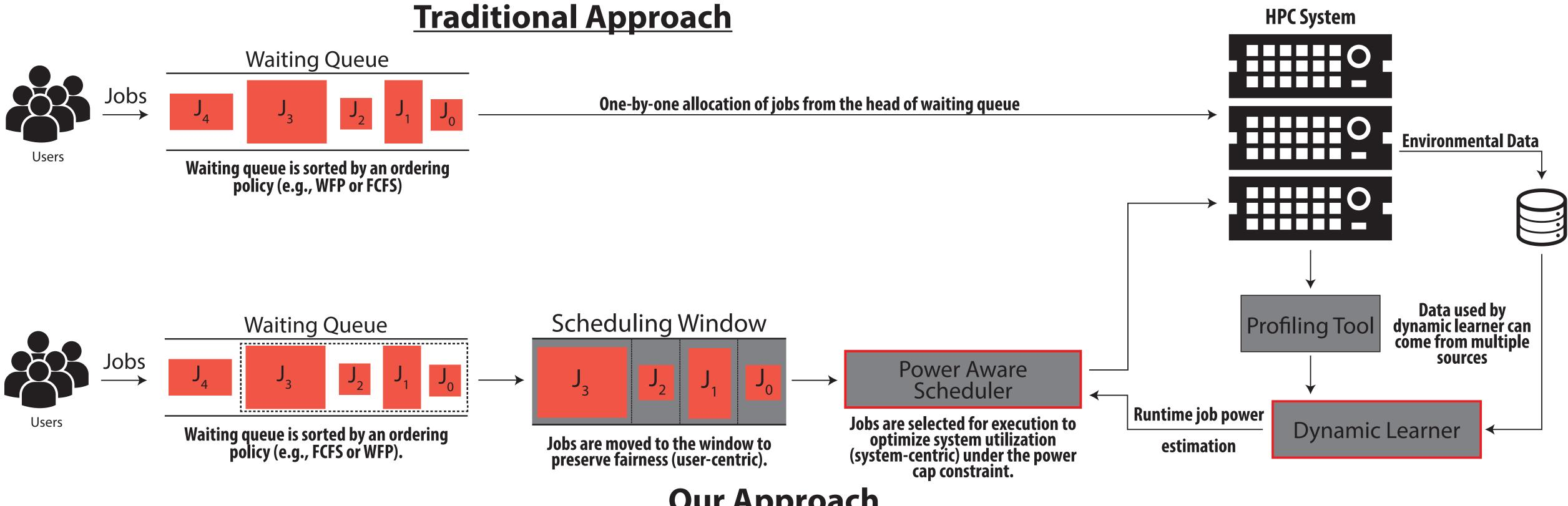


What use it it?

Workload Power Analysis









Dynamic Learner

- Takes power data from power monitoring facility (e.g., MonEQ) to estimate job power profiles.
- At each scheduling instance, learner has two tasks:
 - Estimate power profiles of the jobs in the queue.
 - Calculate the available power budget for incoming jobs by estimating power requirements of running jobs.

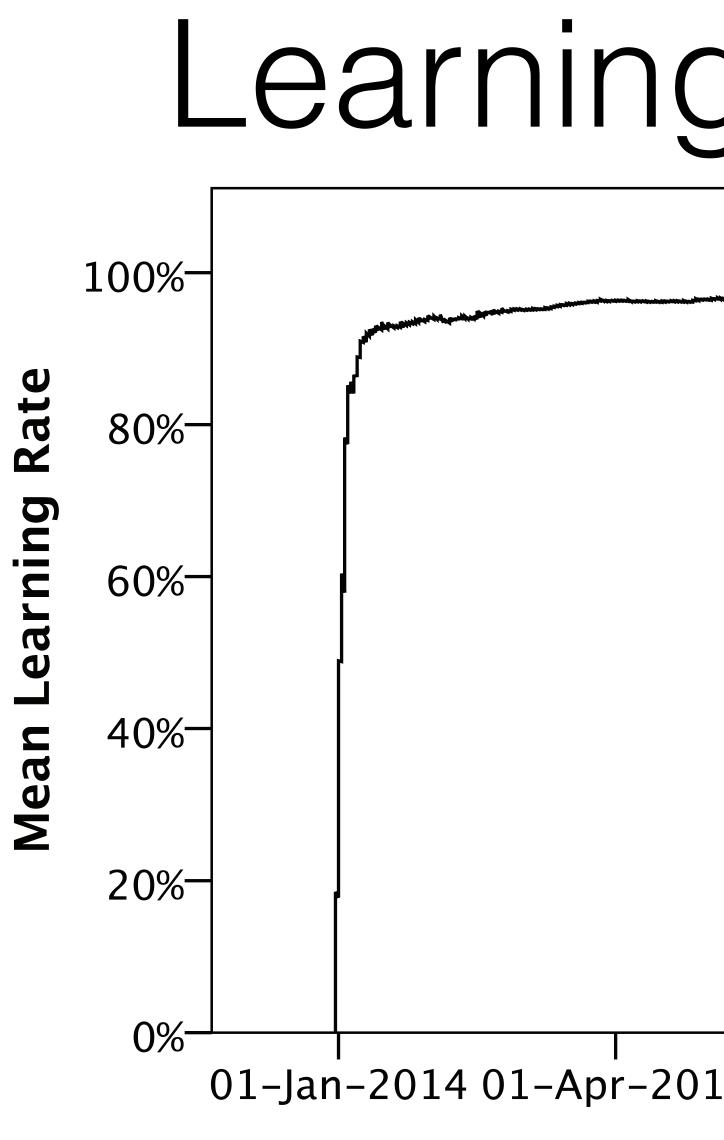
Power Aware Scheduler

- goal under power constraint.
- Uses proposed window-based optimization method.
- problem.

Selects jobs in the waiting queue for execution to meet scheduling

 In contrast to conventional approach, our design examines a window of jobs in the queue which helps maintain fairness.

0-1 knapsack problem is formulated to describe power monitoring



0% 01-Jan-2014 01-Apr-2014 01-Jul-2014 01-Oct-2014 01-Jan-2015 Date/Time 94% accuracy after just 26 days of execution.

Learning Accuracy

Conclusions

- Power is a funny thing:
 - etc.
- it can be actionable!
- subject, it will define the very limits of HPC.

• It means different things to different people, it's not always directly comparable, getting it might mean jumping through hoops, etc.,

• But, when used carefully enough, it can be more than just insightful;

• In the very near future power won't just be an interesting research

Wish List

- Better documentation!
- Continued development of first-class tools.
- Feedback from end-users...what do you want?