

September 4, 2008

Subject: I-Suite Application Patch 2008-2

Version 8.01.04 of the I-Suite Application is now available for download at http://isuite.nwcg.gov.

This patch includes all previous patches released since I-Suite Version 8.01.02. System Administrative privileges are NOT required to properly install this patch and it can be installed mid-incident.

Attached to this document are the I-Suite Patch 2008-2 Installation Instructions. For further assistance with the installation, call the I-Suite Helpdesk at (866) 224-7677.

The I-Suite Patch 2008-2 Release Notes are posted on the I-Suite Web Site.

/s/ Jon C. Skeels

JON C. SKEELS I-Suite Project Manager

Attachments

Attachment #1 – Application Release Form

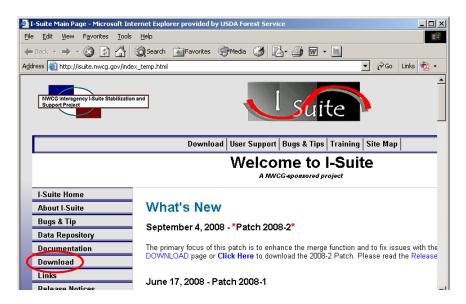
Application Name	National Interagency Incident Support (I-Suite)
Version	Patch 2008-2, Version 8.01.4
Date	September 4, 2008
Platform(s)	Server/Client: All system software/databases are hosted on computers located at incidents or agency offices. There is no impact to agency servers that support user locations. 1. Patch can be installed to a server or client installation of I-Suite 2. System Administrative privileges are NOT required to properly install this patch 3. This patch can be installed mid-incident 4. Patch is downloaded from the I-Suite web site and installed
Mandatory or Optional?	Optional
Required Date if applicable	
Mailing Lists	[X] Regions/WO Staffs only
	[] Regions and Stations
	[] WO Detached Units
File Designation	5100/6600
Size of Distribution File	9.5 mb
Installed Size	25 mb
Check sum of Distribution File	N/A
Location of Application Homepage (URL)	http://isuite.nwcg.gov
Location of Release Notice (URL)	http://isuite.nwcg.gov
Tested by (unit):	Unit, Integration, and Quality Assurance Level – Conducted as a component of development by developer SabiOso User Acceptance Testing: Conducted by government subject matter experts using pre-established business requirements, test scripts, and scenarios

website: http://isuite.nwcg.gov email: helpdesk@dms.nwcg.gov

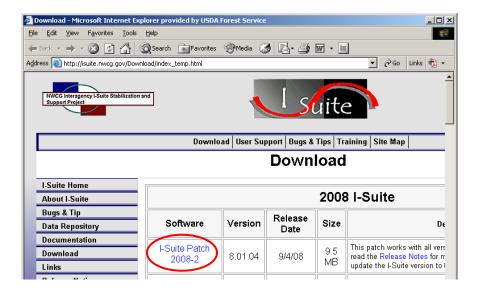
Attachment #2 – Download and Installation Instructions

The following steps are provided to assure I-Suite Patch 2008-2 installs and operates correctly.

- 1. Download and install I-Suite Patch 2008-2 using the following instructions:
 - a. Log on to your Internet Service Provider or agency network
 - b. Open a Browser
 - c. In the Address bar, type http://isuite.nwcg.gov, and then press ENTER
 - d. Click the **DOWNLOAD** link on the left side of the page

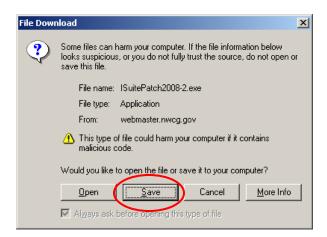


e. On the I-Suite Download screen, click the **I-Suite Patch 2008-2** link located in the Software column.

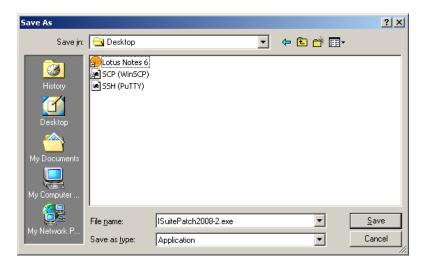


website: http://isuite.nwcg.gov
email: helpdesk@dms.nwcg.gov

f. Click **Save** on the File Download dialog box.



g. Navigate to the location where the file will be stored (*Note: the "Desktop" will be used as the location for these instructions*). Press the **Save** Button.



h. When finished, the **I-Suite Patch 2008-2.exe** is displayed on the computer desktop.

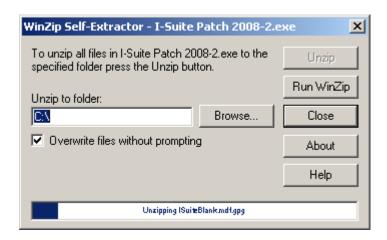


website: http://isuite.nwcg.gov email: helpdesk@dms.nwcg.gov

- 2. To install I-Suite Patch 2008-2:
 - a. Close all open applications
 - b. Locate the **I-Suite Patch 2008-2.exe** icon on your desktop
 - c. **Double-Click** the icon to launch the file
 - d. The installer will display the following message:



e. Click Yes.



f. The Patch will install all necessary files and WinZip will automatically close when the install is complete.

website: http://isuite.nwcg.gov email: helpdesk@dms.nwcg.gov