Going On-Line
IsCol...



Not Always!

Listen to the real deal for teens, by teens



Internet Do's and Don'ts

Advantages to going on-line



Going on-line has many advantages, and here are just a few:



You can learn about the world around you.



Play games



Communicate with family and friends.



🖀 You can shop at home.



Get help with your homework.

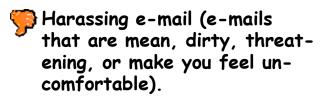


Listen to music and watch videos



Suggestions about going on-line

With the good can come the bad. Here are some bad things that can exist or occur on-line:



Never respond to these types of e-mails and save these messages to show your parents, teacher, or a responsible adult.

👸 People might e-mail you nasty pictures of adults or kids.

You shouldn't have nasty pictures of adults and it is against the law to have or send nasty pictures of kids.

Websites might display nasty pictures of adults or kids.

If you reach one of these sites -- LEAVE the website IMMEDIATELY!!!

More tips about going on-line

🜎 People might lie to you to get you to believe they are someone who they are really not.

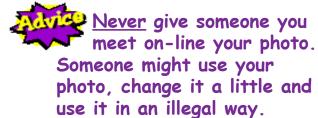
A person who appears to be a kid might really be an adult. That person might try to get you to meet them in person. Never meet an online friend in person unless your parent or a responsible adult goes with you.

Someone may ask you to give them personal information about you like your real name, address, telephone number, or name of your school.

Never give out this information without a parent or teacher's permission.

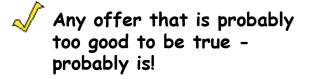
More tips about going on-line

Someone may ask you to email him or her your photo.





Never do anything on-line that is against the law or will hurt someone.



Beware of the get rich guick schemes or offers to give you free stuff - they are usually trying to trick you.

Use your common sense when going on-line.



See if you can guess the words from the clues on the right, and then find them in the puzzle below. (Hint: all of the words can be found in this brochure!)

Answers: (Don't cheat!) 1) Be Careful; 2) Games; 3)
Internet; 4) Leave; 5) Lie; 6) Parents; 7) Be Smart; 8)
Peers; 9) Report It; 10) Personal; 11) Common Sense; 12)
Photo; 13) Teacher; 14) Illegal; 15) Rules

Clues

1.	$(\underline{B} \ \underline{C} \ \underline{C}$) One of the
	tour rules of going on-line.
2.	$(\underline{G} _ _ _ \underline{S})$ Something you can
	play on-line.
3.	$(\underline{I}_{}\underline{T})$ The
	Information Superhighway.
4.	(LE) What you should do
•	if you reach a website that makes
	you uncomfortable.
5.	$(\underline{L} \underline{}\underline{}\underline{})$ What some people might
J .	do on-line.
4	(D S) Who was should
6.	(P <u>S</u>) Who you should
	talk to when you see bad things
_	on-line.
7 .	$(\underline{B} _ \underline{S} _ _ \underline{T})$ Another one of
_	the four rules of going on-line.
8.	(PS) People in your age
	group, or your friends.
9.	(R I_) What you
	should do if something bad happens
	on-line.
10.	$(P_{} $ L $)$ A type of
	information you should never give
	out on-line.
11.	Use your (<u>C</u> <u>N</u>
	\underline{S} \underline{E}) when you are on-line.
12.	(PO) Never send this to
	someone you meet on-line.
13.	(T R) Who to talk to
	$(\underline{T} - \underline{L} - \underline{R})$ Who to talk to about bad things on-line while you
	are at school.
14	Dirty Pictures of kids are
	•
15	$(\underline{I} _ _ _ _ \underline{L}).$ $(\underline{R} _ _ _ \underline{S})$ Guidelines to
10.	follow when you are on-line.
	Tollow when you are on-line.

Listen to advice from other young people like you who have learned from experience that bad things can happen on-line, if you are not care-

Watch out for Make stalkers online! sure you spell your websites correctly. age 12 Cameron age 13 Sasha, age 11 Don't let other people use your password! Erika, age 12

This brochure is not meant to scare you--it's about keeping it real about the dangers on-line.



Young people usually know more about the world wide web than their parents. Here's your chance to teach your parents about going on-line. Help them learn a thing or two.

This is not a lecture!



It may seem like adults or your parents are <u>always</u> telling you what to do or what not to do. This time some of your peers are telling you that going on-line is not always cool because if you are not careful, bad things can happen on-line.

Internet Do's and Don'ts

Advantages to going on-line



Going on-line has many advantages. and here are just a few:



You can learn about the world around you.



Play games



Communicate with family and friends.



A You can shop at home.



Get help with your homework.

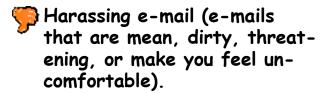


Listen to music and watch videos.



Suggestions about going on-line

With the good can come the bad. Here are some bad things that can exist or occur on-line:



Never respond to these types of e-mails and save these messages to show your parents, teacher, or a responsible adult.

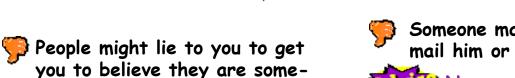
People might e-mail you nasty pictures of adults or kids.

You shouldn't have nasty pictures of adults and it is against the law to have or send nasty pictures of kids.

Websites might display nasty pictures of adults or kids.

If you reach one of these sites--LEAVE the website IMMEDIATELY!!!

More tips about going on-line



A person who appears to to a kid might really be an adult. That person might try to get you to meet them in person. Never meet an online friend in person unless your parent or a responsible adult goes with you.

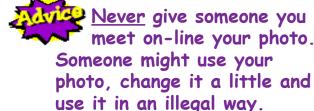
one who they are really not.

Someone may ask you to give them personal information about you like your real name, address, telephone number, or name of your school.

Never give out this information without a parent or teacher's permission.

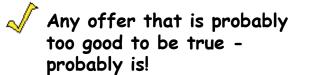
More tips about

Someone may ask you to email him or her your photo.





Never do anything on-line that is against the law or will hurt someone.



Beware of the get rich guick schemes or offers to give you free stuff - they are usually trying to trick you.

