# 1996



# CRIME IN KENTUCKY

# CRIME IN KENTUCKY

# COMMONWEALTH OF KENTUCKY 1996 CRIME REPORT

PAUL E. PATTON, GOVERNOR

GARY W. ROSE, COMMISSIONER, KENTUCKY STATE POLICE

> Printed with State funds 1997



# OFFICE OF THE GOVERNOR

PAUL E. PATTON GOVERNOR

700 CAPITOL AVENUE SUITE 100 FRANKFORT, KY 40601 (502) 564-2611 FAX: (502) 564-2517

#### My Fellow Kentuckians:

Crime affects the lives of all Kentuckians. This 1996 Crime in Kentucky report presents a statewide overview of serious crimes that have occurred in our Commonwealth.

As citizens, we strive to make our state a safer place to live. I am hopeful that the information contained in this report will aid in your awareness of the reality of crime and the necessity for developing effective strategies to combat criminal acts.



It is very important for all citizens of Kentucky to become involved in crime prevention. As your Governor, I urge you to continue to support our law enforcement officials in their fight against crime.

1 1/1

Sincere

Paul E. Patton



# COMMONWEALTH OF KENTUCKY KENTUCKY STATE POLICE 919 VERSAILLES ROAD FRANKFORT 40601

PAUL E. PATTON GOVERNOR GARY W. ROSE COMMISSIONER

The Honorable Paul E. Patton Governor of Kentucky The Capitol Frankfort, Kentucky 40601

Dear Governor Patton:

In accordance with Chapter 17 of the Kentucky Revised Statutes, I am pleased to submit this 27th annual **Crime in Kentucky** report.

These statistics could not have been accurately compiled without the continued cooperation of all law enforcement agencies in the Commonwealth.

I want to pledge the continued support of the Kentucky State Police in carrying out our responsibility in improving the quality, accuracy and timeliness of Kentucky's Uniform Crime Reporting System.

Respectfully submitted,

Gary (W. Rose,

Commissioner, Kentucky State Police

#### **DEDICATION**



This book is dedicated to all of the law enforcement officers and support personnel who uphold the laws and serve the citizens of the Commonwealth of Kentucky. Their continued support and cooperation make possible the publication of the 1996 Crime in Kentucky.

We are extremely proud to report that in 1996, no Kentucky law enforcement officer was required to pay the supreme sacrifice of his/her life, in the line of duty, for the citizens of this great Commonwealth.

# SPECIAL RECOGNITION AND ACKNOWLEDGMENTS

Numerous law enforcement officers were injured in the line of duty during 1996; regrettably, some of those injuries were life-threatening.

We are extremely indebted and eternally grateful to all law enforcement officers for their willingness to place themselves in harm's way in an effort to serve and protect the citizens of the Commonwealth of Kentucky.

It is impossible to list all of the law enforcement officers who were injured in 1996. Our staff has therefore provided the following reports which we feel epitomize the commitment of all law enforcement officers in the Commonwealth, as well as throughout the United States.

# LEXINGTON FAYETTE URBAN COUNTY GOVERNMENT Officer Tim Russell

On Sunday, June 30, 1996, at approximately 11:00 p.m., Lexington Police Officer Tim Russell was dispatched to 3888 Leestown Road in response to a terroristic threatening complaint. Officer Russell arrived at the location and attempted to contact the complainant. He was immediately approached by the subject of the complaint who produced two handguns, pointing them in the direction of Officer Russell.

A brief verbal exchange ensued - which included threats on Officer Russell's life. When the subject lowered his weapons to his side, the officer attempted to seek cover. The subject fired two shots at Officer Russell, one of which struck him in the neck/shoulder area. When additional officers arrived, they placed the combative suspect into custody and administered first-aid to Officer Russell.

Officer Tim Russell sustained extensive nerve and tissue injuries to his neck including damage to the carotid artery and his vocal cords. The bullet traveled through his neck and lodged beside the clavicle, which was also fractured by the round.

Officer Russell has undergone multiple surgeries throughout the last year to repair the gunshot damage and has endured months of physical therapy. We are pleased to report that he returned to work in late July, 1997

# LEXINGTON FAYETTE URBAN COUNTY GOVERNMENT TRANSYLVANIA UNIVERSITY POLICE

# Officer Edward Lingenfelter Lieutenant Brian Hassall

On Friday, June 21, 1996, at approximately 1:30 a.m., Lexington Police Officer Edward Lingenfelter stopped a suspected drunk driver on East Vine Street. Officer Lingenfelter approached the vehicle to interview the remaining passenger, after having arrested the motorist for DUI. Without any warning or provocation, a subject uninvolved in the traffic stop approached the officer and opened fire from 2 to 3 feet away.

The first shot struck Officer Lingenfelter on the chin, destroying a large portion of his lower jaw. The officer drew his service weapon, but before he could return fire, he was struck by another round which penetrated his upper right arm, missing his body armor and coming to rest in his chest cavity. At this point the officer dropped his weapon, since this round caused major nerve and arterial damage to his gun hand.

As Officer Lingenfelter attempted to recover his weapon with his left hand, the subject attempted to fire yet another round, but his weapon apparently misfired. Officer Lingenfelter took advantage of this opportunity and sought cover across the street. The suspect fled the scene and a massive search was initiated.

At approximately 2:20 a.m., officers with the Transylvania University Police encountered a subject matching the suspect's description. Upon their approach, the suspect opened fire, wounding Lieutenant Brian Hassall in the right thigh. The suspect was disabled when the officers returned fire. He was taken into custody and charged with the shooting of Officer Lingenfelter and Lieutenant Hassall.

Fortunately, Lieutenant Hassall was not seriously injured. Officer Lingenfelter, however, suffered extensive nerve damage to his right arm as well as extensive muscle, tissue, bone, and dental injury to his mouth and jaw. After several surgical procedures and much physical therapy, he returned briefly to a limited duty assignment in November 1996. He underwent several additional surgical procedures and continued physical therapy in 1997. Officer Lingenfelter returned again to a limited duty assignment in July of the same year.

# 1996 KENTUCKY CRIME FACTS

- 130,892 serious crimes were committed in 1996.
- A serious crime was committed every 4 minutes, 2 seconds.
- Murder was committed every 38 hours, 35 minutes.
- Firearms were used in 67% of all murders.
- 66% of all murder victims were white; 71% were male.
- Rape was committed every 6 hours, 42 minutes.
- Robbery was committed every 2 hours, 3 minutes.
- 51% of violent crimes were solved.
- 725 police officers were assaulted.
- 20% of property crimes were solved.
- Property crimes outnumbered violent crimes by 8.1 to 1.
- 33,761 persons were arrested for DUI.
- 19,545 arrests were made for drug violations.
- A total of 244,325 arrests were made in 1996.

# TABLE OF CONTENTS

Message from the Governor	iii
Letter of Transmittal, Commissioner, Kentucky State Police	v
Dedication	vii
Special Recognition and Acknowledgments	viii
Kentucky Crime Facts	x
Table of contents	xi
KENTUCKY'S UNIFORM CRIME REPORTING	1
KENTUCKY UNIFORM CRIME REPORTING SYSTEM	3
STATE OFFENSE DATA	4
OFFENSE DATA	5
CLEARANCE RATES	6
MURDER	
RAPE	
ROBBERY	10
AGGRAVATED ASSAULT	11
BURGLARY	12
LARCENY	13
VALUE OF PROPERTY STOLEN/RECOVERED	14
AUTO THEFT	15
ARSON	16
KENTUCKY OFFENSES BY COUNTY AND AGENCY	17
PROGRAMS OF INTEREST	33
BRADY HANDGUN ACT	35
DOMESTIC VIOLENCE	36
DRIVING UNDER THE INFLUENCE	39
DUI CONVICTIONS BY COUNTY	41

STA	ATE ARREST DATA	45
	STATE ARREST DATA	47
	1995 TOTAL ARRESTS BY AGE-JUVENILE	49
	1996 TOTAL ARRESTS BY AGE-JUVENILE	50
	1995 TOTAL ARRESTS BY AGE-ADULT	51
	1996 TOTAL ARRESTS BY AGE-ADULT	53
	1995 TOTAL ARRESTS BY SEX	55
	1996 TOTAL ARRESTS BY SEX	56
	1995 TOTAL ARRESTS BY RACE	57
	1996 TOTAL ARRESTS BY RACE	58
	TOTAL ARRESTS BY COUNTY-ADULT AND JUVENILE	59
	1995 DRUG ARRESTS:	
	BY AREA DEVELOPMENT DISTRICT AND DRUG TYPE	99
	BY COUNTY AND DRUG TYPE	99
	1996 DRUG ARRESTS:	
	BY AREA DEVELOPMENT DISTRICT AND DRUG TYPE	103
	BY COUNTY AND DRUG TYPE	103
	1995 DUI ARRESTS BY AGE, SEX, AND RACE	107
	1996 DUI ARRESTS BY AGE, SEX, AND RACE	110
FUL	L TIME LAW ENFORCEMENT EMPLOYEES:	113
	MUNICIPAL POLICE DEPARTMENTS	113
	SHERIFF'S DEPARTMENTS	118
	COUNTY POLICE DEPARTMENTS	120
	DRUG TASK FORCES	121
	OTHER LAW ENFORCEMENT AGENCIES	121
	COLLEGES, SCHOOLS, AND UNIVERSITY DEPARTMENTS	122
	STATE AGENCIES	122
	LAW ENFORCEMENT OFFICERS ASSAULTED	123



KENTUCKY'S
UNIFORM
CRIME
REPORTING
SYSTEM

# KENTUCKY'S UNIFORM CRIME REPORTING SYSTEM

Prior to July 1, 1987, Kentucky's Uniform Crime Reporting System was based on monthly summary counts of criminal offense and arrests. This data submitted by state and local law enforcement agencies was adequate for broad analysis of general crime trends, however it did not provide necessary tools for detailed studies required to meet the needs of criminal justice professionals, the law enforcement community and Kentucky legislators.

After July 1, 1987, law enforcement agencies were required to submit "Incident" information which differed from "Summary" in that it provided full detail crime specifics. This marked the beginning of Kentucky's Incident Based Reporting System which required the submission of either the Uniform Offense Report (UOR1) or the uniform data elements as contained in the statewide database. While not complete, Kentucky continues to make progress toward full implementation of a complete Incident Based Reporting System.

#### 1996:

The compilation of the 1996 crime data has proven to be a most challenging task for Kentucky State Police due to extensive automated data collection problems. Our computer system experienced a strong power surge during a severe storm which rendered it virtually useless. Repair was not an option and replacement parts were non-existent due to the age of the unit. We are confident that offense information received from the various law enforcement agencies throughout Kentucky is of much better quality than in the past, however we cannot rule out the possibility of having incomplete data as a result of weather related automated system damage.

In an effort to lend support to our crime data retrieval dilemma, the Administrative Office of the Courts (AOC), has provided arrest data for the 1996 Crime in Kentucky publication. Because of differing methods of compilation of this data, you may notice a wide variance between the arrest data provided in the 1995 Crime in Kentucky (which was taken from counts of individuals arrested on copies of the actual citation) and the 1996 arrest data provided by AOC. More in-depth explanation of possible reasons for these variances are listed on page 47 of this publication (State Arrest Data) along with suggested measures to make comparisons with 1995 data.

Currently Kentucky reports summary statistics in Crime in Kentucky and to the Federal Bureau of Investigation. A majority of the law enforcement agencies are submitting incident or offense based information. However, some agencies are still submitting summary information due to varying factors. With the approach of the year 2000, our goal is to become NIBRS compliant in that all data elements required by the FBI for NIBRS certification are captured. It is our intention, if budgetary constraints allow, to purchase a new computer system and software which would make this possible while, at the same time, update the offense and arrest reports to likewise capture all required elements.

#### STATE OFFENSE DATA

PART I CRIMES	OFFENSES REPORTED			
CLASSIFICATION	1996	1995	% CHANGE	% DIST.
MURDER	227	271	-16.2%	.17%
RAPE	1,307	1,272	2.8%	1.00%
ROBBERY	4,271	3,937	8.5%	3.26%
AGGRAVATED ASSAULT	8,589	8,311	3.3%	6.56%
BURGLARY	29,306	28,226	3.8%	22.39%
LARCENY THEFT	76,751	75,769	1.3%	58.64%
AUTO THEFT	10,441	9,835	6.2%	7.98%
TOTAL	130,892	127,621	2.6%	100%

The total number of Part I crimes reported by law enforcement agencies in Kentucky during 1996 and 1995 is shown in the chart above. It should be noted that these overall statistics reflect only offenses reported to or known by the police.

There were 130,892 offenses reported in 1996, an increase of 2.6% over 1995. The largest percentage increase was in robbery, with an additional 334 offenses reported during 1996 - an increase of 8.5%. The next largest percentage of increase in Part I offenses was auto theft, with 6.2%.

The only percentage of decrease for 1996 was in the murder category. Although the numbers of murder offenses have increased in specific geographical areas of the State, the overall data reflects a decrease of 44 offenses, or 16.2% less than in 1995. This can also be partly attributed to improved quality control procedures implemented by the Records Section of Kentucky State Police. Murder reports were manually screened to remove acts of "attempted murder" rather than the actual offense of murder. It should also be noted that the category of aggravated assault (a Part I crime) does not include "Assault 4<sup>th</sup> Offenses" (no serious or aggravated injury). These charges were reclassified into the Part II category as "simple assaults" beginning in 1995 and will continue to be counted in this manner for accuracy and continuity in reporting.

When making comparisons between years, the following should be taken into account: 1) Part I offenses are not inclusive of all offenses reported to the police; 2) Increases or decreases in the number of crimes reported can be attributed to a variety of factors, including methods of reporting and tabulating on the part of the law enforcement agencies; 3) Differing levels of citizens' awareness and their responsibility to report crime have a direct impact on the number of reports received by police.

KENTUCKY "CRIME INDEX" - 3,373.5

The crime index, or rate, is used nationally and is derived from the following formula:

Population divided by 100,000 = X

Number of offenses divided by X = crime index.

Kentucky's crime index for 1996 is based on the current estimated population of 3.88 million.



A SERIOUS CRIME
OCCURS IN
KENTUCKY
EVERY
4 MINUTES,
2 SECONDS.

# OFFENSE DATA COLLEGES AND UNIVERSITIES

JURISDICTION	MURDER	RAPE	ROBBERY	ASSAULT	BURGLARY	LARCENY	AUTO THEFT	TOTAL
EASTERN KY UNIV	0	0	2	0	6	166	5	179
JEFF COMM COLLEGE	0	0	0	0	0	7	0	7
KY STATE UNIV	0	1	0	0	10	32	1	44
MOREHEAD UNIV	0	0	1	1	16	125	1	144
MURRAY ST UNIV	0	0	0	3	23	115	0	141
NORTHERN KY UNIV	0	0	0	0	13	105	1	119
UNIV OF KENTUCKY	0	2	9	3	98	728	20	860
UNIV OF LOUISVILLE	0	1	3	0	46	355	8	413
WESTERN KY UNIV	0	0	2	0	7	210	4	223
TOTAL	0	4	17	7	219	1,843	40	2,130

The chart above shows Part I offenses which occurred on college and university campuses with security/police departments. Below, Part I offenses are shown for those jurisdictions over 10,000 in population.

JURISDICTION OVER 10,000 POPULATION

HIDISDICTION				Sel avisor s	PURCLARY	LARCENY	AUTO THEFT	TOTAL
JURISDICTION	MURDER	RAPE	ROBBERY	ASSAULT	BURGLARY			
ASHLAND	0	10	12	73	174	773	49	1,091
BOWLING GREEN	4	39	96	479	643	2,303	219	3,783
COVINGTON	4	28	151	142	801	2,163	243	3,532
DANVILLE	0	3	8	18	121	531	19	700
ELIZABETHTOWN	0	4	27	75	147	887	47	1,187
ERLANGER	0	4	1	6	59	411	23	504
FLORENCE	0	7	33	37	131	1,235	87	1,530
FRANKFORT	5	13	35	64	222	946	82	1,367
FT THOMAS	0	2	1	2	17	109	3	134
GEORGETOWN	0	12	12	73	166	690	30	983
GLASGOW	0	3	2	4	31	43	18	101
HENDERSON	3	16	25	71	347	1,312	70	1,844
HOPKINSVILLE	3	20	75	62	449	1,376	106	2,091
JEFFERSON CO PD	13	98	471	2,279	3,238	7,160	1,122	14,381
JEFFERSONTOWN	1	3	27	9	98	678	37	853
LEXINGTON	14	122	579	1,283	2,893	9,522	915	15,328
LOUISVILLE	67	131	1,812	1,379	4,830	9,484	3,331	21,034
MADISONVILLE	1	2	22	307	174	841	72	1,419
MAYFIELD	0	5	14	17	90	216	31	373
MIDDLESBORO	1	0	1	13	89	566	18	688
MURRAY	0	4	9	39	91	317	18	478
NEWPORT	0	11	65	84	356	1,029	96	1,641
NICHOLASVILLE	0	9	10	21	106	498	49	693
OWENSBORO	1	15	51	32	532	2,160	122	2,913
PADUCAH	0	18	62	133	308	1,354	133	2,008
RADCLIFF	1	17	35	45	219	626	29	972
RICHMOND	2	11	27	43	227	1,060	109	1,479
SHIVELY	2	3	88	13	226	473	221	1,026
SOMERSET	0	8	8	23	162	552	29	782
ST MATTHEWS	0	3	36	7	101	882	83	1,112
WINCHESTER	1	3	5	40	124	632	38	843
TOTAL	123	624	3,800	6,873	17,172	50,829	7,449	86,870

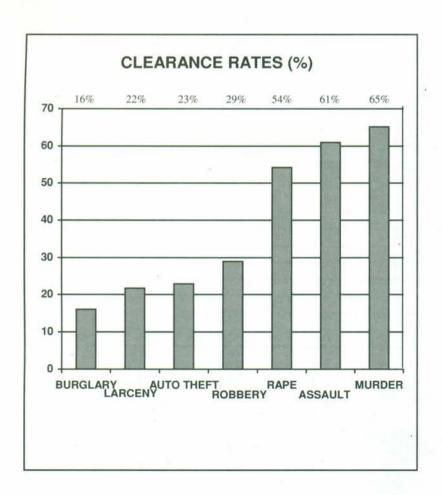
#### CLEARANCE RATES

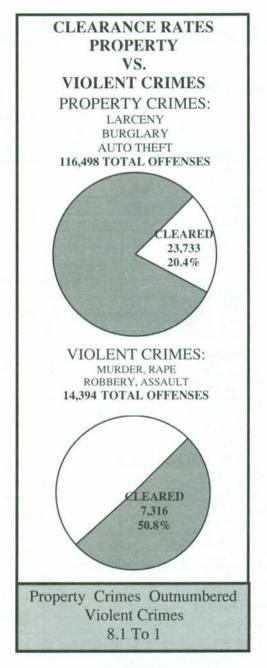
Clearance rates are the percentages of cases cleared (through arrest or exceptional means) when compared with the total number of offenses reported to or known by the police. As shown in the chart below, clearance rates for property crimes are traditionally low. With the exception of robbery, clearance rates for violent crimes are high. High clearance rates for murder, rape, and aggravated assault are attributable to the fact that the perpetrator is usually known, recognizable, or in some way associated with the victim. Low clearance rates for robbery as well as property crimes can be attributed to the difficulty of the victim in identifying the perpetrator.



The right-hand chart depicts the clearance rates of property crimes versus violent Part I crimes.

The chart below depicts clearance rates for each of the seven Part I crimes.





#### MURDER

#### DEFINITION

Murder is the unlawful killing of a human being with malice aforethought. Justifiable homicides and traffic-related deaths are not included.

NUMBER REPORTED	CLEARANCES	RATE
227	147	64.8%

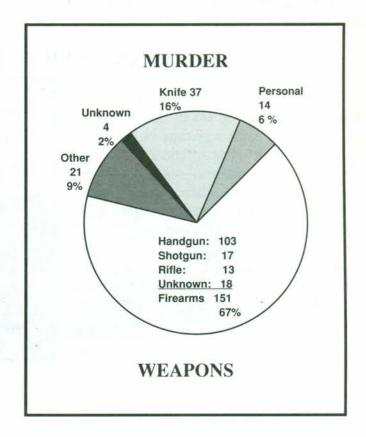
Murder is the most serious of all Part I crimes. The clearance rate is the highest of all Part I crimes, at 64.8%. Although some murders are difficult to solve, the intensity of police investigations, together with solvability factors, account for the high clearance rate for murder.

MURDER WAS COMMITTED EVERY 38 HOURS, 35 MINUTES

#### MURDER CIRCUMSTANCES/WEAPONS

ARGUMENT	68			
FELONY INVOLVED	34			
LOVER'S QUARREL	17			
GANGLAND	4			
OTHER	39			
UNKNOWN	65			
TOTAL	227			

These charts depict murder weapons and circumstances as reported by police officers. The unknown category reflects instances where the weapon/circumstances were not known at the time the report was submitted, or were not specified on the report. 67% of the victims were killed with a firearm.



#### MURDER

		SEX		RACE			The second
AGE	MALE	FEMALE	UNK.	WHITE	BLACK	OTHER	UNK.
UNDER 1	4	3	0	6	1	0	0
1-4	3	0	0	2	1	0	0
5-9	2	1	0	2	1	0	0
10-14	2	1	0	3	0	0	0
15-19	17	4	0	8	13	0	0
20-24	20	. 3	0	11	12	0	0
25-29	21	5	0	14	12	0	0
30-34	22	12	0	21	11	1	1
35-39	22	10	0	22	9	0	1
40-44	21	9	0	24	6	0	0
45-49	11	3	0	14	0	0	0
50-54	8	4	0	10	1	0	0
55-59	3	2	0	4	0	1	1
60-64	0	2	0	1	1	0	0
65-69	2	4	0	6	0	0	0
70-74	0	2	0	2	0	0	0
75 AND OVER	1	2	0	1	2	0	0
AGE UNKNOWN	1	0	0	0	-1	0	0
TOTAL	160	67	0	151	71	2	3
PERCENT	70.5%	29.5%	0%	66.5%	31.2%	.9%	1.3%

The chart above shows the sex and race of murder victims broken out by age. A murder victim was most likely to be male (70.5%) and white (66.5%).

#### **MURDER: VICTIMS VS. OFFENDERS**

The chart on the right shows the sex of murder victims vs. the sex of the offenders and the race of murder victims vs. the race of the offenders. The offender unknown category reflects murders not cleared by arrest and instances where the offender information was not reported. In cases with multiple victims, the offender information is counted for each victim. In some instances, more than one person is charged with the murder of a single victim. Only one offender is shown for each victim in these charts for purposes of continuity.

SEX				
1 1 1 1 1 1 1 1 1 1 1 1 1 1 1 1 1 1 1	VICTIM	OFFENDER		
MALE	160	199		
FEMALE	67	22		
UNKNOWN	0	6		
TOTAL	227	227		
	RACE			
WHITE	151	153		
BLACK	71	68		
OTHER	2	6		
UNKNOWN	3	0		
TOTAL	227	227		

#### DEFINITION

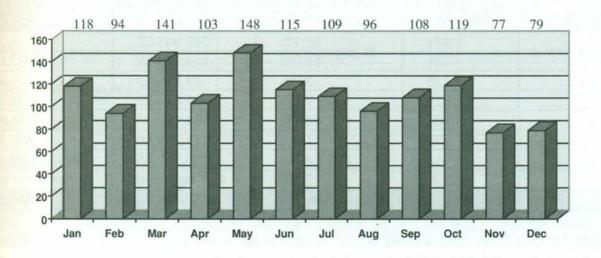
Rape is defined as the carnal knowledge of a person, forcibly or otherwise, against the person's will. Only forcible rapes are included, together with assaults for the purpose of rape and attempted forcible rapes. Excluded are rapes where the victim is under the age of consent and no force is used.

NUMBER REPORTED	CLEARANCES	RATE
1,307	709	54.2%

The 54.2% clearance rate for rape is high when compared with property crimes. One explanation for the number of rapes cleared is the fact that the victim and the offender are frequently acquainted or even related.

RAPE WAS COMMITTED EVERY 6 HOURS, 42 MINUTES

#### NUMBER OF RAPES BY MONTH



#### AGGRAVATED ASSAULT

#### DEFINITION

Assault is the unlawful attack by one person upon another for purpose of inflicting severe or aggravated bodily injury. It is not necessary that injury result from an aggravated assault when a gun, knife, or other weapon is used which could, and probably would, result in serious personal injury. Therefore, all assault attempts where serious injury would have been likely to occur are included. Excluded from the Part I crime of aggravated assault are all assaults which do not include the use of a dangerous weapon and in which there was no serious or aggravated injury (assault 4<sup>th</sup>). These simple assaults are counted as Part II crimes.

NUMBER REPORTED	CLEARANCES	RATE
8,589	5,220	60.8%

The 60.8% clearance rate is high because the victim is frequently related to or acquainted with the assailant.

# AGGRAVATED ASSAULT WAS COMMITTED EVERY 1 HOUR, 1 MINUTE

The category of aggravated assault includes the following offenses: attempts to murder, poisoning, assault with a dangerous or deadly weapon; maiming; assault with explosives; and all attempts to commit said offenses.

Weapons used in aggravated assault are shown in the chart below.

WEAPONS USED IN AGGRAVATED ASSAULT					
TYPE WEAPON	NUMBER	% OF TOTAL			
PERSONAL WEAPONS	3,491	40.7%			
OTHER WEAPONS	2,451	28.5%			
FIREARMS	1,571	18.3%			
KNIVES	1,076	12.5%			
TOTAL	8,589	100.0%			

#### BURGLARY

#### DEFINITION

Burglary is the unlawful entering or remaining in a building with the intent to commit a crime. This includes entries where force of any kind is used to gain entrance, entries where no force was used (an unlocked door or by concealment), and attempts to enter forcibly (even though entry was not actually gained).

NUMBER REPORTED	CLEARANCES	RATE
29,306	4,683	16.0%

Burglary is one of the most frequently committed Part I crimes. Burglary increased 3.8% from 28,226 in 1995, to 29,306 in 1996.

BURGLARY WAS COMMITTED EVERY 18 MINUTES.

#### THE COST OF BURGLARY

Burglary is a crime of opportunity and is most likely to occur when a home or business is not occupied. The number of burglaries, classified by residential and non-residential, including both day and night occurrences, and the value of property losses reported, is shown in the table below.

CLASSIFICATION	NUMBER OF OFFENSES	PERCENT OF DISTRIBUTION	TOTAL VALUE	AVERAGE VALUE
RESIDENTIAL				
NIGHT	7,565	25.8%	\$7,818,728.37	\$1,033.54
DAY	7,841	26.8%	\$8,053,882.76	\$1,027.15
UNKNOWN	3,809	13.0%	\$3,941,526.98	\$1,034.79
SUBTOTAL	19,215	65.6%	\$19,814,138.11	\$1,031.18
NON-RESIDENTIAL				
NIGHT	2,873	9.8%	\$5,199,065.52	\$1,809.63
DAY	4,581	15.6%	\$4,635,660.30	\$1,011.93
UNKNOWN	2,637	9.0%	\$2,975,772.08	\$1,128.47
SUBTOTAL	10,091	34.4%	\$12,810,497.90	\$1,269.50
TOTAL	29,306	100.0%	\$32,624,636.01	\$1,113.24

#### LARCENY

#### DEFINITION

Larceny, or larceny-theft, is the unlawful taking of property or articles of value without the use of force, violence, or fraudulent conversion. Included are such offenses as pocket picking, purse snatching (where little or no force is used), shoplifting, thefts from autos, thefts of auto parts and accessories, bicycle thefts, and thefts from buildings when the perpetrator entered legally. Con games, forgeries and bad checks, embezzlement, and obtaining money under false pretenses are not included under the category of larceny.

NUMBER REPORTED	CLEARANCES	RATE
76,751	16,654	21.7%

Larceny is the most frequently committed Part I crime. Other than the stolen property itself, there are normally few clues on which to base an investigation. Consequently, the clearance rate for larceny is low at 21.7% in 1996.

# LARCENY WAS COMMITTED EVERY 6 MINUTES, 51 SECONDS.

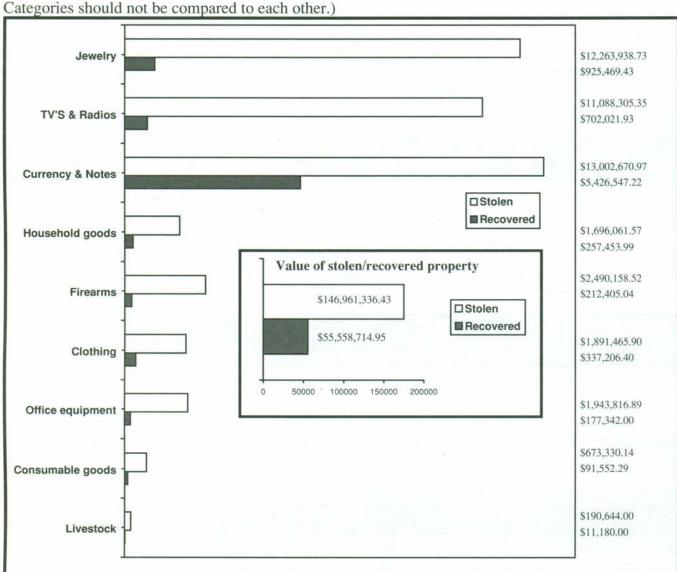
#### THE COST OF LARCENY


The table below shows the different types of larcenies reported in Kentucky during 1996 by classifications. The number of offenses in each classification as well as the value of the stolen property is shown below.

CLASSIFICATION	NUMBER OF OFFENSES	PERCENT OF DISTRIBUTION	TOTAL VALUE	AVERAGE VALUE
Pocket Picking	1,441	1.9%	\$121,470.75	\$84.30
Purse Snatching	527	0.7%	\$165,016.60	\$313.12
Shoplifting	12,360	16.1%	\$1,959,315.37	\$158.52
From Autos	18,746	24.4%	\$10,512,535.00	\$560.79
Auto Parts and Accessories	6,638	8.7%	\$2,840,979.16	\$427.99
Bicycles	3,857	5.0%	\$827,289.69	\$214.49
From Buildings	8,087	10.5%	\$7,411,663.99	\$916.49
From Coin Operated Machines	501	0.7%	\$224,729.42	\$448.56
Livestock	6	0.0%	\$2,761.00	\$460.17
Farm Equipment	41	0.0%	\$31,187.00	\$760.66
All Other	24,547	32.0%	\$24,492,226.81	\$997.77
TOTAL	76,751	100.00%	\$48,589,174.79	\$633.08

#### VALUE OF PROPERTY STOLEN/RECOVERED

The estimated value of property reported stolen and recovered in Kentucky during 1996 is illustrated by the graph below. (Graph only shows stolen and recovered value ratios for each category.





#### **AUTO THEFT**

#### DEFINITION

Auto Theft includes all thefts and attempted thefts of motor vehicles. The taking of a vehicle for temporary use when prior authority has been granted would not be classified as auto theft.

NUMBER REPORTED	CLEARANCES	RATE
10,441	2,396	22.9%

# **AUTO THEFT WAS COMMITTED EVERY 50 MINUTES, 20 SECONDS**

#### THE COST OF AUTO THEFT

The value of stolen vehicles as well as recovered and non-recovered vehicles is shown in the chart below.

Of the 10,441 vehicles stolen, 84.1% were recovered. These figures do not include vehicles stolen out of state and recovered in Kentucky.

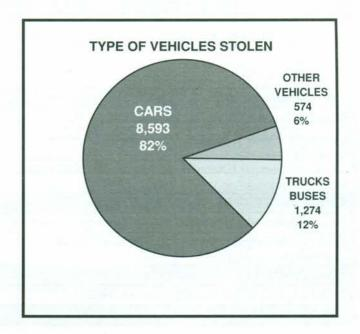
VALUE OF 10,441
VEHICLES
REPORTED
STOLEN:

\$63,984,319.79

VALUE OF
1,658 VEHICLES
NOT
RECOVERED:
\$21,324,596.54

VALUE OF 8,783
VEHICLES
RECOVERED:
\$42,659,723.25

A breakdown, by type of vehicles stolen, is shown in the chart below. Cars include automobiles, taxi cabs, and other passenger vehicles. Other vehicles stolen include mopeds, motorcycles, motor scooters, trailbikes, etc.



#### ARSON

#### DEFINITION

Arson includes any willful or malicious burning or attempt to burn (with or without intent to defraud) a residence, public building, motor vehicle or aircraft, personal property of another, etc. Only fires determined to have been willfully or maliciously set are classified as arson.

CLEARANCES	RATE
223	15.4%

The chart below shows the number of arsons by property classification, total arsons cleared, and the estimated value of property damage or destruction.

# ARSON WAS COMMITTED EVERY 6 HOURS, 3 MINUTES

PROPERTY CLASSIFICATION	NUMBER OF OFFENSES	TOTAL OFFENSES CLEARED	ESTIMATED VALUE OF PROPERTY DAMAGED
Single Occupancy Residential (Houses, Townhouses, Duplexes, etc.)	521	42	\$5,587,528.00
Other Residential (Apartments, Flats, Hotels, Motels, Dorms, etc.)	133	44	\$526,793.75
Storage (Barns, Garages, Warehouses, etc.)	165	22	\$1,512,804.25
Industrial/Manufacturing	7	0	\$460,250.03
Other Commercial (Stores, Restaurants, Offices, etc.)	61	6	\$2,757,814.25
Community/Public (Churches, Jails, Schools, Colleges, Hospitals, etc.)	74	39	\$544,217.19
All Other Structures (Outbuildings, Monuments, Buildings under Construction, etc.)	42	1	\$1,075,703.75
TOTAL STRUCTURE	1,003	154	\$12,465,111.22
Motor Vehicles (Autos, Trucks, Buses, Motorcycles, etc.)	315	16	\$666,252.00
Other Mobile Property (Trailers, Recreational Vehicles, Airplanes, Boats, etc.)	34	1	\$239,632.75
TOTAL MOBILE	349	17	\$905,884.75
TOTAL OTHER (fences, crops, timber, etc.)	96	52	\$80,812.10
GRAND TOTAL	1,448	223	\$13,451,808.07

COUNTY CONTRIBUTING AGENCY	MURDER	RAPE	ROBBERY	ASSAULT	BURGLARY	LARCENY	AUTO THEFT	TOTAL
ADAIR	WUKDEK 0	KAPE 4	KUDDEK I	ASSAUL1	123	LARCENT 151	21	318
STATE POLICE	0	4	0	13	61	47	10	135
SHERIFF	0	0	1	0	15	30	0	46
COLUMBIA	0	0	3	2	47	74	11	137
ALL OTHER AGENCIES	0	0	0	0	0	0	0	0
ALLEN	0	33	0	2	50	69	6	160
STATE POLICE					4	3	0	37
SHERIFF	0	30	0	0			1	70
SCOTTSVILLE	0	0	0	1	27	41	5	53
	0	3	0	1	19	25		0
ALL OTHER AGENCIES	0	0	0	0	0	0	0	
ANDERSON	0	3	2	11	54	201	14	285
STATE POLICE	0	0	2	5	16	30	3	56
SHERIFF	0	0	0	0	9	22	4	35
LAWRENCEBURG	0	3	0	6	28	147	7	191
ANDERSON CO PATROL	0	0	0	0	1	1	0	2
ALL OTHER AGENCIES	0	0	0	0	0	1	0	1
BALLARD	0	2	0	6	19	46	3	76
STATE POLICE	0	2	0	2	1	0	0	5
SHERIFF	0	0	0	4	12	38	1	55
LACENTER	0	0	0	0	6	6	1	13
ALL OTHER AGENCIES	0	0	0	0	0	2	1	3
BARREN	2	5	2	9	126	223	35	402
STATE POLICE	2	2	0	2	17	15	3	41
SHERIFF	0	0	0	0	59	85	5	149
GLASGOW	0	3	2	4	31	43	18	101
CAVE CITY	0	0	0	3	19	68	6	96
PARK CITY	0	0	0	0	0	0	3	3
ALL OTHER AGENCIES	0	0	0	0	0	12	0	12
BATH	0	2	1	7	64	30	6	111
STATE POLICE	0	2	1	7	47	24	5	87
SHERIFF	0	0	0	0	8	3	1	12
OWINGSVILLE	0	0	0	0	9	.3	0	12
ALL OTHER AGENCIES	0	0	0	0	0	0	0	0
BELL	2	11	6	25	158	652	36	890
STATE POLICE	1	11	3	10	58	59		156
SHERIFF	0	0	0	0	0	2	1	3
MIDDLESBORO	1	0	1	13	89	566	18	688
PINEVILLE	0	0	2	2	11	25	3	43
ALL OTHER AGENCIES	0	0	0	0	0	0	0	0
BOONE		24	45	108	369	2,097	178	2,822
STATE POLICE	0	0	0	0	1	4	0	5
SHERIFF	0	2	5	23	49	177	19	275
BOONE CO PD	1	15	6	44	164	522	49	801
FLORENCE	0	7	33	37	131	1,235	87	1,530
WALTON	0	0	1	3	131	31	5	53
CIN - N KY AIRPORT	0	0	0	. 1	11	127	18	157
ALL OTHER AGENCIES	0	0	0	0	0	127	0	15/

COUNTY CONTRIBUTING AGENCY	MURDER	RAPE	ROBBERY	ASSAULT	BURGLARY	LARCENY	AUTO THEFT	TOTAL
BOURBON	0	6	17	34	111	300	30	498
STATE POLICE	0	5	8	14	44	80	6	157
SHERIFF	0	0	0	0	16	14	1	31
PARIS	0	- 1	9	20	40	197	22	289
MILLERSBURG	0	0	0	0	11	9	1	21
ALL OTHER AGENCIES	0	0	0	0	0	0	0	0
BOYD	0	14	22	101	347	1,157	92	1,733
STATE POLICE	0	1	3	9	51	97	12	173
SHERIFF	0	3	6	14	95	203	23	344
ASHLAND	0	10	12	73	174	773	49	1,091
CATLETTSBURG	0	0	1	4	17	59	5	86
BOYD CO PD	0	0	0	1	10	25	3	39
ALL OTHER AGENCIES	0	0	0	0	0	0	0	0
BOYLE	0	3	9	19	151	569	25	776
STATE POLICE	0	0	0	0	3	0	0	3
SHERIFF	0	0	1	0	20	36	6	63
DANVILLE	0	3	8	18	121	531	19	700
JUNCTION CITY	0	0	0	0	0	0	0	0
PERRYVILLE	0	0	0	1	7	2	0	10
ALL OTHER AGENCIES	0	0	0.	0	0	0	0	0
BRACKEN	0	3	0	5	18	15	4	45
STATE POLICE	0	3	0	5	17	13	4	42
SHERIFF	0	0	0	.0	0	0	0	0
AUGUSTA	0	0	0	0	1	2	0	3
ALL OTHER AGENCIES	0	0	0	0	0	0	0	0
BREATHITT	3	16	1	22	123	142	26	333
STATE POLICE	3	15	1	8	74	68	11	180
SHERIFF	0	0	0	0	23	16	6	45
JACKSON	0	1	0	14	26	58	9	108
ALL OTHER AGENCIES	0	0	0	0	0	0	0	0
BRECKINRIDGE	0	6	0	3	22	26	8	65
STATE POLICE	0	6	0	2	18	5	3	34
SHERIFF	0	0	0	0	1	14	5	20
HARDINSBURG	0	0	0	0	2	2	0	4
CLOVERPORT	0	0	0	1	1	2	0	4
IRVINGTON	0	0	0	0	0	0	0	0
ALL OTHER AGENCIES	0	0	0	0	0	3	0	3
BULLITT	1	7	6	20	245	465	44	788
STATE POLICE	1	4	2	10	12	18	2	49
SHERIFF	0	1	0	0	143	220	27	391
SHEPHERDSVILLE	0	1	2	3	4	10	1	21
LEBANON JUNCTION	0	0	1	0	15	39	4	59
MT WASHINGTON	0	0	1	1	35	72	2	111
HILLVIEW	0	1	0	2	25	87	7	122
PIONEER VILLAGE	0	0	0	3	11	18	1	33
ALL OTHER AGENCIES	0	0	0	1	0	1	0	2

COUNTY CONTRIBUTING AGENCY	MURDER	RAPE	ROBBERY	ASSAULT	BURGLARY	LARCENY	AUTO THEFT	TOTAL
BUTLER	0	3	KODDEK I	3	59	58	7	131
STATE POLICE	0	3	0	3	20	4	3	33
SHERIFF	0	0	0	0	14	9	1	24
MORGANTOWN	0	0	1	0	25	45	3	74
ALL OTHER AGENCIES	0	0	0	0	0	0	0	0
CALDWELL	0	14	2	12	104	188	8	328
STATE POLICE	0	5	0	3	46	17	2	73
SHERIFF	0	0	0	0	0	1	0	1
PRINCETON	0	9	2	9	58	168	6	252
ALL OTHER AGENCIES	0	0	0	0	0	- 2	0	2
CALLOWAY	0	5	10	59	227	556	38	895
STATE POLICE	0	1	10	3	5	5	1	16
SHERIFF	0	0	0	14	108	117	19	258
MURRAY	0	4	9	39	91	317	18	478
MURRAY STATE UNIV	0	0	0	39	23	115	0	141
ALL OTHER AGENCIES	0	0	0	0	0	2	0	2
CAMPBELL	4	22	85	113	644	2,196	170	3,234
STATE POLICE	1	0	0	0	1	2,150	170	3,254
SHERIFF	0	0	0	0	0	0	0	0
BELLEVUE	0	1	9	5	83	291	25	414
CAMPBELL CO PD	0	4	1	3	63	140	18	229
DAYTON	2	2	3	11	60	210	6	294
FT THOMAS	0	2	- 1	2	17	109	3	134
HIGHLAND HEIGHTS	0	1	0	3	20	61	5	90
NEWPORT	0	11	65	84	356	1.029	96	1,641
ALEXANDRIA	0	0	1	3	16	134	8	162
SOUTHGATE	1	0	3	1	0	6	0	11
COLD SPRINGS	0	0	2	1	9	80	5	97
SILVER GROVE	0	0	0	0	2	1	0	3
WILDER	0	1	0	0	4	30	2	37
NORTHERN KY UNIV	0	0	0	0	13	105	1	119
ALL OTHER AGENCIES	0	0	0	0	0	0	0	0
CARLISLE	0	1	0	1	2	5	2	11
STATE POLICE		1	0	1	127	-	- 1	10
SHERIFF	0	0	0	0	2	0	0	0
ALL OTHER AGENCIES	0	0	0	0	0	0	1	1
CARROLL	0	3	3	13	50	151	9	229
STATE POLICE	0	3			15	49	1	73
SHERIFF	0	0	0	4	13	23	3	40
CARROLLTON	0	0	2	8	22	78	5	115
ALL OTHER AGENCIES	0	7777	0		0	1	0	115
CARTER	0	0 8	2	36	157	202	38	443
STATE POLICE	0					97	24	259
SHERIFF		7	1	25	105		0	259
	0		0	0	1	0	9	
GRAYSON	0	1	0	. 10	37	82		139
OLIVE HILL	0	0	1	1	13	19	5	39
ALL OTHER AGENCIES	0	0	0	0	1	4	0	3

COUNTY CONTRIBUTING AGENCY	MURDER	RAPE	ROBBERY	ASSAULT	BURGLARY	LARCENY	AUTO THEFT	TOTAL
CASEY	3	5	2	4	15	23	7	59
STATE POLICE	3	5	2	4	15	7	4	40
SHERIFF	0	0	0	0	0	16	3	19
LIBERTY	0	0	0	0	0	0	0	0
ALL OTHER AGENCIES	0	0	0	0	0	0	0	0
CHRISTIAN	5	38	98	109	681	1,808	156	2,895
STATE POLICE	0	1	8	13	49	59	4	134
SHERIFF	1	4	4	17	87	155	24	292
HOPKINSVILLE	3	20	75	62	449	1,376	106	2,091
CROFTON	0	0	0	0	1	1	0	2
PEMBROKE	0	0	0	0	0	0	0	0
OAK GROVE	1	9	6	11	87	175	18	307
ALL OTHER AGENCIES	0	4	5	6	8	42	4	69
CLARK	1	3	6	51	212	791	52	1,116
STATE POLICE	0	0	0	2	14	15	0	31
SHERIFF	0	0	1	9	74	144	14	242
WINCHESTER	1	3	5	40	124	632	38	843
ALL OTHER AGENCIES	0	0	0	0	0	0.00	0	0.0
CLAY	2	13	5	24	148	195	55	442
STATE POLICE	1	13	3	9	56	42	23	147
SHERIFF	1	0	0	10	63	100	15	189
MANCHESTER	0	0	2	5	29	53	17	106
ALL OTHER AGENCIES	0	0	0	0	0	0	0	0
CLINTON	0	5	DELSC 1	3	17	15	4	45
STATE POLICE	0	5	1	1	8	6	2	23
SHERIFF	0	0	0	1	2	4	1	8
ALBANY	0	0	0	1	7	1	1	10
ALL OTHER AGENCIES	0	0	0	0	0	4	0	4
CRITTENDEN	0	0	0	5	30	69	3	107
STATE POLICE	0	0	0	2	12	4	0	18
SHERIFF	0	0	0	0	1	7	1	9
MARION	0	0	0	3	17	58	2	80
ALL OTHER AGENCIES	0	0	0	0	0	0	0	0
CUMBERLAND	1		0	0	12	12	0	25
STATE POLICE	1	0	0	0	6	7	0	14
SHERIFF	0	0	0	0	0	0	0	0
BURKESVILLE	0	0	0	0	6	5	0	11
ALL OTHER AGENCIES	0	0	0	0	0	0	0	0
DAVIESS	1	23	56	58	674	2,564	146	3,522
STATE POLICE	0	5	2	17	65	70	9	168
SHERIFF	0	3	3	9	77	334	15	441
OWENSBORO	1	15	51	32	532	2,160	122	2,913
ALL OTHER AGENCIES	0	0	0	0	0	2,100	0	0
EDMONSON	0	0	0	1	63	47	6	117
STATE POLICE	0	0	0	. 0	37	16	2	55
SHERIFF	0	0	0	1	23	20	4	48
BROWNSVILLE	0	0	0	0	3	9	0	12
ALL OTHER AGENCIES	0	0	0	0	0	2	0	2

COUNTY CONTRIBUTING AGENCY	MURDER	RAPE	ROBBERY	ASSAULT	BURGLARY	LARCENY	AUTO THEFT	TOTAL
ELLIOTT	1	3	0	1	31	25	6	67
STATE POLICE	1	3	0	1	31	25	6	67
SHERIFF	0	0	0	0	. 0	0	0	0
ALL OTHER AGENCIES	0	0	0	0	0	0	0	0
ESTILL	1	6	1	11	77	115	27	238
STATE POLICE	1	5	1	4	42	32	15	100
SHERIFF	0	0	0	0	9	10	4	23
IRVINE	0	1	0	7	26	71	8	113
RAVENNA	0	0	0	0	0	2	0	2
ALL OTHER AGENCIES	0	0	0	0	0	0	0	0
FAYETTE	14	125	596	1,294	3,040	10,690	944	16,703
STATE POLICE	0	0	1	0	0	_ 5	2	8
SHERIFF	0	0	0	0	0	0	0	0
LEXINGTON	14	122	579	1,283	2,893	9,522	915	15,328
UK PD	0	2	9	3	98	728	20	860
FAYETTE CO SCHOOLS	0	1	7	8	49	410	0	475
BLUEGRASS AIRPORT	0	0	0	0	0	13	7	20
KY HORSE PARK	0	0	0	0	0	11	0	11
ALL OTHER AGENCIES	0	0	0	0	0	1	0	1
FLEMING	0	1	0	3	20	28	9	61
STATE POLICE	0	1	0	2	12	14	5	34
SHERIFF	0	0	0	0	1	2	1	4
FLEMINGSBURG	0	0	0	1	7	12	3	23
ALL OTHER AGENCIES	0	0	0	0	0	0	0	0
FLOYD	1	7	4	24	199	189	53	477
STATE POLICE	1	7	3	17	187	148	41	404
SHERIFF	0	0	0	0	0	0	0	0
PRESTONSBURG	0	0	1	6	6	33	12	58
WHEELWRIGHT	0	0	-0	0	0	1	0	1
ALL OTHER AGENCIES	0	0	0	1	6	7	0	14
FRANKLIN	5	16	35	76	343	1,160	105	1,740
STATE POLICE	0	2	0	12	95	143	22	274
SHERIFF	0	0	0	0	16	39	0	55
FRANKFORT	5	13	35	64	222	946	82	1,367
KY STATE UNIVERSITY	0	1	0	0	10	32	1	44
ALL OTHER AGENCIES	0	0	0	0	0	0	0	0
FULTON	1	3	10	12	65	221	23	335
STATE POLICE	0	1	0	0	0	1	1	3
SHERIFF	0	0	1	0	10	20	5	36
FULTON	1	1	7	7	36	151	16	219
HICKMAN	0	1	2	5	19	49	1	77
ALL OTHER AGENCIES	0	0	0	0	0	0	0	0
GALLATIN	1	2	0	7	24	47	7	88
STATE POLICE	1	2	0	4	14	18	4	43
SHERIFF	0	0	0	. 0	0	1	1	2
WARSAW	0	- 0	0	3	10	27	2	42
ALL OTHER AGENCIES	0	0	0	0	0	1	0	1

COUNTY CONTRIBUTING AGENCY	MURDER	RAPE	ROBBERY	ASSAULT	BURGLARY	LARCENY	AUTO THEFT	TOTAL
GARRARD	1	2	5	9	92	174	15	298
STATE POLICE	1	0	2	1	53	40	6	103
SHERIFF	0	0	0	1	19	24	2	46
LANCASTER	0	2	3	7	20	110	7	149
ALL OTHER AGENCIES	0	0	0	0	0	0	0	0
GRANT	0	2	2	12	101	220	16	353
STATE POLICE	0	2	1	10	83	170	12	278
SHERIFF	0	0	0	0	1	11	0	12
WILLIAMSTOWN	0	0	1	2	17	39	4	63
CRITTENDEN	0	0	0	0	0	0	0	0
ALL OTHER AGENCIES	0	0	0	0	0	0	0	0
GRAVES	T	18	15	30	175	373	54	666
STATE POLICE	1	12	1	12	48	87	9	170
SHERIFF	0	1	0	1	37	70	14	123
MAYFIELD	0	5	14	17	90	216	31	373
WINGO	0	0	0	0	0	0	0	0
ALL OTHER AGENCIES	0	0	0	0	0	0	0	0
GRAYSON	2	4	4	12	102	203	22	349
STATE POLICE	1	1	2	6	25	8	4	47
SHERIFF	0	2	0	5	38	52	5	102
LEITCHFIELD	1	1	2	1	34	130	13	182
CANEYVILLE	0	0	0	0	5	4	0	9
ALL OTHER AGENCIES	0	0	0	0	0	9	0	9
GREEN	0	0	1	2	26	26	16	71
STATE POLICE	0	0	1	2	20	14	4	41
SHERIFF	0	0	0	0	1	2	3	6
GREENSBURG	0	0	0	0	5	10	9	24
ALL OTHER AGENCIES	0	0	0	0	0	0	0	0
GREENUP	0	10	5	26	146	322	27	536
STATE POLICE	0	8	0	12	32	33	6	91
SHERIFF	0	2	1	6	62	104	9	184
FLATWOODS	0	0	1	3	14	49	6	73
GREENUP	0	0	0	1	12	15	0	28
RACELAND	0	0	0	0	5	7	2	14
SOUTH SHORE	0	0	0	0	0	6	0	6
RUSSELL	0	0	2	2	15	102	2	123
WORTHINGTON	0	0	0	0	0	0	0	0
WURTLAND	0	0	1	2	6	2	2	13
ALL OTHER AGENCIES	0	0	0	0	0	4	0	4
HANCOCK	1	2	0	5	6	22	3	39
STATE POLICE	1	2	0	4	3	6	0	16
SHERIFF	0	0	0	0	2	2	2	6
LEWISPORT	0	0	0	1	1	14	1	17
ALL OTHER AGENCIES	0	0		0	0	0	0	0

COUNTY CONTRIBUTING AGENCY	MURDER	RAPE	ROBBERY	ASSAULT	BURGLARY	LARCENY	AUTO THEFT	TOTAL
HARDIN	2	26	65	145	509	1,728	111	2,586
STATE POLICE	1	4	3	23	103	144	22	300
SHERIFF	0	0	0	1	19	23	5	48
ELIZABETHTOWN	0	4	27	75	147	887	47	1,187
RADCLIFF	1	17	35	45	219	626	29	972
VINE GROVE	0	0	0	1	15	37	5	58
WEST POINT	0	1	0	0	6	11	3	21
ALL OTHER AGENCIES	0	0	0	0	0	0	0	0
HARLAN	3	6	3	28	153	327	55	575
STATE POLICE	3	3	2	20	111	175	34	348
SHERIFF	0	2	0	4	5	32	12	55
CUMBERLAND	0	1	0	3	20	54	2	80
HARLAN	0	0	1	0	6	49	5	61
LOYALL	0	0	0	0	0	0	0	0
LYNCH	0	0	0	0	7	11	1	19
EVARTS	0	0	0	0	1	0	0	1
BENHAM	0	0	0	1	3	4	1	9
ALL OTHER AGENCIES	0	0	0	0	0	2	0	2
HARRISON	1	1	0.05	13	65	203	17	301
STATE POLICE	1	0	1	3	10	18	1	34
SHERIFF	0	0	0	1	13	17	3	34
CYNTHIANA	0	1	0	9	42	168	13	233
ALL OTHER AGENCIES	0	0	0	0	0	0	0	0
HART	2	11	1	2	36	53	13	118
STATE POLICE	2	11	0	1	15	18	5	52
SHERIFF	0	0	0	0	8	13	3	24
MUNFORDVILLE	0	0	0	1	8	7	2	18
ALL OTHER AGENCIES	0	0	1	0	5	15	3	24
HENDERSON	3	24	26	87	449	1,589	100	2,278
STATE POLICE	0	5	0	11	25	104	13	158
SHERIFF	0	3	1	5	76	172	17	274
HENDERSON	3	16	25	71	347	1,312	70	1,844
ALL OTHER AGENCIES	0	0	0	0	1	1,512	0	2
HENRY	0	2		14	39	34	19	112
STATE POLICE	0	2	4	14	33	31	11	95
SHERIFF	0	0	0	0	2	2	1	5
NEW CASTLE	0	0	0	0	1	0	1	2
EMINENCE	0	0	0	0	1	0	5	6
CAMPBELLSBURG	0	0	0	0	0	0	1	1
ALL OTHER AGENCIES	0	0	0	0	2	1	0	3
HICKMAN	0	2	0	0	0	7	1	10
STATE POLICE	0	2	0	0	0	7	1	10
SHERIFF	0	0	0	0	0	0	0	0
ALL OTHER AGENCIES	0	0	0	0	0	0	0	0
ALL OTTICK AGENCIES	0	0	0	0]	U	0	U	0

COUNTY CONTRIBUTING AGENCY	MURDER	RAPE	ROBBERY	ASSAULT	BURGLARY	LARCENY	AUTO THEFT	TOTAL
HOPKINS	1	6	28	315	357	1,119	91	1,917
STATE POLICE	0	3	4	4	50	87	5	153
SHERIFF	0	1	1	2	100	96	9	209
MADISONVILLE	1	2	22	307	174	841	72	1,419
DAWSON SPRINGS	0	0	1	2	23	57	3	86
EARLINGTON	0	0	0	0	5	14	0	19
NORTONVILLE	0	0	0	0	5	23	2	30
ALL OTHER AGENCIES	0	0	0	0	0	1	0	1
JACKSON	3	2	1	23	60	44	19	152
STATE POLICE	3	2	1	23	51	25	10	115
SHERIFF	0	0	0	0	9	19	9	37
ALL OTHER AGENCIES	0	0	0	0	0	0	0	0
JEFFERSON	83	239	2,455	3,695	8,665	19,716	4,830	39,683
STATE POLICE	0	0	0	4	0	20	3	27
SHERIFF	0	0	0	0	0	0	2	2
JEFFERSON CO PD	13	98	471	2,279	3,238	7,160	1,122	14,381
LOUISVILLE	67	131	1,812	1,379	4,830	9,484	3,331	21,034
ST MATTHEWS	0	3	36	7	101	882	83	1,112
SHIVELY	2	3	88	13	226	473	221	1,026
ANCHORAGE	0	0	0	0	13	25	- 1	39
WEST BUECHEL	0	0	12	1	18	374	6	411
JEFFERSONTOWN	1	3	27	9	98	678	37	853
U OF L SECURITY	0	1	3	0	46	355	8	413
FAIRGROUND SECURITY	0	0	0	0	2	62	8	72
PROSPECT	0	0	1	0	12	33	2	48
JEFFERSON COMM COLL	0	0	0	0	0	7	0	7
JEFF CO BD OF ED	0	0	0	0	44	40	0	84
ALL OTHER AGENCIES	0	0	5	- 3	37	123	6	174
JESSAMINE	0	16	10	30	232	763	75	1,126
STATE POLICE	0	6	0	1	22	20	2	51
SHERIFF	0	1	0	6	94	179	20	300
NICHOLASVILLE	0	9	10	21	106	498	49	693
WILMORE	0	0	0	2	10	66	4	82
ALL OTHER AGENCIES	0	0	0	0	0	0	0	0
JOHNSON	1	5	3	17	95	205	35	361
STATE POLICE	1	5	1	10	81	90	24	212
SHERIFF	0	0	0	0	0	0	0	0
PAINTSVILLE	0	0	2	7	14	113	11	147
ALL OTHER AGENCIES	0	0	0	0	0	2	0	2
KENTON	5	46	163	191	1,174	3,753	354	5,686
STATE POLICE	0	0	0	1	0	1	0	2
SHERIFF	0	0	0	0	1	0	0	1
COVINGTON	4	28	151	142	801	2,163	243	3,532
ELSMERE	0	3	4	3	34	105	11	160
ERLANGER	0	4	1	6	59	411	23	504
FT WRIGHT	1	0	1	1	8	77	5	93
KENTON CO PD	0	2	1	12	69	139	11	234
PARK HILLS	0	1	0	0	10	37	5	53
LUDLOW	0	1	1	7	48	145	11	213

COUNTY CONTRIBUTING AGENCY	1 (IIII)	D I DE	DODDEDI		DUDGI IDV	T A D CENTY	AUTO	TOTAL
LAKESIDE PARK	MURDER	RAPE	ROBBERY	ASSAULT	BURGLARY	LARCENY	THEFT	TOTAL 52
TAYLOR MILL	0	1	0	0	13	37 45	3	62
VILLA HILLS	0	1	2	3	8 15	70	2	89
FT MITCHELL	0	5	0	2			13	175
BROMLEY	0		1	. 0	16	136	0	0
EDGEWOOD	0	0	0	0	4	30	3	37
INDEPENDENCE		0		5	56	177	12	250
CRESCENT PARK	0	0	0	0	0	0	0	0
DIXIE POLICE AUTHOR	0	0	1	4	17	111	9	142
ALL OTHER AGENCIES	0	0	0	1	15	69	2	87
KNOTT	1	6	1	17	46	110	21	202
STATE POLICE	1	6	0	10	40	66	17	140
SHERIFF	0	0	1	7	6	42	4	60
HINDMAN	0	0	0	0	0	0	0	0
PIPPA PASSES	0	0	0	0	0	2	0	2
ALL OTHER AGENCIES	0	0	0	0	0	0	0	0
KNOX	4	12	5	23	172	189	74	479
STATE POLICE	4	11	2	18	151	146	56	388
SHERIFF	0	0	0	0	3	2	0	5
BARBOURVILLE	0	1	3	5	18	41	18	86
ALL OTHER AGENCIES	0	0	0	0	0	0	0	0
LARUE	0	4	.0	3	31	62	8	109
STATE POLICE	0	2	0	1	5	8	2	18
SHERIFF	0	1	0	0	18	34	4	57
HODGENVILLE	0	1	1	2	7	20	2	33
ALL OTHER AGENCIES	0	0	0	0	1	0	0	1
LAUREL	1	54	18	44	399	838	192	1,546
STATE POLICE	1	51	5	11	140	322	84	614
SHERIFF	0	1	6	24	207	236	58	532
LONDON	0	2	7	9	52	278	50	398
ALL OTHER AGENCIES	0	0	0	0	0	2	0	2
LAWRENCE	0	6	0	4	58	99	23	190
STATE POLICE	0	6	0	3	36	33	8	86
SHERIFF	0	0	0	0	14	55	10	79
LOUISA	0	0	0	1	8	11	5	25
ALL OTHER AGENCIES	0	0	0	0	0	0	0	0
LEE	2	1	0	4	32	17	5	61
STATE POLICE	2	1	0	4	25	14	5	51
SHERIFF	0	0	0	0	6	0	0	6
BEATTYVILLE	0	0	0	0	1	3	0	4
ALL OTHER AGENCIES	0	0	0	0	0	0	0	0
LESLIE	2	5	1	15	49	48	20	140
STATE POLICE	2	5	1	15	47	45	17	132
SHERIFF	0		0	0	0	0	0	0
ALL OTHER AGENCIES	0			0	2	3	3	8

COUNTY CONTRIBUTING AGENCY	MURDER	RAPE	ROBBERY	ASSAULT	BURGLARY	LARCENY	AUTO THEFT	TOTAL
LETCHER	MUNDER	KAPE 4	KOBBERT 4	ASSAULT 6	59	EARCENT 80	17	171
STATE POLICE	1	4	3	6	46	56	11	127
SHERIFF	0	0	0	0	1	6	5	127
WHITESBURG	0	0	0	0	1	5	1	7
JENKINS	0	0	0	0	5	5	0	10
FLEMING-NEON	0	0	0	0	0	0	0	(
ALL OTHER AGENCIES	0	0	1	0	6	8	0	15
LEWIS	0	5		11	53	67	11	148
STATE POLICE	0	5	1	8	37	30	8	89
SHERIFF	0	0	0	0	2	15	2	19
VANCEBURG	0	0	0	3	14	22	1	40
ALL OTHER AGENCIES	0	0	0	0	0	0	0	0
LINCOLN	2	5	2	15	113	111	21	269
STATE POLICE	2	4	1	14	81	33	14	149
SHERIFF	0	0	1	0	15	47	3	66
STANFORD	0	1	0	1	10	24	4	40
HUSTONVILLE	0	0	0	0	0	0	0	0
ALL OTHER AGENCIES	0	0	0	0	7	7	0	14
LIVINGSTON	1	1	1	3	59	87	8	160
STATE POLICE	1	1	0	2	34	52	4	94
SHERIFF	0	0	1	1	25	35	4	66
ALL OTHER AGENCIES	0	0	0	0	0	0	0	0
LOGAN	1	18	8	20	164	321	21	553
STATE POLICE	1	0	0	4	10	11	1	27
SHERIFF	0	2	3	6	62	72	7	152
RUSSELLVILLE	0	16	5	9	82	221	10	343
AUBURN	0	0	0	1	9	14	2	26
ADAIRVILLE	0	0	0	0	0	3	1	4
LEWISBURG	0	0	0	0	1	0	0	1
ALL OTHER AGENCIES	0	0	0	0	0	0	0	0
LYON	0	2	1	13	41	79	2	138
STATE POLICE	0	1	0	12	12	25	1	51
SHERIFF	0	0	0	0	6	10	0	16
LYON COUNTY PD	0	1	1	1	23	44	1	71
ALL OTHER AGENCIES	0	0	0	0	0	0	0	0
MCCRACKEN	2	38	72	168	550	1,829	185	2,844
STATE POLICE	0	18	0	0	2	16	0	36
SHERIFF	2	2	10	32	238	439	51	774
PADUCAH	0	18	62	133	308	1,354	133	2,008
LONE OAK	0	0	0	3	2	20	1	26
ALL OTHER AGENCIES	0	0	0	0	0	0	0	0
MCCREARY	1	2	0	18	71	103	23	218
STATE POLICE	1	2	0	17	55	45	15	135
SHERIFF	0	0	0	1	16	53	8	78
ALL OTHER AGENCIES	0	0	0	. 0	0	5	0	5

COUNTY CONTRIBUTING AGENCY	MURDER	RAPE	ROBBERY	ASSAULT	BURGLARY	LARCENY	AUTO THEFT	TOTAL
MCLEAN	0	0	1	3	29	23	1	57
STATE POLICE	0	0	1	2	27	21	1	52
SHERIFF	0	0	0	1	2	2	0	5
ALL OTHER AGENCIES	0	0	0	0	0	0	0	0
MADISON	6	17	39	59	487	1,792	170	2,570
STATE POLICE	3	5	7	9	102	107	18	. 251
SHERIFF	1	0	0	2	74	133	9	219
BEREA	0	1	3	5	78	317	29	433
RICHMOND	2	11	27	43	227	1,060	109	1,479
EK U SECURITY	0	0	2	0	6	166	5	179
ALL OTHER AGENCIES	0	0	0	0	0	9	0	9
MAGOFFIN	0	1	F-3 (2)	2	72	73	18	167
STATE POLICE	0	1	1	2	53	49	11	117
SHERIFF	0	0	0	0	19	23	7	49
ALL OTHER AGENCIES	0	0	0	0	0	1	0	1
MARION	0	4	12	18	165	273	29	501
STATE POLICE	0	2	2	11	29	38	12	94
SHERIFF	0	0	0	0	14	47	0	61
LEBANON	0	2	10	7	122	188	17	346
LORETTO	0	0	0	0	0	0	0	0
ALL OTHER AGENCIES	0	0	0	0	0	0	0	0
MARSHALL	1	12	5	10	204	371	11	614
STATE POLICE	1	11	2	10	7	14	0	36
SHERIFF	0	1	3	5	138	233	6	386
BENTON	0	0	0	4	30	38	3	75
CALVERT CITY	0	0	0	0	25	62	2	89
ALL OTHER AGENCIES	0	0	0	0	4	24	0	28
MARTIN	0	3	0	2	22	69	18	114
STATE POLICE	0	3	0	2	17	19	3	44
SHERIFF	0	0	0	0	5	50	15	70
ALL OTHER AGENCIES	0	0		0	0	0	0	0
MASON		8	0	100			27	627
VIEW CONTRACTOR OF THE PROPERTY OF THE PROPERT	0			24	120	445		18
STATE POLICE	0	6	0	0	6	5	1	10000
SHERIFF	0	0		3	45		3	97
MAYSVILLE	0	2	2	21	69	394	23	511
ALL OTHER AGENCIES	0	0	0	0	0	1	0	107
MEADE COLUMN	0	3	4	12	67	85	16	187
STATE POLICE	0	3		6	9	21	4	44
SHERIFF	0	0		3	47	48	8	108
BRANDENBURG	0	0	0	0	6	8	1	15
MULDRAUGH	0	0	1	3	5	8	3	20
ALL OTHER AGENCIES	0	0	0	0	0	0	0	0
MENIFEE	1	0		6	39	24	8	79
STATE POLICE	1	0	1	6	39	23	8	78
SHERIFF	0	0		. 0	0	0	0	0
ALL OTHER AGENCIES	0	0	0	0	0	1	0	1


COUNTY CONTRIBUTING AGENCY	MURDER	RAPE	ROBBERY	ASSAULT	BURGLARY	LARCENY	AUTO THEFT	TOTAL
MERCER	MURDER	KAPE 5	ROBBER I	ASSAULI 8	94	130	12	25°
STATE POLICE	0	0	0	2	23	14	1	40
SHERIFF	0	0	0	0	4	0	0	-10
HARRODSBURG	1	5	2	6	67	116	11	208
ALL OTHER AGENCIES	0	0	0	0	0	0	0	200
METCALFE	1	3	1	13	36	46	2	102
STATE POLICE	1	3	1	11	24	15	1	50
SHERIFF	0	0	0	0	6	12	0	18
EDMONTON	0	0	0	2	6	19	1	25
ALL OTHER AGENCIES	0	0	0	0	0	0	0	20
MONROE	0	1		3	22	19	3	4
STATE POLICE	0	1	0					
SHERIFF	-	1	0	3	19	11	0	34
TOMPKINSVILLE	0	0	0	0	0	0	0	
	0	0	0	0	2	8	3	1;
ALL OTHER AGENCIES	0	0	0	0	1	0	0	
MONTGOMERY	1	4	1	24	137	436	54	65'
STATE POLICE	1	3	0	3	23	29	2	61
SHERIFF	0	0	0	4	79	136	32	25
MT STERLING	0	1	1	17	35	271	20	345
ALL OTHER AGENCIES	0	0	0	0	0	0	0	(
MORGAN	0	0	0	15	52	62	8	13'
STATE POLICE	0	0	0	8	41	27	5	81
SHERIFF	0	0	0	0	0	0	0	
WEST LIBERTY	0	0	0	7	11	35	3	50
ALL OTHER AGENCIES	0	0	.0	0	0	0	0	
MUHLENBERG	5	2	2	23	82	173	34	32
STATE POLICE	1	2	1	8	23	20	5	60
SHERIFF	0	0	0	0	18	8	6	32
GREENVILLE	0	0	0	3	12	46	8	69
CENTRAL CITY	4	0	1	12	27	99	15	158
POWDERLY	0	0	0	0	0	0	0	
ALL OTHER AGENCIES	0	0	0	0	2	0	0	
NELSON	4	12	19	11	224	440	39	749
STATE POLICE	1	2	2	0	41	34	8	88
SHERIFF	0	0	0	0	51	72	8	13
BARDSTOWN	0	4	11	6	94	306	16	43'
BLOOMFIELD	0	0	0	0	5	4	0	9
NELSON CO PD	3	6	6	5	33	24	7	84
ALL OTHER AGENCIES	0	0	0	0	0	0	0	(
NICHOLAS	0	0	1	5	34	36	6	8.
STATE POLICE	0	0	1	4	32	19	3	5
SHERIFF	0	0	0	0	0	0	0	
CARLISLE	0	0	0	1	2	17	3	2.
ALL OTHER AGENCIES	0	0	0	0	0	. 0	0	(

COUNTY CONTRIBUTING AGENCY	MURDER	RAPE	ROBBERY	ASSAULT	BURGLARY	LARCENY	AUTO THEFT	TOTAL
OHIO	1	7	1	8	113	132	18	280
STATE POLICE	1	7	0	3	32	32	8	83
SHERIFF	0	0	1	5	70	63	7	146
HARTFORD	0	0	0	0	6	27	0	33
CENTERTOWN	0	0	0	0	0	0	0	0
FORDSVILLE	0	0	0	0	0	0	0	0
ALL OTHER AGENCIES	0	0	0	0	5	10	3	18
OLDHAM	0	9	7	27	172	534	61	810
STATE POLICE	0	2	1	7	0	4	1	15
SHERIFF	0	0	0	1	6	31	2	40
LAGRANGE	0	2	3	4	25	185	13	232
PEWEE VALLEY	0	0	0	0	0	6	1	7
OLDHAM CO PD	0	5	3	15	141	308	44	516
ALL OTHER AGENCIES	0	0	0	0	0	0	0	0
OWEN	0	1		6	40	38	10	96
STATE POLICE	0	1	i	6	19	20	7	54
SHERIFF	0	0	0	0	16	10	3	29
OWENTON	0	0	0	0	5	8	0	13
ALL OTHER AGENCIES	0	0	0	0	0	0	0	0
OWSLEY	0	1	0	2	5	10	1	19
STATE POLICE	0	1	0	2	3	2	0	8
SHERIFF	0	0	0	0	2	8	1	11
ALL OTHER AGENCIES	0	0	0	0	0	0	0	0
PENDLETON	0	2	3	8	69	110	14	206
STATE POLICE	0	1	3	8	49	74	8	143
SHERIFF	0	0	0	0	6	7	1	143
FALMOUTH	0	1	0	0	13	19	5	38
BUTLER	0	0	0	0	0	4	0	4
ALL OTHER AGENCIES	0	0	0	0	1	6	0	7
PERRY	0	15	7	50	195	441	85	793
STATE POLICE	0	10	4	19	109	160	46	- 348
SHERIFF	0			5	16	33	40	58
HAZARD	0	5	3		70	248	35	387
				26				
VICCO ALL OTHER AGENCIES	0			U	0	0	0	0
PIKE	3	0	0	0	382	863	101	1,434
STATE POLICE			12	58			73	972
SHERIFF	2	12	12	47	313	513		
	1	0	0	0	8	41	5	55
PIKEVILLE	0	2	0	11	56	274	21	364
ALL OTHER AGENCIES	0	1	0	0	5	35	2	43
POWELL		2	1	3	74	114	20	215
STATE POLICE	1	2	0	3	41	47	17	111
SHERIFF	0	0	0	0	31	52	2	85
STANTON	0	0	0	0	2	3	1	6
ALL OTHER AGENCIES	0	0	1	- 0	0	12	0	13

COUNTY CONTRIBUTING AGENCY	MURDER	RAPE	ROBBERY	ASSAULT	BURGLARY	LARCENY	AUTO THEFT	TOTAL
PULASKI	3	17	12	29	520	1,031	86	1,698
STATE POLICE	0	5	1	3	92	84	14	199
SHERIFF	3	4	3	3	266	393	41	713
SOMERSET	0	8	8	23	162	552	29	782
BURNSIDE	0	0	0	0	0	0	0	0
EUBANK	0	0	0	0	0	0	0	0
ALL OTHER AGENCIES	0	0	0	0	0	2	2	4
ROBERTSON	0	0	0	1	9	4	1	15
STATE POLICE	0	0	0	1	9	4	1	15
SHERIFF	0	0	0	0	0	0	0	0
ALL OTHER AGENCIES	0	0	0	0	0	0	0	0
ROCKCASTLE	1	1	4	9	139	141	29	324
STATE POLICE	1	1	4	8	51	27	5	97
SHERIFF	0	0	0	1	58	52	18	129
MT VERNON	0	0	0	0	29	60	6	95
BRODHEAD	0	0	0	0	1	2	0	3
ALL OTHER AGENCIES	0	0	0	0	0	0	0	0
ROWAN	2	7	3	24	90	381	26	533
STATE POLICE	2	5	1	9	52	108	14	191
SHERIFF	0	0	0	0	0	0	0	0
MOREHEAD	0	2	1	14	22	148	11	198
MOREHEAD STATE UNIV	0	0	1	1	16	125	1	144
ALL OTHER AGENCIES	0	0	0	0	. 0	0	0	0
RUSSELL	1	4	1	16	82	127	14	245
STATE POLICE	1	3	0	9	47	38	6	104
SHERIFF	0	0	0	1	4	12	3	20
JAMESTOWN	0	1	0	2	12	18	0	33
RUSSELL SPRINGS	0	0	1	4	17	43	5	70
ALL OTHER AGENCIES	0	0	0	0	2	16	0	18
SCOTT	0	16	19	80	229	812	46	1,202
STATE POLICE	0	3	1	2	6	13	3	28
SHERIFF	0	1	6	4	56	106	13	186
GEORGETOWN	0	12	12	73	166	690	30	983
STAMPING GROUND	0	0	0	0	100	3	0	4
ALL OTHER AGENCIES	0	0	0	1	0	0	0	1
SHELBY	0	7	14	33	146	414	67	681
STATE POLICE	0	5		5	39	46	9	105
SHERIFF	0	0	1	4	44	137	29	215
SHELBYVILLE	0		12				-	
ALL OTHER AGENCIES		2		24	63	231	29	361
SIMPSON	0	0	0	0	0	105	0	221
	2	5	7	8	93	185	21	321
STATE POLICE	1	2	0	1	5	3	1	13
SHERIFF	0	2	5	4	37	93	8	146
FRANKLIN	1	1		3	51	89	12	162
ALL OTHER AGENCIES	0	0	0	0	0	0	0	0

COUNTY CONTRIBUTING AGENCY	MUDDED	DADE	DODDEDV	ACCALITE	BURGLARY	LADCENIA	AUTO THEFT	TOTAL
SPENCER	MURDER	RAPE	ROBBERY					
STATE POLICE	0	1	1	2	44	51	9	108
SHERIFF	0	1	0	1	26	13	3	44
TAYLORSVILLE	0	0	1	1	9	21	4	36
ALL OTHER AGENCIES	0	0	0	0	9	15	1	25
TAYLOR	0	0	0	0	0	2	1	3
	2	8	12	22	205	274	31	554
STATE POLICE SHERIFF	0	6	0	0	22	11	0	39
CAMPBELLSVILLE	1	0	0	3	47	37	9	97
ALL OTHER AGENCIES	1	2	12	19	136	217	22	409
TODD	0	0	0	0	0	9	0	9
DEC. T.	1	1	1	7	38	36	7	91
STATE POLICE SHERIFF	1	1	1	2	12	3	0	20
THE RESIDENCE CO.	0	0	0	0	13	12	2	27
ELKTON GUTHRIE	0	0	0	5	6	12	4	27
TRENTON	0	0	0	0	6	9	1	16
ALL OTHER AGENCIES	0	0	0	0	1	0	0	1
TRIGG	0	0	0	0	0	0	0	0
	1	0	4	13	64	202	5	289
STATE POLICE SHERIFF	1	0	1	0	9	12	0	23
CADIZ	0	0	0	5	24	45	4	78
	0	0	3	8	31	131	1	174
LAND BETWEEN LAKES	0	0	0	0	0	0	0	0
ALL OTHER AGENCIES TRIMBLE	0	0	0	0	0	14	0	14
William Parameter and the	1	1	0	4	21	24	5	56
STATE POLICE	1	1	0	3	16	8	3	32
SHERIFF	0	0	0	1	5	16	2	24
ALL OTHER AGENCIES	0	0	0	0	0	0	0	0
UNION	0	9	7	36	89	257	16	414
STATE POLICE	0	9	0	17	19	46	8	99
SHERIFF	0	0	0	1	16	30	3	50
MORGANFIELD	0	0	6	17	33	121	4	181
STURGIS	0	0	1	1	19	55	1	77
UNIONTOWN	0	0	0	0	2	5	0	7
ALL OTHER AGENCIES	0	0	0	0	0	0	0	0
WARREN	8	41	103	500	771	2,632	244	4,299
STATE POLICE	4	2	5	21	121	119	18	290
SHERIFF	0	0	0	0	0	0	1	1 7 702
BOWLING GREEN	4	39	96	479	643	2,303	219	3,783
WESTERN KY UNIV	0	0	2	0	7	210	4	223
ALL OTHER AGENCIES	0	0	0	0	0	0	2	2
WASHINGTON	0	1	1	3	72	91	15	183
STATE POLICE	0	1	0	1	17	8	3	30
SHERIFF	0	0	0	0	44	42	5	91
SPRINGFIELD	0	0	1	2	11	41	7	62
ALL OTHER AGENCIES	0	0	0	. 0	0	0	0	0


TOTAL	227	1,307	4,271	8,589	29,306	76,751	10,441	130,892
ALL OTHER AGENCIES	0	0	0	0	0	0	0	0
WOODFORD CO PD	0	2	1	7	48	135	7	200
VERSAILLES	0	4	5	18	61	262	7	357
SHERIFF	0	0	0	0	1	0	0	1
STATE POLICE	0	0	1	1	1	4	0	7
WOODFORD	0	6	7	26	111	401	14	565
ALL OTHER AGENCIES	0	0	0	0	0	2	0	2
SHERIFF	0	0	0	0	5	9	2	16
STATE POLICE	1	6	0	5	30	29	1,2	83
WOLFE	1	6	0	5	35	40	14	101
ALL OTHER AGENCIES	0	0	0	0	0	4	0	4
WILLIAMSBURG	0	2	2	2	34	32	24	96
CORBIN	0	3	3	6	26	118	17	173
SHERIFF	0	1	0	0	64	73	19	157
STATE POLICE	2	4	3	27	114	124	39	313
WHITLEY	2	10	8	35	238	351	99	743
ALL OTHER AGENCIES	0	0	0	0	0	0	0	0
PROVIDENCE	0	0	0	2	10	11	1	24
SHERIFF	0	0	0	0	2	17	3	22
STATE POLICE	0	3	0	3	41	10	1	58
WEBSTER	0	3	0	5	53	38	5	104
ALL OTHER AGENCIES	0	0	0	0	3	7	0	10
MONTICELLO	0	2	3	3	60	90	13	171
SHERIFF	0	.0	0	0	0	0	0	0
STATE POLICE	0	2	1	1	5	4	1	14
WAYNE	0	4	4	4	68	101	14	195
COUNTY CONTRIBUTING AGENCY	MURDER	RAPE	ROBBERY	ASSAULT	BURGLARY	LARCENY	AUTO THEFT	TOTAL



# PROGRAMS OF INTEREST

COUNTY CONTRIBUTING AGENCY	MURDER	RAPE	ROBBERY	ASSAULT	BURGLARY	LARCENY	AUTO THEFT	TOTAL
WAYNE	0	4	4	4	68	101	14	195
STATE POLICE	0	2	1	1	5	4	1	14
SHERIFF	0	0	0	0	0	0	0	0
MONTICELLO	0	2	3	3	60	90	13	171
ALL OTHER AGENCIES	0	0	0	0	3	7	0	10
WEBSTER	0	3	0	5	53	38	5	104
STATE POLICE	0	3	0	3	41	10	1	58
SHERIFF	0	0	0	0	2	17	3	22
PROVIDENCE	0	0	0	2	10	11	1	24
ALL OTHER AGENCIES	0	0	0	0	0	0	0	0
WHITLEY	2	10	8	35	238	351	99	743
STATE POLICE	2	4	3	27	114	124	39	313
SHERIFF	0	1	0	0	64	73	19	157
CORBIN	0	3	3	6	26	118	17	173
WILLIAMSBURG	0	2	2	2	34	32	24	96
ALL OTHER AGENCIES	0	0	0	0	0	4	0	4
WOLFE	1	6	0	5	35	40	14	101
STATE POLICE	1	6	0	5	30	29	1,2	83
SHERIFF	0	0	0	0	5	9	2	16
ALL OTHER AGENCIES	0	0	0	0	0	2	0	2
WOODFORD	0	6	7	26	111	401	14	565
STATE POLICE	0	0	1	1	1	4	0	7
SHERIFF	0	0	0	0	1	0	0	1
VERSAILLES	0	4	5	18	61	262	7	357
WOODFORD CO PD	0	2	1	7	48	135	7	200
ALL OTHER AGENCIES	0	0	0	0	0	0	0	0

TOTAL	227	1,307	4,271	8,589	29,306	76,751	10,441	130,892



# PROGRAMS OF INTEREST

#### **BRADY HANDGUN ACT**

The U. S. Congress enacted the "Brady Handgun Violence Protection Act" on Nov. 28, 1993, and it became effective February 28, 1994. The "Brady Bill" imposes a national five business day waiting period for the purchase of a handgun.

	Total Kentucky Handgun Purchase Applications Received	67,830
•	Total Kentucky Purchase Denials	1,262
	Percent Kentucky Denials	2%

(January 1, 1996 - December 31, 1996)

#### **Handgun Purchase Facts:**

1) A person must be 21 to purchase a handgun.	4) Law enforcement officers may purchase a
	handgun in another state if it is necessary for
2) No one under 21 may pawn a handgun or	his/her job and has written authorization to this
retrieve it from pawn.	effect from his/her administrator. Identification
	and background check are still necessary.
3) An individual cannot buy a handgun outside	5) Single shot, antique, or black powder pistols are
of his state of residency.	not considered handguns - no check is required.

#### Reasons for Denial of Handgun Sale

#### Any individual who:

- Has been convicted of a felony.
- Is under indictment for a felony but has not yet gone to court.
- Is an unlawful user of a controlled substance.
- Is drug dependent.
- Has been committed to a mental institution or adjudicated as i
- Is an illegal or unlawful US alien.
- Received a dishonorable discharge from the military.
- Has renounced US citizenship.
- Is subject to court order restraining him/her from harassing, stalking, or threatening another.
- Cannot prove residency (Ky.) with proper identification.
- Has an outstanding warrant on the statewide warrant system.
- Cannot prove the disposition as being dismissed or amended to a misdemeanor, or found notguilty.

### Purchase Denials By Reason

(January 1, 1996 - December 31, 1996)

Violent Felony Offenses	395	31%	Domestic Violence Orders	288	23%
Criminal Non-Violent Felony Offenses	380	30%	Outstanding Warrants	22	2%
Drug Felony Offenses	177	14%			



#### DOMESTIC VIOLENCE

**DOMESTIC VIOLENCE** is a problem which has been of major news focus both nationally and in Kentucky. The numbers of reported cases and of victims served in protective shelters is proof that this is a serious public safety issue worthy of priority response. Domestic violence includes any of the following crimes when committed by one family member/partner against another: homicide, kidnapping, sex offenses, stalking, assault, and terroristic threatening.

#### ADMINISTRATIVE OFFICE OF THE COURTS (AOC)

In FY96, AOC reports that 26,684\* petitions were filed by persons seeking Domestic Violence Protective Orders. There were 24,634\* disposition case closings. (AOC does not distinguish between cases dismissed and types of orders issued).

\*Both of these figures include estimates from Jefferson County due to "automated system conversion" and data not being readily accessible.

Statistical Source: AOC

#### BRADY BILL

Handgun purchase denials due to applicant having Domestic Violence Order against him/her	288
Percent of total denials attributed to Domestic Violence (calendar year 1996)	230%

Statistical Source: KY State Police

#### <u>LAW INFORMATION NETWORK OF KY (LINK) DOMESTIC VIOLENCE FILE</u> (ACTIVE & HISTORY) FY 96

f	1996	1995
Emergency Temporary Orders	22,754	22,429
<b>Emergency Temporary Orders - Caution</b>	3,971	3,596
<b>Emergency Protective Orders</b>	16,446	13,543
<b>Emergency Protective Orders - Caution</b>	1,665	1,003
Domestic Violence Summons	602	655
Total	45,428	41,226

"LINK" Domestic Violence File records (active and history) reflect a 2.4% increase from FY95 to FY96

Kentucky law mandates Domestic Violence Protective Orders be entered into the LINK Domestic Violence File. LINK provides notice to officers of existence and status of protective orders including "Caution Indicators". The caution indicators are: Weapon Involved, Believed to be Armed/Dangerous, and Divorce/Custody/Visitation Case Pending

Statistical Source: KY State Police

#### DOMESTIC VIOLENCE

#### REPORTS TO THE DEPARTMENT FOR SOCIAL SERVICES (DSS)


The 1976 Kentucky General Assembly enacted KRS 209, the Adult Protection Act, which mandates reporting any known or suspected cases of adult abuse, neglect or exploitation to the Department for Social Services (DSS), Cabinet for Families and Children (formerly Human Resources). DSS protective and support services are provided to adult victims, upon request. In 1978, the statute was expanded to include the mandatory reporting and delivery of voluntary protective services to victims of spouse abuse. Law enforcement agencies continue to serve as the primary reporting source to DSS and often work together in responding to violent families.

#### DSS Adult and Child Abuse 24-Hour Toll-free Reporting Hotline 1-800-752-6200


Total Kentucky Adult Protection Reports Received by DSS in FY '96	40,452
Domestic Violence Reports (Reported abuse by a spouse, former spouse,	
or cohabiting partner)	28,583
Percent of Total Adult Protection Reports due to Domestic Violence	71%
Percent Decrease of Domestic Violence Reports from FY '95	6%

Kentucky has a regionalized network of 15 state-funded spouse abuse centers with shelter capacity for 356 people. Spouse abuse centers also provide crisis line services, advocacy, follow-up counseling, information and referral, community education programs and professional training.





Statistical Source: Cabinet for Families and Children, Dept. for Social Services (CFC/DSS)



DRIVING UNDER THE INFLUENCE CONVICTIONS

#### DUI CONVICTIONS BY COUNTY

\*Please use caution in attempting to compare number of DUI arrests with number of DUI convictions due to the fact that the actual arrest and court conviction could appear in different years. Figures are compiled according to the date of the violation and the date the conviction was entered into the automated data system.

COUNTY	1992	1993	1994	1995	1996
ADAIR	121	113	132	177	158
ALLEN	85	111	64	83	96
ANDERSON	127	132	106	110	133
BALLARD	111	122	50	72	119
BARREN	199	233	203	226	262
BATH	69	77	80	68	56
BELL	250	243	391	427	380
BOONE	535	527	471	504	481
BOURBON	213	166	161	217	169
BOYD	333	353	295	285	325
BOYLE	143	143	176	147	131
BRACKEN	53	57	42	61	58
BREATHITT	112	72	146	140	97
BRECKINRIDGE	63	68	51	66	73
BULLITT	296	353	335	375	497
BUTLER	65	66	91	115	94
CALDWELL	134	- 95	95	104	77
CALLOWAY	217	248	214	202	297
CAMPBELL	423	531	575	620	615
CARLISLE	37	27	32	34	37
CARROLL	162	161	196	214	163
CARTER	169	209	270	250	170
CASEY	116	75	90	106	162
CHRISTIAN	512	388	466	486	560
CLARK	313	299	250	288	281
CLAY	263	150	120	149	195
CLINTON	159	128	207	152	110
CRITTENDEN	55	55	50	51	40
CUMBERLAND	60	56	54	48	61
DAVIESS	921	805	690	633	597
EDMONSON	70	53	35	47	52
ELLIOTT	32	32	34	32	31
ESTILL	128	110	102	91	106
FAYETTE	2,858	2,382	2,218	2,636	2,485
FLEMING	85	66	62	66	65
FLOYD	405	404	344	380	366
FRANKLIN	460	464	353	422	473
FULTON	93	124	90	146	136
GALLATIN	59	62	62	68	55
GARRARD	88	80	73	76	73

\*Statistical Source: KY Transportation Cabinet, Division Of Driver Licensing

# **DUI CONVICTIONS BY COUNTY**

1992	1993	1994	1995	1996	
167	243	301	201	245	
211	263	303	245	255	
111	129	146	166	142	
32	29	20	20	. 22	
336	315	276	233	273	
33	32	37	38	32	
564	620	579	588	640	
297	289	386	430	470	
133	110	94	127	201	
78	94	106	105	146	
557	638	437	427	456	
87	98	136	162	181	
29	28	26	42	24	
497	491.	368	435	454	
92	93	116	77	104	
5,627	4,971	4,338	4.139	4,191	
	210		263	245	
227	156		163	165	
1,101	933	902		905	
		113	122	127	
	331	268	286	319	
	87		108	75	
	443		589	447	
				94	
				57	
		177		63	
			1000	138	
				66	
				128	
	22,71,01	7-11-22		125	
				193	
				105	
				771	
100000		28400		129	
				48	
				741	
				152	
100000				126	
				137	
				91	
		388	1000	165	
				290	
				19	
147	144	98	126	183	
	167 211 111 32 336 336 337 336 338 564 297 133 78 557 87 29 497 92 5,627 220 227 1,101 61 284 86 423 74 50 102 124 138 98 75 206 42 706 128 39 816 189 107 142 121 178 159 31	167     243       211     263       111     129       32     29       336     315       33     32       564     620       297     289       133     110       78     94       557     638       87     98       29     28       497     491       92     93       5,627     4,971       220     210       227     156       1,101     933       61     82       284     331       86     87       423     443       74     107       50     30       102     91       124     135       138     116       98     123       75     77       206     194       42     67       706     648       128     124       39     29       816     581       189     51       107     93       142     152       121     123       178     165       159     31     23	167         243         301           211         263         303           1111         129         146           32         29         20           336         315         276           33         32         37           564         620         579           297         289         386           133         110         94           78         94         106           557         638         437           87         98         136           29         28         26           497         491         368           92         93         116           5,627         4,971         4,338           220         210         220           227         156         142           1,101         933         902           61         82         113           284         331         268           86         87         72           423         443         540           74         107         122           50         30         42	167	


\*Statistical Source: KY Transportation Cabinet, Division Of Driver Licensing

#### DUI CONVICTIONS BY COUNTY

COUNTY	1992	1993	1994	1995	1996	
METCALFE	64	62	75	44	40	
MONROE	64	58	36	60	55	
MONTGOMERY	228	209	203	162	155	
MORGAN	100	109	70	62	72	
MUHLENBERG	276	343	282	269	251	
NELSON	278	272	239	218	217	
NICHOLAS	51	46	34	28	46	
OHIO	121	101	118	148	157	
OLDHAM	123	201	160	110	128	
OWEN	70	79	58	47	24	
OWSLEY	40	32	31	30	32	
PENDLETON	64	76	72	81	80	
PERRY	315	345	425	472	356	
PIKE	530	438	544	561	447	
POWELL	58	77	147	112	97	
PULASKI	450	392	309	362	371	
ROBERTSON	16	13	4	_ 1	6	
ROCKCASTLE	70	76	189	183	269	
ROWAN	277	304	316	301	289	
RUSSELL	102	118	175	138	158	
SCOTT	216	189	143	113	177	
SHELBY	195	180	204	225	219	
SIMPSON	96	114	136	133	159	
SPENCER	31	43	30	49	46	
TAYLOR	147	131	177	157	168	
TODD	57	32	32	46	47	
TRIGG	78	84	94	109	129	
TRIMBLE	39	37	42	38	23	
UNION	141	177	158	158	178	
WARREN	963	943	926	862	1,041	
WASHINGTON	71	48	56	65	52	
WAYNE	63	74	71	73	60	
WEBSTER	90	80	73	54	55	
WHITLEY	204	209	182	183	149	
WOLFE	35	29	73	65	61	
WOODFORD	221	279	187	233	180	
MILITARY BASES				60	13	
TOTALS	31,463	29,757	29,426	30,222	30,283	

\*Statistical Source: KY Transportation Cabinet, Division Of Driver Licensing





STATE ARREST DATA

## NOTICE

As you may notice, the format for presenting the 1996 Crime in Kentucky arrest data has changed from that of previous years. Due to severe weather-related computer problems experienced by Kentucky State Police, we were unable to produce arrest information for 1996. The Administrative Office of the Courts (AOC) cooperated with this agency by providing arrest data from their court records. You will **not** be able to compare this arrest data to what was published in the 1995 Crime in Kentucky publication, or any years prior to that time since it was gathered in an entirely different manner. To aid those individuals who require some type of trend analysis or comparative study, we are printing comparable numbers for **1995** in this publication. These numbers were also supplied by the AOC.

As the data regarding Part I (violent) crimes is collected similarly by both AOC and KSP, there will be no large discrepancy—however, the Part II numbers will vary considerably. This can be attributed to the fact that arrest data previously published in Crime in Kentucky has reflected actual counts of individuals arrested within a given year, based on reports to Kentucky State Police from various police agencies. The Administrative Office of the Courts' data is derived solely from matters presented before the court. The difference lies in the fact that many such matters may be taken before the court system, such as those reported by the victim directly to the court, which never involved a law enforcement agency or actual arrest (charged but not arrested). Examples of these instances could include bad checks, juvenile matters, criminal mischief, minor thefts, vandalism, etc. This may also explain a significant difference in the juvenile data shown in this publication as opposed to that listed in the 1995 book. As stated previously, comparisons should only be made against the 1995 figures listed in this

book and not that of prior publications because of the differing source and information gathering processes of the data.

We apologize for any inconvenience that this situation may have caused our users of Crime In Kentucky. We have made every attempt to present available arrest data in a manner which will allow at least one year of analysis. The 1995 data shown in this publication should be considered a baseline for subsequent arrest studies.

### STATE ARREST DATA

PART I CRIMES	1995 ARRESTS	% OF TOTAL	1996 ARRESTS	% OF TOTAL
MURDER & NON-NEGLIGENT				
MANSLAUGHTER	286	0.12%	250	0.10%
FORCIBLE RAPE	675	0.29%	644	0.26%
ROBBERY	1,553	0.66%	1,654	0.68%
AGGRAVATED ASSAULT	6,049	2.56%	5,855	2.40%
BURGLARY	5,044	2.14%	5,146	2.11%
LARCENY-THEFT (EXCEPT AUTO)	17,279	7.31%	17,710	7.25%
AUTO THEFT	2,796	1.18%	2,778	1.14%
TOTAL PART I CRIMES	33,682	14.26%	34,037	13.93%

PART II CRIMES	1995 ARRESTS	% OF TOTAL	1996 ARRESTS	% OF TOTAL
MANSLAUGHTER BY NEGLIGENCE	52	0.02%	60	0.02%
OTHER ASSAULTS	31,466	13.32%	31,840	13.03%
ARSON	243	0.10%	238	0.10%
FORGERY & COUNTERFEITING	3,830	1.62%	4,041	1.65%
FRAUD	29,169	12.35%	31,495	12.89%
EMBEZZLEMENT	0	0.00%	0	0.00%
STOLEN PROPERTY;				
BUYING, RECEIVING, POSSESSION	3,266	1.38%	3,825	1.57%
VANDALISM	3,907	1.65%	4,318	1.77%
WEAPONS: CARRYING, POSSESSION, ETC.	2,557	1.08%	2,441	1.00%
PROSTITUTION & COMMERCIALIZED VICE	604	0.26%	643	0.26%
SEX OFFENSES	7,998	3.39%	7,723	3.16%
NARCOTIC DRUG LAWS	18,927	8.01%	19,545	8.00%
GAMBLING	116	0.05%	116	0.05%
OFFENSES AGAINST FAMILY	5,774	2.44%	6,026	2.47%
DRIVING UNDER INFLUENCE	33,790	14.30%	33,761	13.82%
LIQUOR LAWS	3,465	1.47%	4,092	1.67%
DRUNKENNESS	30,907	13.08%	31,404	12.85%
DISORDERLY CONDUCT	9,196	3.89%	9,683	3.96%
ALL OTHER OFFENSES (EXCEPT TRAFFIC)	17,219	7.29%	18,403	7.53%
CURFEW & LOITERING LAWS	12	0.01%	24	0.00%
RUNAWAYS	44	0.02%	610	0.25%
TOTAL PART II CRIMES	202,542	85.74%	210,288	86.07%

TOTAL CRIMES	236,224	100.00%	244,325	100.00%

<sup>\*</sup>Because of rounding, the percentages may not add to total.

# 1995 TOTAL ARRESTS BY AGE - JUVENILE

PART I CRIMES	10 AND UNDER	11-12	13-14	15	16	17	TOTAL JUVENILE
MURDER & NON-NEGLIGENT							
MANSLAUGHTER	0	0	0	3	4	5	12
FORCIBLE RAPE	1	0	6	15	9	25	56
ROBBERY	0	0	14	44	18	82	158
AGGRAVATED ASSAULT	4	16	57	125	59	180	441
BURGLARY	5	31	122	251	140	363	912
LARCENY-THEFT (EXCEPT AUTO)	14	32	146	400	245	557	1,394
AUTO THEFT	1	1	20	85	62	113	282
TOTAL PART I CRIMES	25	80	365	923	537	1,325	3,255

PART II CRIMES	10 AND UNDER	11-12	13-14	15	16	17	TOTAL
MANSLAUGHTER BY NEGLIGENCE	0	0	0	2	1	1	4
OTHER ASSAULTS	13	40	189	414	248	536	1,440
ARSON	0	4	8	14	5	18	49
FORGERY & COUNTERFEITING	0	1	3	12	14	34	64
FRAUD	5	0	6	17	11	57	96
EMBEZZLEMENT	0	0	0	0	0	0	0
STOLEN PROPERTY; BUYING, RECEIVING, POSSESSION	2	5	35	63	44	94	243
VANDALISM	9	36	59	134	64	152	454
WEAPONS: CARRYING, POSSESSION, ETC.	0	1	9	14	13	- 44	81
PROSTITUTION & COMMERCIALIZED VICE	0	0	0	1	0	1	2
SEX OFFENSES (EXCEPT FORCIBLE RAPE & PROSTITUTION)	4	10	45	46	27	54	186
NARCOTIC DRUG LAWS	0	0	23	106	75	203	407
GAMBLING	0	0	0	0	0	1	1
OFFENSES AGAINST FAMILY	0	0	1	0	3	3	7
DRIVING UNDER INFLUENCE	0	2	2	4	72	282	362
LIQUOR LAWS	0	1	8	23	19	86	137
DRUNKENNESS	0	1	8	46	27	84	166
DISORDERLY CONDUCT	7	17	34	101	42	105	306
ALL OTHER OFFENSES (EXC. TRAFFIC)	2	12	45	154	83	175	471
CURFEW & LOITERING LAWS	0	0	0	0	0	0	0
RUNAWAYS	0	0	4	9	10	15	38
TOTAL PART II CRIMES	42	130	479	1,160	758	1,945	4,514
TOTAL CRIMES	67	210	844	2,083	1,295	3,270	7,769

<sup>\*</sup>Of the 7,769 juveniles charged, 42% were Part I offenses compared to 58% Part II offenses.

### 1996 TOTAL ARRESTS BY AGE - JUVENILE

PART I CRIMES	10 AND UNDER	11-12	13-14	15	16	17	TOTAL JUVENILE
MURDER & NON-NEGLIGENT							
MANSLAUGHTER	0	0	0	0	1	7	8
FORCIBLE RAPE	1	5	10	11	7	7	41
ROBBERY	0	5	18	30	41	51	145
AGGRAVATED ASSAULT	10	22	93	103	88	139	455
BURGLARY	13	54	247	211	223	294	1,042
LARCENY-THEFT (EXCEPT AUTO)	15	104	354	306	365	472	1,616
AUTO THEFT	0	7	72	107	124	124	434
TOTAL PART I CRIMES	39	197	794	768	849	1,094	3,741

PART II CRIMES	10 AND UNDER	11-12	13-14	15	16	17	TOTAL JUVENILE
MANSLAUGHTER BY NEGLIGENCE	0	0	0	0	1	0	1
OTHER ASSAULTS	40	117	496	408	488	530	2,079
ARSON	4	9	20	11	15	10	69
FORGERY & COUNTERFEITING	1	0	10	22	22	69	124
FRAUD	9	0	15	14	29	60	127
EMBEZZLEMENT	0	0	0	0	0	0	0
STOLEN PROPERTY; BUYING, RECEIVING, POSSESSION	0	22	97	109	152	176	556
VANDALISM	25	77	218	170	195	187	872
WEAPONS: CARRYING, POSSESSION, ETC.	0	4	32	31	36	49	152
PROSTITUTION & COMMERCIALIZED VICE	0	0	0	3	1	0	4
SEX OFFENSES (EXCEPT FORCIBLE RAPE & PROSTITUTION)	5	27	76	35	52	52	247
NARCOTIC DRUG LAWS	4	8	65	105	176	292	650
GAMBLING	0	0	0	1	0	0	1
OFFENSES AGAINST FAMILY	2	0	0	1	9	17	29
DRIVING UNDER INFLUENCE	4	1	0	6	88	344	443
LIQUOR LAWS	1	3	10	21	45	136	216
DRUNKENNESS	4	3	20	47	81	140	295
DISORDERLY CONDUCT	21	50	164	133	177	188	733
ALL OTHER OFFENSES (EXC.							THE PARTY OF
TRAFFIC)	9	51	300	305	317	326	1,308
CURFEW & LOITERING LAWS	0	0	0	1	0	0	1
RUNAWAYS	1	5	127	106	188	142	569
TOTAL PART II CRIMES	130	377	1,650	1,529	2,072	2,718	8,476
TOTAL CRIMES	169	574	2,444	2,297	2,921	3,812	12,217

<sup>\*</sup>Of the 12,217 juveniles arrested, 31% were Part I offenses compared to 69% Part II offenses.

#### 1995 TOTAL ARRESTS BY AGE-ADULT

(data provided by Administrative Office of the Courts)

PART I CRIMES	18	19	20	21	22	23	24	25-29	30-34
MURDER & NON-NEGLIGENT									
MANSLAUGHTER	10	17	7	13	16	8	10	44	49
FORCIBLE RAPE	25	26	16	18	25	12	17	79	83
ROBBERY	68	67	60	40	47	22	33	107	132
AGGRAVATED ASSAULT	198	210	195	195	184	195	174	709	760
BURGLARY	325	326	225	217	158	144	106	512	435
LARCENY-THEFT (EXCEPT AUTO)	751	969	708	540	510	432	428	1,651	1,518
AUTO THEFT	124	94	60	44	36	62	31	155	114
TOTAL PART I CRIMES	1,501	1,709	1,271	1,067	976	875	799	3,257	3,091
PART II CRIMES	18	19	20	21	22	23	24	25-29	30-34
MANSLAUGHTER BY NEGLIGENCE	10	3	20	3	4	23	24	12	50-34
OTHER ASSAULTS	716	1,082	1,099	947	1,009	970	990	4,508	4,504
ARSON	10	14	11	7	5	6	5	24	29
FORGERY & COUNTERFEITING	117	206	156	176	150	145	136	564	523
FRAUD	381	1,015	1,048	1,232	1,308	1,274	1,372	5,817	5,054
EMBEZZLEMENT	0	0	0	0	0	0	0	0	0,054
STOLEN PROPERTY; BUYING,	- 0	- 0	- 0	- 0	- 0	- 0	- 0		U
RECEIVING, POSSESSION	205	278	216	167	137	133	111	404	313
VANDALISM	213	240	193	175	158	137	121	476	397
WEAPONS: CARRYING, POSSESSION,	213	210	175	17.0	150	157	121	170	571
ETC.	70	143	92	85	83	68	72	316	297
PROSTITUTION & COMMERCIALIZED			7.2						
VICE	0	6	3	6	4	5	7	37	23
SEX OFFENSES (EXCEPT FORCIBLE									
RAPE & PROSTITUTION)	46	71	55	43	40	36	37	183	236
NARCOTIC DRUG LAWS	528	839	675	696	598	536	568	2,352	2,446
GAMBLING	1	2	0	2	6	1	4	8	8
OFFENSES AGAINST FAMILY	131	215	163	199	229	208	207	1,046	1,103
DRIVING UNDER INFLUENCE	593	979	936	1,138	1,146	1,217	1,210	5,419	6,120
LIQUOR LAWS	456	815	670	266	33	19	17	76	69
DRUNKENNESS	667	1,105	1,182	1,227	1,079	1,035	1,141	4,497	4,690
DISORDERLY CONDUCT	282	409	412	356	345	292	306	1,177	1,089
ALL OTHER OFFENSES (EXCEPT									
TRAFFIC)	442	698	612	597	468	446	521	1,960	1,840
CURFEW & LOITERING LAWS	0	1	1	0	0	0	- 0	0	0
RUNAWAYS	5	0	0	0	0	0	0	0	0
TOTAL PART II CRIMES	4,864	8,121	7,525	7,322	6,802	6,530	6,827	28,876	28,746

6,365 9,830 8,796 8,389 7,778 7,405 7,626 32,133 31,837

TOTAL CRIMES

# 1995 TOTAL ARRESTS BY AGE-ADULT

PART I CRIMES	35-39	40-44	45-49	50-54	55-59	60-64	65 & OVER	TOTAL ADULT	UNK
MURDER & NON-NEGLIGENT									
MANSLAUGHTER	40	26	13	5	9	- 1	6	274	.0
FORCIBLE RAPE	200	53	28	22	6	1	8	619	0
ROBBERY -	728	48	18	11	8	1	5	1,395	0
AGGRAVATED ASSAULT	1,868	378	245	131	72	49	45	5,608	0
BURGLARY	1,397	157	53	41	11	10	15	4,132	0
LARCENY-THEFT (EXCEPT AUTO)	6,363	695	454	345	207	119	195	15,885	0
AUTO THEFT	1,690	35	37	15	9	1	7	2,514	0
TOTAL PART I CRIMES	12,286	1,392	848	570	322	182	281	30,427	0

PART II CRIMES	35-39	40-44	45-49	50-54	55-59	60-64	65 & OVER	TOTAL ADULT	UNK
MANSLAUGHTER BY NEGLIGENCE	5	5	1	2	1	0	1	48	0
OTHER ASSAULTS	8,698	2,290	1,391	747	457	291	327	30,026	0
ARSON	47	19	9	4	2	0	2	194	0
FORGERY & COUNTERFEITING	1,205	199	97	55	22	8	7	3,766	0
FRAUD	5,087	2,507	1,445	714	380	213	226	29,073	0
EMBEZZLEMENT	0	0	0	0	0	0	0	0	0
STOLEN PROPERTY; BUYING, RECEIVING, POSSESSION	766	130	79	32	23	13	16	3,023	0
VANDALISM	898	172	95	64	42	25	47	3,453	0
WEAPONS: CARRYING, POSSESSION, ETC.	867	166	97	47	36	24	13	2,476	0
PROSTITUTION & COMMERCIALIZED VICE	489	8	8	3	1	0	2	602	0
SEX OFFENSES (EXCEPT FORCIBLE RAPE & PROSTITUTION)	6,386	123	106	331	43	26	50	7,812	0
NARCOTIC DRUG LAWS	6,738	1,172	705	295	157	91	124	18,520	0
GAMBLING	43	11	7	11	8	1	2	115	0
OFFENSES AGAINST FAMILY	1,245	568	268	110	35	28	12	5,767	0
DRIVING UNDER INFLUENCE	5,566	3,627	2,352	1,385	792	476	472	33,428	0
LIQUOR LAWS	697	53	53	28	29	23	24	3,328	0
DRUNKENNESS	6,684	2,750	1,771	1,206	715	439	553	30,741	0
DISORDERLY CONDUCT	2,742	555	393	206	125	90	111	8,890	0
ALL OTHER OFFENSES (EXCEPT				2					
TRAFFIC)	6,647	981	650	347	220	142	177	16,748	0
CURFEW & LOITERING LAWS	10	0	0	0	0	0	0	12	0
RUNAWAYS	0	0	0	0	0	0	1	6	0
TOTAL PART II CRIMES	54,820	15,336	9,527	5,587	3,088	1,890	2,167	198,028	0

MODILE CREATED	(M +0)	4 C WAG	10.285		2 110	n /180	0 (10)	220 488	0
TOTAL CRIMES	67,106	16,728	10,375	6,157	3,410	2,072	2,448	228,455	0

# 1996 TOTAL ARRESTS BY AGE - ADULT

PART I CRIMES	18	19	20	21	22	23	24	25-29	30-34
MURDER & NON-NEGLIGENT	10	17	20	MA	22	and a	~ 1	20.20	50 51
MANSLAUGHTER	11	11	12	12	3	5	15	46	41
FORCIBLE RAPE	12	23	16	133	27	14	17	100	79
ROBBERY	51	86	64	706	33	36	42	146	136
AGGRAVATED ASSAULT	161	217	216	1,425	172	168	173	721	697
BURGLARY	348	385	254	1,253	159	138	117	466	371
LARCENY-THEFT (EXCEPT AUTO)	863	1,071	702	5,586	483	478	364	1,777	1,390
AUTO THEFT	119	85	64	1,433	41	55	32	179	104
TOTAL PART I CRIMES	1,565	1,878	1,328		918	894	760	3,435	2,818
				Balliotte Andrews					
PART II CRIMES	18	19	20	21	22	23	24	25-29	30-34
MANSLAUGHTER BY NEGLIGENCE	2	4	3	6	4	2	2	5	11
OTHER ASSAULTS	802	1,045	1,048	5,975	934	945	879	4,504	4,452
ARSON	7	20	8	20	5	4	5	27	22
FORGERY & COUNTERFEITING	113	210	204	1,029	125	131	145	584	525
FRAUD	444	1,130	1,235	2,339	1,347	1,363	1,294	6,388	5,215
EMBEZZLEMENT	0	0	0	0	0	0	0	0	0
STOLEN PROPERTY; BUYING,									
RECEIVING, POSSESSION	280	322	254	665	132	114	110	434	366
VANDALISM	276	263	216	743	147	116	112	494	398
WEAPONS: CARRYING, POSSESSION,									
ETC.	86	105	90	696	73	64	68	259	235
PROSTITUTION & COMMERCIALIZED							3.0		
VICE	2	4	1	471	6	14	5	37	33
SEX OFFENSES (EXCEPT FORCIBLE									
RAPE & PROSTITUTION)	46	53	43	6,189	43	44	41	235	218
NARCOTIC DRUG LAWS	684	990	764	5,307	619	567	514	2,489	2,358
GAMBLING	2	3	2	62	1	1	1	7	9
OFFENSES AGAINST FAMILY	138	226	172	621	221	196	182	1,063	1,114
DRIVING UNDER INFLUENCE	717	1,044	1,024	1,339	1,185	1,118	1,136	5,248	5,546
LIQUOR LAWS	526	906	728	1,244	23	25	20	65	72
DRUNKENNESS	775	1,502	1,367	3,467	1,192	1,093	981	4,414	4,605
DISORDERLY CONDUCT	336	483	360	2,259	318	314	288	1,182	1,066
ALL OTHER OFFENSES (EXCEPT									
TRAFFIC)	545	754	615	5,397	548	541	494	2,071	1,867
CURFEW & LOITERING LAWS	1	1	- 1	8	2	0	0	1	1
RUNAWAYS	39	0	0	0	0	0	0	1	1
TOTAL DADT II CDIMES	5 821	0.065	0 125	27 927	6075	6 652	6277	20 508	28 114

TOTAL PART II CRIMES	5,821	9,065	8,135	37,837	6,925	6,652	6,277	29,508	28,114
TOTAL CRIMES	7,386	10,943	9,463	48,385	7,843	7,546	7,037	32,943	30,932

# 1996 TOTAL ARRESTS BY AGE-ADULT

PART I CRIMES	35-39	40-44	45-49	50-54	55-59	60-64	65 & OVER	TOTAL ADULT	UNK
MURDER & NON-NEGLIGENT		140		2					- 1
MANSLAUGHTER	34	19	11	11	4	2	5	242	0
FORCIBLE RAPE	67	41	32	18	7	7	10	603	0
ROBBERY	108	59	21	7	8	3	3	1,509	0
AGGRAVATED ASSAULT	559	364	215	150	74	38	50	5,400	0
BURGLARY	296	160	79	34	15	5	24	4,104	0
LARCENY-THEFT (EXCEPT AUTO)	1,225	808	498	321	195	132	201	16,094	0
AUTO THEFT	99	68	34	14	8	1	8	2,344	0
TOTAL PART I CRIMES	2,388	1,519	890	555	311	188	301	30,296	0

PART II CRIMES	35-39	40-44	45-49	50-54	55-59	60-64	65 & OVER	TOTAL ADULT	UNK
MANSLAUGHTER BY NEGLIGENCE	8	7	2	0	0	1	2	59	0
OTHER ASSAULTS	3,624	2,283	1,339	835	441	301	354	29,761	0
ARSON	12	13	14	5	1	0	6	169	0
FORGERY & COUNTERFEITING	375	282	100	49	22	14	9	3,917	0
FRAUD	4,483	2,794	1,600	796	445	194	301	31,368	0
EMBEZZLEMENT	0	0	0	0	0	0	0	0	0
STOLEN PROPERTY; BUYING, RECEIVING, POSSESSION	265	147	76	43	29	13	19	3,269	0
VANDALISM	288	157	80	47	33	25	51	3,446	0
WEAPONS: CARRYING, POSSESSION, ETC.	210	159	107	52	32	26	27	2,289	0
PROSTITUTION & COMMERCIALIZED VICE	37	15	6	4	2	0	2	639	0
SEX OFFENSES (EXCEPT FORCIBLE RAPE & PROSTITUTION)	179	116	88	61	39	25	56	7,476	0
NARCOTIC DRUG LAWS	1,991	1,213	650	339	201	94	115	18,895	0
GAMBLING	6	4	6	4	3	0	4	115	0
OFFENSES AGAINST FAMILY	995	589	278	106	49	27	20	5,997	0
DRIVING UNDER INFLUENCE	5,383	3,864	2,390	1,456	834	524	510	33,318	0
LIQUOR LAWS	68	53	48	32	25	16	25	3,876	0
DRUNKENNESS	4,254	3,039	1,833	1,098	637	358	494	31,109	0
DISORDERLY CONDUCT	839	584	364	219	148	74	116	8,950	0
ALL OTHER OFFENSES (EXCEPT TRAFFIC)	1,605	1,019	674	388	243	144	190	17,095	0
CURFEW & LOITERING LAWS	3	2	2	0	1	0	0	23	0
RUNAWAYS	0	0	0	0	0	0	0	41	0
TOTAL PART II CRIMES	24,625	16,340	9,657	5,534	3,185	1,836	2,301	201,812	0
TOTAL COINEC	27.012	18 050	10 717		2 400	2021	2 (02	222 100	0

TOTAL CRIMES	27,013	17,859	10,547	6,089	3,496	2,024	2,602	232,108	0
--------------	--------	--------	--------	-------	-------	-------	-------	---------	---

#### 1995 TOTAL ARRESTS BY SEX

(data provided by Administrative Office of the Courts)

		Pl	ERSONS ARRE	STED		
PART I CRIMES	MALE	%	FEMALE	%	UNK	%
MURDER	182	63.64%	16	5.59%	88	30.77%
FORCIBLE RAPE	389	57.63%	3	0.44%	283	41.939
ROBBERY	632	40.70%	69	4.44%	852	54.86%
AGGRAVATED ASSAULT	2,786	46.06%	624	10.32%	2,639	43.639
BURGLARY	2,795	55.41%	313	6.21%	1,936	38.389
LARCENY-THEFT (EXCEPT AUTO)	6,968	40.33%	4,152	24.03%	6,159	35.649
AUTO THEFT	910	32.55%	178	6.37%	1,708	61.099
TOTAL PART I CRIMES	14,662	43.53%	5,355	15.90%	13,665	40.579
PART II CRIMES	MALE	%	FEMALE	%	UNK	%
MANSLAUGHTER BY NEGLIGENCE	37	71.15%	5	9.62%	10	19.23
OTHER ASSAULTS	18,571	59.02%	4,763	15.14%	8,132	25.84
ARSON	115	47.33%	39	16.05%	89	36.63
FORGERY/COUNTERFEITING	1,535	40.08%	917	23.94%	1,378	35.989
FRAUD	12,153	41.66%	11,453	39.26%	5,563	19.079
EMBEZZLEMENT	0	0.00%	0	0.00%	0	0.00
STOLEN PROPERTY; BUYING, RECEIVING, POSSESSION	2,069	63.35%	374	11.45%	823	25.209
VANDALISM	2,357	60.33%	521	13.34%	1,029	26.34
WEAPONS: CARRYING, POSSESSION, ETC.	1,705	66.68%	153	5.98%	699	27.34
PROSTITUTION & COMM, VICE	30	4.97%	113	18.71%	461	76.329
SEX OFFENSES	1,705	21.32%	165	2.06%	6,128	76.62
NARCOTIC DRUG LAWS	4,192	22.15%	698	3.69%	14,037	74.16
GAMBLING	49	42.24%	14	12.07%	53	45.69
OFF. AGAINST FAM/CHILDREN	3,986	69.03%	758	13.13%	1,030	17.84
DRIVING UNDER INFLUENCE	28,763	85.12%	4,560	13.50%	467	1.38
LIQUOR LAWS	2,164	62.45%	437	12.61%	864	24.94
DRUNKENNESS	9,965	32.24%	1,384	4.48%	19,558	63.28
MODDEDI II GOMBILOT		7-2-2-2	2 722	20.720.	4 141	25.11

TOTAL CRIMES	114.595	48.51%	35,957	15.22%	85 672	36.27%
TOTAL PART II CRIMES	99,933	49.34%	30,602	15.11%	72,007	35.55%
RUNAWAYS	3	6.82%	17	38.64%	24	54.55%

47.68%

35.69%

25.00%

2,407

1,824

26.17%

10.59%

0.00%

2,404

9,249

26.14%

53.71%

75.00%

4,385

6,146

3

DISORDERLY CONDUCT

TRAFFIC)

ALL OTHER OFFENSES (EXCEPT

**CURFEW & LOITERING LAWS** 

Percentages reflect the sex of the individual arrested for each offense type.

#### 1996 TOTAL ARRESTS BY SEX

(data provided by Administrative Office of the Courts)

		PERSONS ARRESTED									
PART I CRIMES	MALE	%	FEMALE	%	UNK	%					
MURDER	157	62.80%	16	6.40%	77	30.80%					
FORCIBLE RAPE	380	59.01%	4	0.62%	260	40.37%					
ROBBERY	742	44.86%	66	3.99%	846	51.15%					
AGGRAVATED ASSAULT	2,742	46.83%	598	10.21%	2,515	42.95%					
BURGLARY	3,054	59.35%	327	6.35%	1,765	34.30%					
LARCENY-THEFT (EXCEPT AUTO)	7,578	42.79%	4,286	24.20%	5,846	33.01%					
AUTO THEFT	1,056	38.01%	235	8.46%	1,487	53.53%					
TOTAL PART I CRIMES	15,709	46.15%	5,532	16.25%	12,796	37.59%					

PART II CRIMES	MALE	%	FEMALE	%	UNK	%
MANSLAUGHTER BY NEGLIGENCE	36	60.00%	8	13.33%	16	26.67%
OTHER ASSAULTS	18,703	58.74%	5,308	16.67%	7,829	24.59%
ARSON	140	58.82%	26	10.92%	72	30.25%
FORGERY/COUNTERFEITING	1,618	40.04%	1,015	25.12%	1,408	34.84%
FRAUD	12,745	40.47%	12,546	39.83%	6,204	19.70%
EMBEZZLEMENT	0	0.00%	0	0.00%	0	0.00%
STOLEN PROPERTY; BUYING, RECEIVING, POSSESSION	2,426	63.42%	478	12.50%	921	24.08%
VANDALISM	2,679	62.04%	576	13.34%	1,063	24.62%
WEAPONS: CARRYING, POSSESSION, ETC.	1,599	65.51%	147	6.02%	695	28.47%
PROSTITUTION & COMM. VICE	22	3.42%	151	23.48%	470	73.09%
SEX OFFENSES	1,488	19.27%	186	2.41%	6,049	78.32%
NARCOTIC DRUG LAWS	4,346	22.24%	689	3.53%	14,510	74.24%
GAMBLING	39	33.62%	3	2.59%	74	63.79%
OFF. AGAINST FAM/CHILDREN	4,017	66.66%	812	13.47%	1,197	19.86%
DRIVING UNDER INFLUENCE	28,519	84.47%	4,823	14.29%	419	1.24%
LIQUOR LAWS	2,404	58.75%	526	12.85%	1,162	28.40%
DRUNKENNESS	9,905	31.54%	1,397	4.45%	20,102	64.01%
DISORDERLY CONDUCT	4,635	47.87%	2,528	26.11%	2,520	26.02%
ALL OTHER OFFENSES (EXCEPT TRAFFIC)	6,656	36.17%	1,963	10.67%	9,784	53.17%
CURFEW & LOITERING LAWS	14	58.33%	6	25.00%	4	16.67%
RUNAWAYS	163	26.72%	273	44.75%	174	28.52%
TOTAL PART II CRIMES	102,154	48,58%	33,461	15.91%	74,673	35.51%
TOTAL CRIMES	117,863	48.24%	38,993	15.96%	87,469	35.80%

\*Percentages shown in Total categories are <u>not</u> intended to reflect column totals. Percentages reflect the sex of the individual arrested for each offense type.

# 1995 TOTAL ARRESTS BY RACE

PART I CRIMES	WHITE	BLACK	AMERICAN INDIAN OR ALASKAN NATIVE	ASIAN OR PACIFIC ISLANDER	UNKNOWN
MURDER & NON-NEGLIGENT		100000000000000000000000000000000000000		14-94 T 14-44-4	
MANSLAUGHTER	149	48	0	0	89
FORCIBLE RAPE	288	89	0	0	298
ROBBERY	387	315	1	2	848
AGGRAVATED ASSAULT	2,563	728	0	5	2,753
BURGLARY	2,530	443	0	6	2,065
LARCENY-THEFT (EXCEPT AUTO)	8,927	1,836	11	31	6,474
AUTO THEFT	845	190	1	2	1,758
TOTAL PART I CRIMES	15,689	3,649	13	46	14,285

PART II CRIMES	WHITE	BLACK	AMERICAN INDIAN OR ALASKAN NATIVE	ASIAN OR PACIFIC ISLANDER	UNKNOWN
MANSLAUGHTER BY NEGLIGENCE	39	1	0	0	12
OTHER ASSAULTS	19,606	3,211	9	19	8,621
ARSON	128	15	0	0	100
FORGERY & COUNTERFEITING	1,827	508	3	8	1,484
FRAUD	19,120	3,098	17	30	6,904
EMBEZZLEMENT	0	0	0	0	0
STOLEN PROPERTY: BUYING, RECEIVING, POSSESSION	1,904	464	2	3	893
VANDALISM	2,448	332	1	0	1,126
WEAPONS: CARRYING, POSSESSION, ETC.	1,472	349	1	2	733
PROSTITUTION & COMMERCIAL VICE	121	14	0	7	462
SEX OFFENSES	1,529	187	2	0	6,280
NARCOTIC DRUG LAWS	3,669	1,106	2	2	14,148
GAMBLING	56	6	0	0	54
OFFENSES AGAINST FAMILY	3,871	667	2	3	1,231
DRIVING UNDER INFLUENCE	30,938	2,004	24	58	766
LIQUOR LAWS	2,439	115	0	3	908
DRUNKENNESS	9,970	1,120	13	20	19,784
DISORDERLY CONDUCT	5,504	1,095	4	10	2,583
ALL OTHER OFFENSES (EXCEPT TRAFFIC)	6,305	1,395	5	5	9,509
CURFEW & LOITERING LAWS	2	1	0	0	9
RUNAWAYS	16	_ 1	0	0	27
TOTAL PART II CRIMES	110,964	15,689	85	170	75,634
TOTAL CRIMES	126,653	19,338	98	216	89,919

### 1996 TOTAL ARRESTS BY RACE

PART I CRIMES	WHITE	BLACK	AMERICAN INDIAN OR ALASKAN NATIVE	ASIAN OR PACIFIC ISLANDER	UNKNOWN
MURDER & NON-NEGLIGENT					
MANSLAUGHTER	118	46	0	1	85
FORCIBLE RAPE	269	102	0	3	270
ROBBERY	410	370	0	2	872
AGGRAVATED ASSAULT	2,443	753	4	4	2,651
BURGLARY	2,684	480	1	3	1,978
LARCENY-THEFT (EXCEPT AUTO)	9,386	2,036	3	34	6,251
AUTO THEFT	975	227	1	-1	1,574
TOTAL PART I CRIMES	16,285	4,014	9	48	13,681

PART II CRIMES	WHITE	BLACK	AMERICAN INDIAN OR ALASKAN NATIVE	ASIAN OR PACIFIC ISLANDER	UNKNOWN
MANSLAUGHTER BY NEGLIGENCE	38	3	0	0	19
OTHER ASSAULTS	20,013	3,316	5	32	8,474
ARSON	127	23	0	0	88
FORGERY & COUNTERFEITING	1,995	513	0	7	1,526
FRAUD	20,269	3,418	6	26	7,776
EMBEZZLEMENT	0	0	0	0	0
STOLEN PROPERTY: BUYING, RECEIVING, POSSESSION	2,190	599	1	4	1,031
VANDALISM	2,707	366	1	2	1,242
WEAPONS: CARRYING, POSSESSION, ETC.	1,312	380	0	3	746
PROSTITUTION & COMMERCIAL VICE	133	28	0	5	477
SEX OFFENSES	1,222	229	1	0	6,271
NARCOTIC DRUG LAWS	3,800	1,041	3	2	14,699
GAMBLING	32	9	0	0	75
OFFENSES AGAINST FAMILY	3,841	666	2	9	1,508
DRIVING UNDER INFLUENCE	31,010	1,934	25	54	738
LIQUOR LAWS	2,705	155	0	4	1,228
DRUNKENNESS	9,911	1,075	4	8	20,406
DISORDERLY CONDUCT	5,789	1,174	2	8	2,710
ALL OTHER OFFENSES (EXCEPT TRAFFIC)	6,775	1,493	3	11	10,121
CURFEW & LOITERING LAWS	11	7	0	0	6
RUNAWAYS	334	46	0	0	230
TOTAL PART II CRIMES	114,214	16,475	53	175	79,371
TOTAL CRIMES	130,499	20,489	62	223	93,052

	ADAII	R	ALLEN		ANDERSON	
PART I CRIMES	1995	1996	1995	1996	1995	1996
WURDER & NON-NEG.						
MANSLAUGHTER	0	0	0	0	0	
FORCIBLE RAPE	1	0	5	7	0	
ROBBERY	1	5	1	4	0	(
AGGRAVATED ASSAULT	48	38	18	28	16	13
BURGLARY	30	46	12	20	16	20
LARCENY-THEFT	51	51	37	39	18	36
AUTO THEFT	11	9	7	9	5	10
TOTAL FOR		HE HINDS REAL CO.				1000
PART I CRIMES	142	149	80	107	55	79
PART II CRIMES						
MANSLAUGHTER BY			The second			
NEGLIGENCE NEGLIGENCE	1	1	0	0	1	
OTHER ASSAULTS	165	168	69	106	121	11
ARSON	0	0	2	0	0	1.1
FORGERY &	.0	0	Δ,	0	0	
COUNTERFEITING	31	23	18	19	17	1
RAUD	92	79	62	203	306	42
EMBEZZLEMENT	0	0	0	0	0	42
STOLEN PROPERTY:	- 0	- 0	0	- 0	- 0	
BUYING, RECEIVING,						
POSSESSION	13	21	14	31	8	22
VANDALISM	31	29	16	14	16	13
WEAPONS: CARRYING,						
POSSESSION, ETC.	4	8	7	7	2	
PROSTITUTION &	* 1					
COMMERCIALIZED VICE	0	0	0	0	0	(
SEX OFFENSES (EXCEPT						
RAPE & PROSTITUTION)	6	6	10	13	3	1
NARCOTIC DRUG LAWS	41	38	42	64	36	24
GAMBLING	0	0	0	0	0	
OFFENSES AGAINST	cated	esan.	17-18	Carr	1000	
FAMILY	64	64	14	12	44	40
DRIVING UNDER THE	251					
NFLUENCE	254	227	93	114	140	169
LIQUOR LAWS	38	40	9	12	21	32
DRUNKENNESS	191	193	46	49	75	5(
DISORDERLY CONDUCT	51	61	19	18	12	18
ALL OTHER OFFENSES			776	naa l	10.000	
EXCEPT TRAFFIC)	40	73	43	61	63	53
CURFEW & LOITERING						Carl
LAW VIOLATIONS	0	0	0	0	0	(
RUNAWAYS	1	0	2	1	0	(
TOTAL FOR PART II CRIMES	1,023	1,031	466	724	865	991
		3,000				
TOTAL CRIMES	1,165	1,180	546	831	920	1,070

	BALLAI	RD	BARRI	EN	BATH	
PART I CRIMES	1995	1996	1995	1996	1995	1996
MURDER & NON-NEG.						
MANSLAUGHTER	0	0	1	2	0	
FORCIBLE RAPE	0	3	3	5	0	
ROBBERY	0	0	3	0	0	
AGGRAVATED ASSAULT	15	19	85	80	9	
BURGLARY	9	17	30	30	15	
LARCENY-THEFT	15	23	103	85	16	
AUTO THEFT	3	2	16	11	10	
TOTAL FOR	STATES OF THE PARTY OF	(0.55-82-17)	S Street Services		AS 4 8 4 7 1 7 1	
PART I CRIMES	42	64	241	213	50	
PART II CRIMES						
MANSLAUGHTER BY	T		T			
NEGLIGENCE	0	0	1	0	0	
OTHER ASSAULTS	37	34	249	249	79	5
ARSON	1	1	2	1	0	
FORGERY &	-	-		*		
COUNTERFEITING	4	7	19	34	6	
FRAUD	49	25	862	931	59	4
EMBEZZLEMENT	0	0	0	0	0	
STOLEN PROPERTY:						
BUYING, RECEIVING,						
POSSESSION	9	8	18	23	7	
VANDALISM	3	17	50	70	11	1
WEAPONS: CARRYING,						
POSSESSION, ETC.	3	4	37	29	2	
PROSTITUTION &	et edu	3107		989		
COMMERCIALIZED VICE	0	0	0	0	0	
SEX OFFENSES (EXCEPT	Yan		-			
RAPE & PROSTITUTION)	0	3	21	6	6	
NARCOTIC DRUG LAWS	41	88	175	146	22	2
GAMBLING	0	1	0	2	0	
OFFENSES AGAINST	1.5	26	70	40	11	
FAMILY  DRIVING UNDER THE	15	26	79	48	11	
DRIVING UNDER THE INFLUENCE	118	149	305	333	72	9
LIQUOR LAWS	6	14	73	48	0	
DRUNKENNESS	31	53	352	325	52	5
DISORDERLY CONDUCT	17	15	105	110	18	
	1/	15	105	110	10	
ALL OTHER OFFENSES (EXCEPT TRAFFIC)	40	39	152	157	20	- 2
CURFEW & LOITERING	40	39	132	137	20	
LAW VIOLATIONS	0	0	0	0	0	
RUNAWAYS	0	0	4	16	5	
TOTAL FOR						Chicago de
PART II CRIMES	374	484	. 2,504	2,528	370	38
TOTAL CRIMES	416	540	2746	2741	420	4
TOTAL CRIMES	416	548	2,745	2,741	420	4)

# TOTAL ARRESTS BY COUNTY - ADULT AND JUVENILE (data provided by Administrative Office of the Courts)

	BELL		BOON	E	BOURBON	
PARTICRIMES	1995	1996	1995	1996	1995	1996
WURDER & NON-NEG.						
MANSLAUGHTER	3	3	0	1	0	0
FORCIBLE RAPE	3	4	11	13	2	4
MOBBERY	6	4	29	18	3	16
AGGRAVATED ASSAULT	63	56	63	57	21	35
BURGLARY	28	36	63	49	33	23
LARCENY-THEFT	176	203	653	736	46	46
AUTO THEFT	7	9	23	16	5	5
TOTAL FOR				Carrie Salver		
PART I CRIMES	286	315	842	890	110	129
PART II CRIMES			State of the last			
MANSLAUGHTER BY						
NEGLIGENCE	0	0	2	1	0	0
OTHER ASSAULTS	369	324	339	382	169	211
ARSON	3		0	0	0	0
FORGERY &						
COUNTERFEITING	21	29	74	111	26	32
FRAUD	94	166	1,056	1,358	213	329
EMBEZZLEMENT	0	0	0	0	0	0
STOLEN PROPERTY:						
BUYING, RECEIVING,	7.5				1.0	
POSSESSION	45	46	63	89	18	12
VANDALISM	67	39	43	55	18	20
WEAPONS: CARRYING,			7.0			22
POSSESSION, ETC.	9	8	50	44	11	22
PROSTITUTION & COMMERCIALIZED VICE	0	0	0	0	0	2
EX OFFENSES (EXCEPT		- 0	0	0	0	
RAPE & PROSTITUTION)	6	10	32	45	6	14
VARCOTIC DRUG LAWS	114	158	479	519	231	177
GAMBLING	4	0	0	0	1	2
OFFENSES AGAINST	4	- 0	- 0	- 0	1	
AMILY	14	11	424	467	10	27
ORIVING UNDER THE				107	- 10	
NFLUENCE	589	485	626	644	292	285
IQUOR LAWS	6	11	104	86	18	26
RUNKENNESS	402	432	269	279	84	109
ISORDERLY CONDUCT	132	132	164	166	37	52
LL OTHER OFFENSES				· ·		
EXCEPT TRAFFIC)	151	131	172	188	70	88
URFEW & LOITERING	- 3-			54	1 955	
AW VIOLATIONS	0	0	0	4	0	0
UNAWAYS	1	1	7	7	1	1
OTAL FOR	STATE OF THE PARTY	SECTION			A SECTION AND ADDRESS OF THE PARTY OF THE PA	
ART II CRIMES	2,027	1,988	3,904	4,445	1,205	1,409
OTAL CRIMES	2,313	2,303	4,746	5,335	1,315	1,538
DIAL CREMES	2,313	4,505	4,740	3,333	1,010	1,000

# TOTAL ARRESTS BY COUNTY - ADULT AND JUVENILE (data provided by Administrative Office of the Courts)

	BOYD		BOYL	E	BRACK	EN
PART I CRIMES	1995	1996	1995	1996	1995	1996
MURDER & NON-NEG.						
MANSLAUGHTER	3	1	1	1	1	
FORCIBLE RAPE	5	5	2	0	1	
ROBBERY	11	7	7	2	0	
AGGRAVATED ASSAULT	31	40	39	42	2	
BURGLARY	39	36	36	36	13	
LARCENY-THEFT	207	159	120	132	7	
AUTO THEFT	10	15	12	7	6	
TOTAL FOR						The state of the s
PART I CRIMES	306	263	217	220	30	
PART II CRIMES						13 15 15 15 15 15 15 15 15 15 15 15 15 15
MANSLAUGHTER BY						
NEGLIGENCE	0	0	0	0	0	
OTHER ASSAULTS	198	212	206	277	46	
ARSON	0	4	0	0	0	
FORGERY &		-				
COUNTERFEITING	21	18	38	38	3	
FRAUD	160	221	469	344	21	
EMBEZZLEMENT	0	0	0	0	0	
STOLEN PROPERTY:						
BUYING, RECEIVING,					0.00	
POSSESSION	35	54	13	13	- 3	
VANDALISM	21	26	19	23	10	
WEAPONS: CARRYING,						
POSSESSION, ETC.	18	15	15	10	0	
PROSTITUTION &						
COMMERCIALIZED VICE	0	0	0	0	0	
SEX OFFENSES (EXCEPT						
RAPE & PROSTITUTION)	20	17	11	20	6	
NARCOTIC DRUG LAWS	180	202	81	63	14	
GAMBLING	2	0	8	0	0	
OFFENSES AGAINST	2234	96	1997	78-27		
FAMILY	23	41	68	53	19	
DRIVING UNDER THE	105	200	101	1.77	0.0	
INFLUENCE	435	388	181	177	86	
LIQUOR LAWS	22	23	11	25	23	
DRUNKENNESS	432	403	124	67	24	
DISORDERLY CONDUCT	76	58	92	69	10	
ALL OTHER OFFENSES			74.303		2.1	
(EXCEPT TRAFFIC)	113	137	114	76	24	
CURFEW & LOITERING	0		0		0	
LAW VIOLATIONS	0	1	0	0	0	
RUNAWAYS	0	4	1	4	1	
TOTAL FOR PART II CRIMES	1,756	1,824	1,451	1,259	290	2
TOTAL CRIMES	2,062	2,087	1,668	1,479	320	3

	BREATH	ITT	BRECKINE	RIDGE	BULLIT	T
PART I CRIMES	1995	1996	1995	1996	1995	1996
MURDER & NON-NEG.						
MANSLAUGHTER	2	3	3	2	0	4
FORCIBLE RAPE	1	7	2	1	12	
ROBBERY	1	1	0	0	8	8
GGRAVATED ASSAULT	21	33	19	15	72	5
BURGLARY	14	28	25	21	72	40
LARCENY-THEFT	37	48	43	26	111	89
WTO THEFT	4	6	5	7	15	19
10TAL FOR						
PART I CRIMES	80	126	97	72	290	218
PART II CRIMES						
MANSLAUGHTER BY						
EGLIGENCE	0	1	0	0	1	(
OTHER ASSAULTS	117	222	119	103	366	385
ARSON	1	2	1	4	0	1
FORGERY &						
MUNTERFEITING	3	7	11	24	28	20
RAUD -	40	32	163	187	611	511
EMBEZZLEMENT	0	0	0	0	0	(
STOLEN PROPERTY:						
BUYING, RECEIVING,		22			22	25
POSSESSION	9	23	13	8	33	37
VANDALISM	1	15	23	27	66	43
WEAPONS: CARRYING,					26	2
OSSESSION, ETC.	4	10	3	3	36	25
ROSTITUTION &	0	0				,
COMMERCIALIZED VICE	0	0	0	0	0	(
EX OFFENSES (EXCEPT RAPE & PROSTITUTION)	10	4	5	7	25	23
VARCOTIC DRUG LAWS	43	60	26	31	133	192
GAMBLING		3	0	0	155	192
OFFENSES AGAINST	2	3	0	0	1	
FAMILY	28	42	45	47	125	140
DRIVING UNDER THE	20	42	43	47	123	140
NFLUENCE	214	184	71	83	595	661
LIQUOR LAWS	2	5	8	12	45	65
DRUNKENNESS	73	77	45	52	329	327
DISORDERLY CONDUCT	25	34	20	40	127	120
ALL OTHER OFFENSES	23	34	20	40	127	120
(EXCEPT TRAFFIC)	49	71	45	60	181	159
CURFEW & LOITERING	42	/ 1	40	00	101	133
LAW VIOLATIONS	0	0	0	0	0	- 2
RUNAWAYS	1	1	1	2	2	
TOTAL FOR	1					37 5 3 1
PART II CRIMES	622	793	599	690	2,704	2,718
TOTAL CRIMES	702	919	696	762	2.994	2.936

	BUTLE	R	CALDW	ELL	CALLOWAY	
PART I CRIMES	1995	1996	1995	1996	1995	1996
MURDER & NON-NEG.						
MANSLAUGHTER	1	1	0	0	2	1
FORCIBLE RAPE	2	5	. 4	8	2	. 1
ROBBERY	0	3	1	0	3	10
AGGRAVATED ASSAULT	6	12	16	8	29	37
BURGLARY	19	28	7	8	37	4
LARCENY-THEFT	18	24	59	51	112	91
AUTO THEFT	4	1	1	2	10	10
TOTAL FOR			2000			1
PART I CRIMES	50	74	88	77	195	197
PART II CRIMES				State Manager and the latest		
MANSLAUGHTER BY	7					
NEGLIGENCE	0	0	0	0	1	(
OTHER ASSAULTS	53	47	98	84	231	226
ARSON	0	0	2	2	1	(
FORGERY &	0	- 0	2		1	
COUNTERFEITING	7	4	16	10	44	45
FRAUD	151	65	226	180	342	367
EMBEZZLEMENT	0	0	0	0	0	(
STOLEN PROPERTY:	- 0	- 0	U	- 0	- 0	
BUYING, RECEIVING,						
POSSESSION	4	8	3	10	37	38
VANDALISM	7	8	10	16	8	31
WEAPONS: CARRYING,						
POSSESSION, ETC.	3	5	8	8	16	15
PROSTITUTION &						WATER STREET
COMMERCIALIZED VICE	0	0	0	0	0	. (
SEX OFFENSES (EXCEPT			9-2		160	
RAPE & PROSTITUTION)	10	7	9	6	15	15
NARCOTIC DRUG LAWS	46	38	31	41	76	126
GAMBLING	0	0	0	0	0	(
OFFENSES AGAINST		2007				
FAMILY	21	14	15	22	39	45
DRIVING UNDER THE					2.0	11 11 11 11 11
INFLUENCE	137	108	121	78	262	417
LIQUOR LAWS	14	6	5	0	22	21
DRUNKENNESS	61	56	42	131	135	187
DISORDERLY CONDUCT	10	11	24	33	20	40
ALL OTHER OFFENSES		9.5		92		
(EXCEPT TRAFFIC)	38	27	42	69	72	117
CURFEW & LOITERING						
LAW VIOLATIONS	0	0	0	0	0	(
RUNAWAYS	0	2	1	0	0	2
TOTAL FOR		100	-	(00	1 221	
PART II CRIMES	562	406	. 653	690	1,321	1,692
TOTAL CRIMES	612	480	741	767	1,516	1,889

The second secon	CAMPBI	ELL	CARLIS	SLE	CARROLL	
PART I CRIMES	1995	1996	1995	1996	1995	1996
MURDER & NON-NEG.	127			e .		
MANSLAUGHTER	4	2	0	0	0	2
FORCIBLE RAPE	7	8	0	1	1	
ROBBERY	20	37	0	1	0	
AGGRAVATED ASSAULT	103	83	6	16	15	1
BURGLARY	77	104	9	8	28	2
ARCENY-THEFT	317	362	9	10	33	3
AUTO THEFT	18	15	5	1	1	
OTAL FOR						The same of the sa
PART I CRIMES	546	611	29	37	78	7
ART II CRIMES			Legisland Bridge B			
MANSLAUGHTER BY						
NEGLIGENCE	1	3	0	0	1	
OTHER ASSAULTS	473	551	19	16	110	9
ARSON	6	6	0	1	1	
ORGERY &		V		-	•	
COUNTERFEITING	57	74	7	4	11	1
RAUD	426	587	16	48	152	24
MBEZZLEMENT	0	0	0	0	0	
TOLEN PROPERTY:		-	-	0		
BUYING, RECEIVING,						
OSSESSION	58	106	1	3	8	1
ANDALISM	79	145	25	11	22	1.
VEAPONS: CARRYING,						1 - 1 - 1 -
OSSESSION, ETC.	51	67	4	5	4	
ROSTITUTION &						
OMMERCIALIZED VICE	10	28	0	0	0	
EX OFFENSES (EXCEPT	20070	7.00	444	-		
APE & PROSTITUTION)	31	29	3	1	2	
NARCOTIC DRUG LAWS	539	577	21	36	55	6.
GAMBLING	1	0	0	0	0	
FFENSES AGAINST						
AMILY	135	160	12	12	20	4
RIVING UNDER THE						-
NFLUENCE	666	739	39	42	270	22
IQUOR LAWS	107	150	4	8	11	3
RUNKENNESS	568	554	16	21	146	11
DISORDERLY CONDUCT	272	320	14	21	11	2
ALL OTHER OFFENSES		. 3002.03	2000			
EXCEPT TRAFFIC)	231	281	- 28	15	52	8
URFEW & LOITERING		531	62.1	625	200	
AW VIOLATIONS	1	0	0	0	0	
RUNAWAYS	7	41	0	0	0	
TOTAL FOR						With the state of
PART II CRIMES	3,719	4,418	209	244	876	97
TOTAL CRIMES	4,265	5,029	238	281	954	1,04

# TOTAL ARRESTS BY COUNTY - ADULT AND JUVENILE (data provided by Administrative Office of the Courts)

	CARTE	R	CASE	Y	CHRISTI	AN
PART I CRIMES	1995	1996	1995	1996	1995	1996
MURDER & NON-NEG.						
MANSLAUGHTER	1	0	3	7	8	1
FORCIBLE RAPE	2	2	2	1	17	18
ROBBERY	3	3	0	8	44	55
AGGRAVATED ASSAULT	28	23	14	20	150	164
BURGLARY	25	43	12	40	105	7:
LARCENY-THEFT	40	47	29	35	242	45
AUTO THEFT	13	16	2	15	32	30
TOTAL FOR		10	2	13		
PART I CRIMES	112	134	62	126	598	807
PART II CRIMES		ALMIE THE SERVICE				ED ED ED
MANSLAUGHTER BY						1 - 1 - 1 - 1
NEGLIGENCE	0	1	0	1	0	0
OTHER ASSAULTS	212	194	85	124	621	699
ARSON	2	2	1	2	4	10
FORGERY &						
COUNTERFEITING	9	10	7	5	100	76
FRAUD	88	115	81	101	695	831
EMBEZZLEMENT	0	0	0	0	0	(
STOLEN PROPERTY:						
BUYING, RECEIVING,						
POSSESSION	16	21	2	8	63	78
VANDALISM	26	16	27	30	61	62
WEAPONS: CARRYING,						
POSSESSION, ETC.	17	26	2	6	68	69
PROSTITUTION &	-	1747	12			
COMMERCIALIZED VICE	0	1	0	0	3	1
SEX OFFENSES (EXCEPT		22	7	2	22	25
RAPE & PROSTITUTION)	9	22	7	2	23	25
NARCOTIC DRUG LAWS	108	85	33	48	234	371
GAMBLING	0	- 0	0	0	3	0
OFFENSES AGAINST	20	105	12	22	71	120
FAMILY DRIVING UNDER THE	39	105	13	23	/1	120
INFLUENCE	315	199	134	203	558	692
LIQUOR LAWS	8	3	6	3	32	45
DRUNKENNESS	64	147	100	142	417	475
DISORDERLY CONDUCT	48	34	39	13	147	163
ALL OTHER OFFENSES	48	34	39	15	147	103
(EXCEPT TRAFFIC)	37	58	67	67	241	327
CURFEW & LOITERING	31	50	07	07	271	321
LAW VIOLATIONS	0	0	0	0	0	0
RUNAWAYS	1	6	1	4	5	9
TOTAL FOR						TOTAL STREET,
PART II CRIMES	999	1,045	605	782	3,346	4,053
TOTAL CRIMES	1,111	1,179	667	908	3,944	4,860

ALEXANDRA DE LA COMPANION DE L	CLARI	<b>X</b>	CLAY		CLINTON	
PART I CRIMES	1995	1996	1995	1996	1995	1996
MURDER & NON-NEG.						
MANSLAUGHTER	2	1	6	1	1	0
FORCIBLE RAPE	4	2	3	8	6	6
ROBBERY	5	3	8	9	0	0
AGGRAVATED ASSAULT	52	40	95	98	19	11
BURGLARY	23	49	51	51	25	11
LARCENY-THEFT	107	112	111	101	31	13
AUTO THEFT	12	21	9	8	3	5
TOTAL FOR	12	21	7	8		
PART I CRIMES	205	228	283	276	85	46
PART II CRIMES						100 100 0
MANSLAUGHTER BY						
NEGLIGENCE NEGLIGENCE	2	1	0	0	0	0
OTHER ASSAULTS	207	196	217	231	96	82
ARSON	4	4	1	5	0	2
FORGERY &			1	3	.0	
COUNTERFEITING	29	29	15	21	11	12
FRAUD	281	321	74	86	91	79
EMBEZZLEMENT	0	0	0	0	0	0
STOLEN PROPERTY:	0	0	- 0	- 0	0.	- 0
BUYING, RECEIVING,						
POSSESSION	24	46	38	55	4	11
VANDALISM	33	41	28	51	10	28
WEAPONS: CARRYING,						
POSSESSION, ETC.	13	16	19	10	4	1
PROSTITUTION &						
COMMERCIALIZED VICE	0	0	1	0	0	0
SEX OFFENSES (EXCEPT					The state of	
RAPE & PROSTITUTION)	15	28	7	11	275	10
NARCOTIC DRUG LAWS	85	111	108	115	42	35
GAMBLING	1	0	0	0	0	0
OFFENSES AGAINST						
FAMILY	70	70	100	74	16	8
DRIVING UNDER THE		0000000	0000000	46-00-	140.5725	12122
INFLUENCE	328	364	274	315	210	151
LIQUOR LAWS	19	29	9	18	16	7
DRUNKENNESS	453	609	572	521	229	252
DISORDERLY CONDUCT	73	78	63	55	38	40
ALL OTHER OFFENSES						
(EXCEPT TRAFFIC)	136	174	104	160	59	47
CURFEW & LOITERING						
LAW VIOLATIONS	0	2	0	0	0	0
RUNAWAYS	2	6	0	0	0	0
TOTAL FOR				Carlo Francis	1 101	The Lates
PART II CRIMES	1,775	2,125	. 1,630	1,728	1,101	765
TOTAL CRIMES	1,980	2,353	1,913	2,004	1,186	811

MURDER & NON-NEG, MANSLAUGHTER 0 0 0 2 4 4 4 FORCIBLE RAPE 1 0 0 1 0 1 0 32 ROBBERY 0 0 0 1 0 0 1 0 32 BURGLARY 17 17 21 20 90 90 1 BURGLARY 6 3 10 9 84 LARCENY-THEFT 19 23 26 10 453 43 LATO THEFT 4 2 1 0 0 44 TOTAL FOR PART I CRIMES  MANSLAUGHTER BY NBGLIGENCE 1 0 0 0 0 0 0 0 PART II CRIMES  MANSLAUGHTER BY NBGLIGENCE 1 0 0 0 0 0 0 5 FORGERY & 0 0 0 0 0 5 FORGERY & 0 0 0 0 0 0 0 0 0 0 0 0 0 0 0 0 0 0	THE RESERVE TO STREET	CRITTEN	IDEN	CUMBEI	RLAND	DAVIESS	
MANSLAUGHTER   0   0   2   4   4   FORCIBLE RAPE   1   0   1   0   11   ROBBERY   0   0   0   1   0   32   AGGRAVATED ASSAULT   17   17   21   20   90   1   BURGLARY   6   3   10   9   84   LARCENY-THEFT   19   23   26   10   453   4   AUTO THEFT   4   2   1   0   44   TOTAL FOR   47   45   62   43   718   6    FART I CRIMES   7   7   7   7   7   7    MANSLAUGHTER BY   7   7   7   7   7   7   7   7    MANSLAUGHTER BY   7   7   7   7   7   7   7   7   7	PART I CRIMES	1995	1996	1995	1996	1995	1996
FORCIBLE RAPE    1	MURDER & NON-NEG.						A 4 4 1 1 1 1
ROBBERY 0 0 0 1 0 32 AGGRAVATED ASSAULT 17 17 17 21 20 90 1 1 0 32 AGGRAVATED ASSAULT 17 17 17 21 20 90 1 1 0 32 BURGLARY 6 3 3 10 9 84 1 1 1 1 1 1 1 1 1 1 1 1 1 1 1 1 1 1	MANSLAUGHTER	0	0	2	4	4	
AGGRAVATED ASSAULT  17  18  BURGLARY  6  3  10  9  84  AUTOTHEFT  19  23  26  10  453  4  AUTOTHEFT  4  2  1  0  44  TOTAL FOR PART I CRIMES  MANSLAUGHTER BY NEGLIGENCE  1  0  0  0  0  0  0  0  0  0  0  0  0	FORCIBLE RAPE	1	0	1	0	11	
BURGLARY 6 3 10 9 84 LARCENY-THEFT 19 23 26 10 453 4 AUTO THEFT 4 2 1 0 44  TOTAL FOR PART I CRIMES  MANSLAUGHTER BY MEGLIGENCE 1 0 0 0 0 0 0 0 0 0 0 0 0 0 0 0 0 0 0	ROBBERY	0	0	1	0	32	2
LARCENY-THEFT  19 23 26 10 453 4 AUTO THEFT  4 2 11 0 44 TOTAL POR PART I CRIMES  ### ATHERIT CRIMES  ### ATHERIT CRIMES  ### ATHERIT CRIMES  ### ATHERIT CRIMES  ### ANSLAUGHTER BY NEGLIGENCE  1 0 0 0 0 0 0 0 0 0 0 0 0 0 0 0 0 0 0	AGGRAVATED ASSAULT	17	17	21	20	90	10
LARCENY-THEFT  19 23 26 10 453 4 AUTO THEFT  4 2 11 0 44 TOTAL POR PART I CRIMES  ### ATHERIT CRIMES  ### ATHERIT CRIMES  ### ATHERIT CRIMES  ### ATHERIT CRIMES  ### ANSLAUGHTER BY NEGLIGENCE  1 0 0 0 0 0 0 0 0 0 0 0 0 0 0 0 0 0 0	BURGLARY	6	3	10	9	84	9
AUTOTALFOR PART I CRIMES  MANSLAUGHTER BY NEGLIGENCE  1 0 0 0 0 0 0 0  OTHER ASSAULTS ASSON 0 0 0 0 0 0 0 5  FORGERY & 0 0 0 0 0 0 0 0 5  FORGERY & 0 0 0 0 0 0 0 0 0 0 0 0 0 0 0 0 0 0	LARCENY-THEFT	155.0			10	453	42
TOTAL FOR PART I CRIMES	Contract Con						3
PART I CRIMES		TE WEST THE IT				SENERAL PROPERTY.	- Continue C
MANSLAUGHTER BY NEGLIGENCE	PART I CRIMES	47	45	62	43	718	67
MANSLAUGHTER BY NEGLIGENCE	DADER CIDEREDO						
NEGLIGENCE	9						
OTHER ASSAULTS 53 76 48 59 716 5 ARSON 0 0 0 0 0 5 FORGERY & COUNTERFEITING 9 5 3 2 129 FRAUD 121 99 21 20 1,123 9 FRAUD 121 99 21 20 1,123 9 STOLEN PROPERTY: BUYING, RECEIVING, POSSESSION 5 2 4 0 96 VANDALISM 9 18 12 11 65 WEAPONS: CARRYING, POSSESSION, ETC. 2 1 3 2 2 60 PROSITIUTION & COMMERCIALIZED VICE 0 0 0 0 0 0 0 SEX OFFENSES (EXCEPT RAPE & PROSITIUTION) 2 5 6 1 41 NARCOTIC DRUG LAWS 22 11 21 7 343 2 GAMBLING 0 0 0 0 0 0 0 OFFENSES AGAINST FAMILY 9 4 8 5 130 1 DRIVING UNDER THE INFLUENCE 47 55 65 78 792 6 INFLUENCE 47 55 65 78 792 6 INFLUENCE 47 55 65 528 5 DISORDERLY CONDUCT 33 28 29 32 190 1 ALL OTHER OFFENSES (EXCEPT RAPE & S 2 2 3 2 2 1 2 2 3 265 2 2 CURFEW & LOTHERING LAWS 2 2 1 2 2 3 265 2 CURFEW & LOTHERING LAW VIOLATIONS 0 1 0 0 0 0 0 0 0 0 0 0 0 0 0 0 0 0 0			0	0	0	0	
ARSON 0 0 0 0 0 5 FORGERY & COUNTERFEITING 9 5 3 3 2 129 FRAUD 121 99 21 20 1,123 9 FRAUD 121 99 21 20 1,123 9 FRAUD 0 0 0 0 0 0 0 0 0 STOLEN PROPERTY: BUYING, RECEIVING, POSSESSION 5 2 4 0 96 VANDALISM 9 18 12 11 65 WEAPONS: CARRYING, POSSESSION, ETC. 2 1 3 2 6 60 PROSTITUTION & COMMERCIALIZED VICE 0 0 0 0 0 0 0 0 SEX OFFENSES (EXCEPT RAPE & SECRET 1 1 21 7 343 2 60 SEX OFFENSES (EXCEPT 2 1 1 21 7 343 2 60 FROMERCIALIZED VICE 0 0 0 0 0 0 0 0 0 0 0 0 0 0 0 0 0 0 0	Thursday and the state of the s						55
FORGERY & COUNTERFEITING 9 5 3 2 129 FRAUD 121 99 21 20 1,123 9 EMBEZZLEMENT 0 0 0 0 0 0 0 0 STOLEN PROPERTY: BUYING, RECEIVING, POSSESSION 5 2 4 0 96 VANDALISM 9 18 12 11 65 WEAPONS: CARRYING, POSSESSION, ETC. 2 1 3 2 66 PROSTITUTION & COMMERCIALIZED VICE 0 0 0 0 0 0 0 SEX OFFENSES (EXCEPT RAPE & PROSTITUTION) 2 5 6 1 41 NARCOTIC DRUG LAWS 22 11 21 7 343 2 GAMBLING 0 0 0 0 0 0 0 0 OFFENSES AGAINST FAMILY 9 4 8 5 130 1 DRIVING UNDER THE INFLUENCE 47 55 65 78 792 6 LIQUOR LAWS 2 7 2 6 107 11 DRIVING UNDER THE INFLUENCE 47 55 65 78 792 6 LIQUOR LAWS 2 7 2 6 107 11 DRIVING UNDER THE INFLUENCE 47 55 5 65 78 792 6 LIQUOR LAWS 2 7 2 6 107 11 DRIVING UNDER THE INFLUENCE 47 55 5 65 78 792 6 LIQUOR LAWS 2 190 11 ALL OTHER OFFENSES (EXCEPT RAPE & S 22 21 23 265 22 CURFEW & LOTTERING LAW ON O O O O O O O O O O O O O O O O O O							
COUNTERFEITING		0	0	0	0	3	
FRAUD 121 99 21 20 1,123 95 EMBEZZLEMENT 0 0 0 0 0 0 0 0 STOLEN PROPERTY: BUYING, RECEIVING, POSSESSION 5 2 4 0 96 VANDALISM 9 18 12 11 65 WEAPONS: CARRYING, POSSESSION, ETC. 2 1 3 2 60 PROSTITUTION & COMMERCIALIZED VICE 0 0 0 0 0 0 0 SEX OFFENSES (EXCEPT RAPE & PROSTITUTION) 2 5 6 1 41 NARCOTIC DRUG LAWS 22 11 21 7 343 2 GAMBLING 0 0 0 0 0 0 0 0 OFFENSES AGAINST FAMILY 9 4 8 5 130 1 DRIVING UNDER THE INFLUENCE 47 55 65 78 792 66 ILQUOK LAWS 2 7 2 6 107 11 DRUNKENNESS 28 38 66 55 528 5 DISORDERLY CONDUCT 33 28 29 32 190 1 ALL OTHER OFFENSES (EXCEPT TRAFFIC) 28 32 21 23 265 22 CURFUW & LOITERING 0 0 0 0 0 0 0 0 RUNAWAYS 0 1 0 0 2 0 RUNAWAYS 0 1 0 0 2 0 OFFINION 0 0 0 0 0 0 0 0 0 RUNAWAYS 0 1 0 0 0 0 0 0 0 0 0 RATIFICIAL 0 0 0 0 0 0 0 0 0 0 0 RATIFICATION 0 0 0 0 0 0 0 0 0 RATIFICATION 0 0 0 0 0 0 0 0 0 RUNAWAYS 0 1 0 0 2 0 0 TOTAL FOR		0	-	2	2	120	0
EMBEZZLEMENT         0         0         0         0         0           STOLEN PROPERTY:         BUYING, RECEIVING,         9         18         12         11         65           WANDALISM         9         18         12         11         65           WEAPONS: CARRYING,         POSSESSION, ETC.         2         1         3         2         60           POSSESSION, ETC.         2         1         3         2         60         PROSTITUTION &         0<							93
STOLEN PROPERTY:   BUYING, RECEIVING, POSSESSION   5   2   4   0   96	TOTAL CONTRACTOR						
BUYING, RECEIVING, POSSESSION   5   2   4   0   96	THE CALLS OF THE CONTROL OF THE CALLS	0	0	0	0	0	3
POSSESSION	THE STORY OF THE S						
VANDALISM   9		5	2	4	0	96	8
WEAPONS: CARRYING, POSSESSION, ETC.   2							8
POSSESSION, ETC.   2			10	1.2	11	0.5	
PROSTITUTION &   COMMERCIALIZED VICE   O   O   O   O   O   O   O   O   O		2	1	3	2	60	3
COMMERCIALIZED VICE         0         0         0         0         0           SEX OFFENSES (EXCEPT RAPE & PROSTITUTION)         2         5         6         1         41           NARCOTIC DRUG LAWS         22         11         21         7         343         2           GAMBLING         0         0         0         0         0         0         0           OFFENSES AGAINST FAMILY         9         4         8         5         130         1           PARIVING UNDER THE         1         1         0         0         0         0         0           INFLUENCE         47         55         65         78         792         6         107         1           DRUNKENNESS         28         38         66         55         528         5           DISORDERLY CONDUCT         33         28         29         32         190         1           ALL OTHER OFFENSES (EXCEPT TRAFFIC)         28         32         21         23         265         2           CURFEW & LOITERING LAW VIOLATIONS         0         0         0         0         0         0         0         0           RUNAWAYS	PROSTITUTION &						
RAPE & PROSTITUTION    2   5   6   1   41     NARCOTIC DRUG LAWS   22   11   21   7   343   22     GAMBLING   0   0   0   0   0     OFFENSES AGAINST   FAMILY   9   4   8   5   130   1     DRIVING UNDER THE   INFLUENCE   47   55   65   78   792   6     LIQUOR LAWS   2   7   2   6   107   1     DRUNKENNESS   28   38   66   55   528   5     DISORDERLY CONDUCT   33   28   29   32   190   1     ALL OTHER OFFENSES   (EXCEPT TRAFFIC)   28   32   21   23   265   2     CURFEW & LOITERING   LAW VIOLATIONS   0   0   0   0     LAW VIOLATIONS   0   0   0   0   0     RUNAWAYS   0   1   0   2   0     TOTAL FOR   PART II CRIMES   371   382   309   303   4,590   4,1	COMMERCIALIZED VICE	0	0	0	0	0	_
NARCOTIC DRUG LAWS	SEX OFFENSES (EXCEPT						
GAMBLING 0 0 0 0 0 0 0 0 0 0 0 0 0 0 0 0 0 0 0	RAPE & PROSTITUTION)	2	5	6	1	41	6
OFFENSES AGAINST FAMILY 9 4 8 5 130 1 DRIVING UNDER THE INFLUENCE 47 55 65 78 792 66 LIQUOR LAWS 2 7 2 6 107 1 DRUNKENNESS 28 38 66 55 528 5 DISORDERLY CONDUCT 33 28 29 32 190 1 ALL OTHER OFFENSES (EXCEPT TRAFFIC) 28 32 21 23 265 2 CURFEW & LOITERING LAW VIOLATIONS 0 0 0 0 0 0 RUNAWAYS 0 1 0 2 0  TOTAL FOR PART II CRIMES 371 382 309 303 4,590 4,1	NARCOTIC DRUG LAWS	22	11	21	7	343	28
FAMILY   9	GAMBLING	0	0	0	0	0	
DRIVING UNDER THE   INFLUENCE	OFFENSES AGAINST						11 - 6-11
INFLUENCE	FAMILY	9	4	8	5	130	12
LIQUOR LAWS   2   7   2   6   107   1	DRIVING UNDER THE	5000	Can amore	27.0	James .	6-14-0-7-6-4	
DRUNKENNESS         28         38         66         55         528         5           DISORDERLY CONDUCT         33         28         29         32         190         1           ALL OTHER OFFENSES         (EXCEPT TRAFFIC)         28         32         21         23         265         2           CURFEW & LOITERING         0	INFLUENCE		55				66
DISORDERLY CONDUCT 33 28 29 32 190 1  ALL OTHER OFFENSES (EXCEPT TRAFFIC) 28 32 21 23 265 2  CURFEW & LOITERING LAW VIOLATIONS 0 0 0 0 0 0  RUNAWAYS 0 1 0 2 0  TOTAL FOR PART II CRIMES 371 382 309 303 4,590 4,1	1 2			2		107	15
ALL OTHER OFFENSES (EXCEPT TRAFFIC)  28  32  21  23  265  2  CURFEW & LOITERING LAW VIOLATIONS  0  0  0  0  0  0  0  TOTAL FOR PART II CRIMES  371  382  309  303  4,590  4,1	DRUNKENNESS					528	51
(EXCEPT TRAFFIC)         28         32         21         23         265         2           CURFEW & LOITERING LAW VIOLATIONS         0         0         0         0         0         0         0           RUNAWAYS         0         1         0         2         0	DISORDERLY CONDUCT	33	28	29	32	190	19
CURFEW & LOITERING         0         0         0         0         0           LAW VIOLATIONS         0         0         0         0         0           RUNAWAYS         0         1         0         2         0           TOTAL FOR PART II CRIMES         371         382         309         303         4,590         4,1	ALL OTHER OFFENSES						
LAW VIOLATIONS         0         0         0         0           RUNAWAYS         0         1         0         2         0           TOTAL FOR PART II CRIMES         371         382         309         303         4,590         4,1	( EXCEPT TRAFFIC)	28	32	21	23	265	27
RUNAWAYS 0 1 0 2 0  TOTAL FOR PART II CRIMES 371 382 309 303 4,590 4,1	CURFEW & LOITERING	200	100		P200	722	
TOTAL FOR PART II CRIMES 371 382 309 303 4,590 4,1							
PART II CRIMES 371 382 309 303 4,590 4,1		0	1	0	2	0	3
TOTAL CDIMES 419 427 274 244 5 200 427	TOTAL FOR PART II CRIMES	371	382	309	303	4,590	4,10
	TOTAL CRIMES	440	10-1	251	247	# 200	4,78

	EDMONS	SON	ELLIO	TT	ESTILL	
PART I CRIMES	1995	1996	1995	1996	1995	1996
MURDER & NON-NEG.				2		
MANSLAUGHTER	1	0	1	2	0	1
FORCIBLE RAPE	0	1	1	0	0	2
ROBBERY	0	0	1	0	2	1
AGGRAVATED ASSAULT	19	12	8	4	27	14
BURGLARY	20	13	4	3	37	32
LARCENY-THEFT	22	14	9	4	34	32
AUTO THEFT	4	4	2	4	7	11
TOTAL FOR PART I CRIMES	66	44	26	17	107	93
PART II CRIMES						
MANSLAUGHTER BY				T		
NEGLIGENCE	0	0	0	0	0	0
OTHER ASSAULTS	43	67	43	53	95	102
ARSON	. 1	0	0	1	1	4
FORGERY &						
COUNTERFEITING	2	6	4	2	3	25
FRAUD	17	34	12	17	84	94
EMBEZZLEMENT	0	0	0	0	0	0
STOLEN PROPERTY: BUYING, RECEIVING,						
POSSESSION	7	5	. 6	6	4	16
VANDALISM	5	14	9	3	13	20
WEAPONS: CARRYING,						
POSSESSION, ETC.	7	8	0	6	8	6
PROSTITUTION &						
COMMERCIALIZED VICE	0	0	0	0	0	0
SEX OFFENSES (EXCEPT RAPE & PROSTITUTION)	2	2	2	1	2	14
NARCOTIC DRUG LAWS	16	39	18	38	68	49
GAMBLING	0	0	0	0	0	0
OFFENSES AGAINST FAMILY	21	15	9	7	3	6
DRIVING UNDER THE						
NFLUENCE	67	79	39	57	137	150
LIQUOR LAWS	7	16	18	5	6	7
DRUNKENNESS	14	28	75	54	151	219
DISORDERLY CONDUCT	16	10	4	10	45	50
ALL OTHER OFFENSES						
EXCEPT TRAFFIC)	16	24	24	31	50	75
CURFEW & LOITERING						
LAW VIOLATIONS	0	0	0	0	0	0
RUNAWAYS	0	1	0	0	0	5
OTAL FOR PART II CRIMES	241	348	263	291	670	842
TOTAL CRIMES	307	392	289	308	777	935

(data provided by Administrative Office of the Courts)

April Hills Comment	FAYET	TE	FLEMI	NG	FLOYD	
PART I CRIMES	1995	1996	1995	1996	1995	1996
MURDER & NON-NEG.						
MANSLAUGHTER	16	18	1	0	0	
FORCIBLE RAPE	62	64	0	1	10	
ROBBERY	149	170	0	0	0	
AGGRAVATED ASSAULT	283	344	8	7	150	86
BURGLARY	381	384	14	6	23	1
LARCENY-THEFT	1,612	1,744	11	11	99	153
AUTO THEFT	122	132	7	2	23	2:
TOTAL FOR		HOLE ENGLAND				WER TO SEE
PART I CRIMES	2,625	2,856	41	27	305	28-
PART II CRIMES						
MANSLAUGHTER BY						
NEGLIGENCE	5	1	0	2	0	
OTHER ASSAULTS	2,164	2,230	69	54	471	460
ARSON	19	13	1	0	8	100
FORGERY &						1 1 1 1 1 1
COUNTERFEITING	328	382	2	5	42	24
FRAUD	1,901	1,720	38	71	152	132
EMBEZZLEMENT	0	0	0	0	0	(
STOLEN PROPERTY:						-avilla 6
BUYING, RECEIVING,	Chr. and Co.	1-21-22			2000	
POSSESSION	274	320.	4	3	22	- 11
VANDALISM	275	249	12	8	49	52
WEAPONS: CARRYING,		550 55	9			
POSSESSION, ETC.	288	226	4	4	11	7
PROSTITUTION &	122	4.0				
COMMERCIALIZED VICE	71	48	0	0	0	
SEX OFFENSES (EXCEPT RAPE & PROSTITUTION)	128	117	4	6	13	15
NARCOTIC DRUG LAWS	1,653	1,397	35	30	129	106
GAMBLING	1,033	7	0	0	0	100
OFFENSES AGAINST	1	- /-	- 0	0	- 0	0
FAMILY	646	567	7	11	32	31
DRIVING UNDER THE	010	507		- 11	52	
INFLUENCE	2,847	2,670	80	65	743	570
LIQUOR LAWS	236	349	11	12	32	20
DRUNKENNESS	4,433	4,751	41	48	599	734
DISORDERLY CONDUCT	736	857	14	15	188	157
ALL OTHER OFFENSES	,50	007	1.1		100	201
(EXCEPT TRAFFIC)	1,566	1,514	27	16	187	204
CURFEW & LOITERING			7,5-77.0			
LAW VIOLATIONS	1	7	0	0	0	(
RUNAWAYS	0	101	0	1	0	
TOTAL FOR			25 10 10 10	24 14 17 8 17 18 1	ALLA STATE OF	
PART II CRIMES	17,572	17,526	349	351	2,678	2,533
TOTAL CRIMES	20,197	20,382	390	378	2,983	2,817

THE PLANT OF THE PARTY OF	FRANKI	IN	FULTO	N	GALLATIN	
PART I CRIMES	1995	1996	1995	1996	1995	1996
MURDER & NON-NEG.						
MANSLAUGHTER	4	6	1	1	0	2
FORCIBLE RAPE	6	16	5	1	0	1
ROBBERY	13	14	2	6	0	0
AGGRAVATED ASSAULT	95	104	13	29	16	20
BURGLARY	41	74	23	14	16	14
LARCENY-THEFT	188	147	38	53	13	16
AUTO THEFT	19	30	5	2	7	7
TOTAL FOR					THE RESIDENCE OF	
PART I CRIMES	366	391	87	106	52	60
PART II CRIMES			12 S 2 1 1 1 1 1 1 1 1 1 1 1 1 1 1 1 1 1		No California	NO STORY
MANSLAUGHTER BY						
NEGLIGENCE	0	0	0	0	0	0
OTHER ASSAULTS	404	457	97	94	55	77
ARSON	1	4	1	3	0	0
FORGERY &			-	-		
COUNTERFEITING	30	68	12	16	0	2
FRAUD	741	797	238	200	28	59
EMBEZZLEMENT	0	0	0	0	0	0
STOLEN PROPERTY:						
BUYING, RECEIVING,						
POSSESSION	32	37	14	12	4	24
VANDALISM	66	62	15	5	9	14
WEAPONS: CARRYING,					1.5	
POSSESSION, ETC.	18	28	14	5	1	1
PROSTITUTION &						
COMMERCIALIZED VICE	0	0	0	0	0	0
SEX OFFENSES (EXCEPT						
RAPE & PROSTITUTION)	23	27	7	3	2	4
NARCOTIC DRUG LAWS	230	263	108	110	20	24
GAMBLING	3	0	1	0	1	1
0FFENSES AGAINST						
FAMILY	99	91	15	12	67	70
DRIVING UNDER THE	706	642	102	162	144	100
INFLUENCE HOUGH LAWS		643	192	162	144	- 100
LIQUOR LAWS	41	65	37	25	3	4
DRUNKENNESS	399	511	144	115	38	39
DISORDERLY CONDUCT	171	187	40	42	12	17
ALL OTHER OFFENSES	226	201	15	50	**	11
(EXCEPT TRAFFIC)	226	291	45	53	11	11
CURFEW & LOITERING LAW VIOLATIONS		1	0	10	0	0
RUNAWAYS	0	1	0	1	- 0	0
TOTAL FOR	0	21	0	1	. 0	0
PART II CRIMES	3,190	3,553	980	859	395	447
IARTH CRIMES	3,190	34333	900	039	393	44/
TOTAL CRIMES	3,556	3,944	1,067	965	447	507

	GARRARD		GRAN	P	GRAVES	
PART I CRIMES	1995	1996	1995	1996	1995	1996
MURDER & NON-NEG.						
MANSLAUGHTER	3	0	1	0	0	2
FORCIBLE RAPE	5	2	0	0	4	10
ROBBERY	2	2	0	1	14	9
AGGRAVATED ASSAULT	28	15	14	15	33	41
BURGLARY	15	21	31	36	34	44
LARCENY-THEFT	22	29	59	39	102	87
AUTO THEFT	7	8	11	5	8	17
TOTAL FOR			7.	EAST SERVICE		
PART I CRIMES	82	77	116	96	195	210
PART II CRIMES	1217-1111					
MANSLAUGHTER BY						
NEGLIGENCE	1	1	0	0	2	2
OTHER ASSAULTS	88	65	108	153	229	247
ARSON	0	1	4	0	1	2
FORGERY &					-	
COUNTERFEITING	11	17	9	23	28	25
FRAUD	65	77	189	252	295	318
EMBEZZLEMENT	0	0	0	0	0	- 0
STOLEN PROPERTY:	-			0		
BUYING, RECEIVING,						
POSSESSION	10	6	24	34	31	30
VANDALISM	15	25	16	20	19	33
WEAPONS: CARRYING,						
POSSESSION, ETC.	3	3	19	18	13	23
PROSTITUTION &						SIG INTERN
COMMERCIALIZED VICE	0	0	0	0	0	0
SEX OFFENSES (EXCEPT						
RAPE & PROSTITUTION)	5	5	4	4	15	20
NARCOTIC DRUG LAWS	31	37	114	89	98	84
GAMBLING	0	0	0	0	1	0
OFFENSES AGAINST	6-20		- 24		10.774	
FAMILY	10	14	133	169	55	59
DRIVING UNDER THE	106	0.6	227	255	274	UEW
INFLUENCE	106	96	227	255	374	315
LIQUOR LAWS	2	3	16	9	16	11
DRUNKENNESS	49	43	21	68	199	209
DISORDERLY CONDUCT	12	14	39	37	61	32
ALL OTHER OFFENSES			1999	9.2	7,02	
(EXCEPT TRAFFIC)	22	28	54	65	132	124
CURFEW & LOITERING	0			0		
LAW VIOLATIONS	0	0	0	0	0	0
RUNAWAYS	0	3	0	3	0	2
TOTAL FOR PART II CRIMES	430	438	977	1,199	1,569	1,536
TOTAL CRIMES	512	FIE	1.002	1 205	170	
TOTAL CRIMES	512	515	1,093	1,295	1,764	1,746

THE RESERVE AND THE PARTY OF TH	GRAYS	ON	GREE	N	GREENUP	
PART I CRIMES	1995	1996	1995	1996	1995	1996
MURDER & NON-NEG.						to a different
MANSLAUGHTER	3	3	1	0	0	
FORCIBLE RAPE	9	3	2	0	1	1
ROBBERY	3	5	0	0	1	2
AGGRAVATED ASSAULT	38	38	9	13	23	28
BURGLARY	19	24	10	14	44	32
LARCENY-THEFT	75	66	22	14	127	89
AUTO THEFT	8	10	4	11	21	13
TOTAL FOR	0	10	7	11	21	
PART I CRIMES	155	149	48	52	217	165
PART II CRIMES	100 100 100 100					
MANSLAUGHTER BY						THE REPORT OF STREET
NEGLIGENCE	0	2	0	0	0	0
OTHER ASSAULTS	172	178	52	48	195	244
ARSON	0	0	1	0	0	0
FORGERY &						T 17 7 51 7
COUNTERFEITING	21	20	10	26	7	12
FRAUD	389	470	203	143	101	118
EMBEZZLEMENT	0	0	0	0	0	0
STOLEN PROPERTY:						
BUYING, RECEIVING,	379242	223				
POSSESSION	17	7	21	10	46	21
VANDALISM	20	36	12	30	21	31
WEAPONS: CARRYING,						
POSSESSION, ETC.	9	6	3	2	14	8
PROSTITUTION &						olimina e 1
COMMERCIALIZED VICE	0	0	0	0	0	0
SEX OFFENSES (EXCEPT	2.5	9.2	44	2		
RAPE & PROSTITUTION)	25	11	11	1	19	9
NARCOTIC DRUG LAWS	51	31	12	21	137	125
GAMBLING	0	0	0	0	0	1
0FFENSES AGAINST	9342					
FAMILY	63	53	5	8	51	50
DRIVING UNDER THE	1.77	1.00	40	21	272	207
NFLUENCE TO THE PROPERTY OF TH	167	168	42	31	273	287
LIQUOR LAWS	4	1	0	2	2	3
DRUNKENNESS	121	95	45	23	146	182
DISORDERLY CONDUCT	74	67	19	20	63	90
ALL OTHER OFFENSES					- 400	100
(EXCEPT TRAFFIC)	80	58	37	22	133	105
CURFEW & LOITERING						
LAW VIOLATIONS	0	0	0	0	0	0
RUNAWAYS	0	4	0	3	0	4
TOTAL FOR PART II CRIMES	1,213	1,207	473	390	1,208	1,290
TOTAL CRIMES	1,368	1,356	521	442	1,425	1,455

	HANCO	CK	HARDI	N	HARLAN	
PART I CRIMES	1995	1996	1995	1996	1995	1996
MURDER & NON-NEG.						
MANSLAUGHTER	0	1	2	3	3	1
FORCIBLE RAPE	0	1	12	14	9	6
ROBBERY	0	0	18	20	15	2
AGGRAVATED ASSAULT	4	11	145	128	79	46
BURGLARY	8	2	79	111	52	43
LARCENY-THEFT	11	7	282	300	179	130
AUTO THEFT	2	1	20	36	18	26
TOTAL FOR PART I CRIMES	25	23	558	612	355	254
PART II CRIMES						
MANSLAUGHTER BY		T				ELICITED IN
NEGLIGENCE	0	0	0	0	0	0
OTHER ASSAULTS	42	38	477	395	505	505
ARSON	2	0	0	8	9	0
FORGERY &						
COUNTERFEITING	5	3	50	47	48	45
FRAUD	36	66	890	1,098	339	318
EMBEZZLEMENT	0	0	0	0	0	0
STOLEN PROPERTY:						
BUYING, RECEIVING,	1928		2.5	2-9		
POSSESSION	3	9	34	74	33	17
VANDALISM	11	2	29	67	53	66
WEAPONS: CARRYING,						
POSSESSION, ETC.	2	2	40	42	23	17
PROSTITUTION &	0		0	1	1	0
COMMERCIALIZED VICE	0	0	0	1	1	0
SEX OFFENSES (EXCEPT RAPE & PROSTITUTION)	5	6	26	29	20	0
NARCOTIC DRUG LAWS	5	13	139	224	152	273
GAMBLING	0	0	0	0	0	0
OFFENSES AGAINST	0	0	0	0	0	0
FAMILY	17	24	44	53	110	65
DRIVING UNDER THE					8.07	
INFLUENCE	. 41	37	621	703	541	523
LIQUOR LAWS	9	6	14	13	38	52
DRUNKENNESS	8	7	63	67	519	563
DISORDERLY CONDUCT	9	9	35	44	118	89
ALL OTHER OFFENSES						Transfer LV
(EXCEPT TRAFFIC)	7	7	123	164	147	107
CURFEW & LOITERING				-		I I Alkal G
LAW VIOLATIONS	0	0	0	0	0	0
RUNAWAYS	0	1	0	20	0	4
TOTAL FOR	OWNERS OF STREET					
PART II CRIMES	202	230	2,585	3,049	2,656	2,653
TOTAL CRIMES	227	253	3,143	3,661	3,011	2,907

	HARRIS	ON	HART		HENDERSON		
PART I CRIMES	1995	1996	1995	1996	1995	1996	
MURDER & NON-NEG.							
MANSLAUGHTER	1	1	4	2	2	1	
FORCIBLE RAPE	1	0	1	3	7	4	
ROBBERY	1	1	1	0	12	16	
AGGRAVATED ASSAULT	21	32	18	19	61	63	
BURGLARY	19	8	15	17	74	81	
LARCENY-THEFT	28	32	22	27	262	379	
AUTO THEFT	4	5	7	10	34	26	
TOTAL FOR					Parallel Control		
PART I CRIMES	75	79	68	78	452	570	
PART II CRIMES						12 11 17	
MANSLAUGHTER BY							
NEGLIGENCE	0	1	0	0	0	1	
OTHER ASSAULTS	115	109	113	82	589	599	
ARSON	0	1	5	1	4	3	
FORGERY &		-	-				
COUNTERFEITING	19	13	10	15	49	60	
FRAUD	178	156	228	214	835	1,007	
EMBEZZLEMENT	0	0	0	0	0	0	
STOLEN PROPERTY:							
BUYING, RECEIVING,							
POSSESSION	8	8	11	12	47	78	
VANDALISM	10	6	20	17	60	85	
WEAPONS: CARRYING,							
POSSESSION, ETC.	9	14	7	4	41	37	
PROSTITUTION &	43	1425	1921		123		
COMMERCIALIZED VICE	0	0	0	0	0	0	
SEX OFFENSES (EXCEPT		-		-	20	22	
RAPE & PROSTITUTION)	11	5	8	6	29	22	
NARCOTIC DRUG LAWS	69	78	26	31	229	202	
GAMBLING	4	0	0	0	0	8	
OFFENSES AGAINST	1.4	16	26	20	60	103	
FAMILY DRIVING UNDER THE	14	16	26	30	68	103	
INFLUENCE INFLUENCE	179	229	143	181	419	483	
LIQUOR LAWS	20	22	6	5	41	51	
DRUNKENNESS	135	178	35	113	342	280	
DISORDERLY CONDUCT	36	26	42	20	170	165	
Management of the Control of the Con	30	20	42	20	170	103	
ALL OTHER OFFENSES (EXCEPT TRAFFIC)	47	60	41	26	243	282	
CURFEW & LOITERING	41	00	41	20	243	202	
LAW VIOLATIONS	0	0	0	0	0	0	
RUNAWAYS	0	2	0	0	0	1	
TOTAL FOR						NAME OF THE OWNER, WHEN THE OW	
PART II CRIMES	854	924	721	757	3,166	3,467	
TOTAL CRIMES	929	1,003	789	835	3,618	4,037	

	HENRY		HICKMAN		HOPKINS	
PART I CRIMES	1995	1996	1995	1996	1995	1996
MURDER & NON-NEG.						
MANSLAUGHTER	6	2	0	0	2	(
FORCIBLE RAPE	8	3	1	1	4	3
ROBBERY	2	5	0	0	5	18
AGGRAVATED ASSAULT	16	9	8	3	43	37
BURGLARY	20	18	10	5	53	47
LARCENY-THEFT	20	13	20	14	132	175
AUTO THEFT	9	8	0	0	20	14
TOTAL FOR				KIND BY	NAME OF THE OWNER, THE	LES SECTIONS
PART I CRIMES	81	58	39	23	259	294
PART II CRIMES						
MANSLAUGHTER BY						
NEGLIGENCE	1	0	1	0	1	0
OTHER ASSAULTS	107	93	48	25	524	551
ARSON	0	0	1	0	5	2
FORGERY &						
COUNTERFEITING	31	21	10	3	52	53
FRAUD	457	331	26	24	594	594
EMBEZZLEMENT	0	0	0	0	0	0
STOLEN PROPERTY:						
BUYING, RECEIVING,						
POSSESSION	10	13	1	1	44	56
VANDALISM	16	8	6	10	38	56
WEAPONS: CARRYING,						-174
POSSESSION, ETC.	9	8	6	4	29	29
PROSTITUTION &						
COMMERCIALIZED VICE	0	0	0	0	0	0
SEX OFFENSES (EXCEPT				2	10	2/
RAPE & PROSTITUTION)	14	6	1	2	40	26
NARCOTIC DRUG LAWS	71	111	28	15	289	287
GAMBLING	0	0	0	0	0	2
OFFENSES AGAINST	26	5.1		10	46	0.0
FAMILY	36	54	9	10	46	88
DRIVING UNDER THE INFLUENCE	221	223	50	33	513	482
LIQUOR LAWS	31	30	6	23	62	55
DRUNKENNESS	83	77	12	19	333	324
DISORDERLY CONDUCT		22				75
ALL OTHER OFFENSES	24	22	14	15	119	/3
(EXCEPT TRAFFIC)	. 35	29	28	33	169	188
CURFEW & LOITERING	33	49	40	33	109	100
LAW VIOLATIONS	0	0	0	0	0	0
RUNAWAYS	0	0	0	0	0	1
TOTAL FOR					Ex SOBERE SI	A STATE OF THE REAL PROPERTY.
PART II CRIMES	1,146	1,026	247	217	2,858	2,869

	JACKSO	ON	JEFFERSON		JESSAMINE	
PART I CRIMES	1995	1996	1995	1996	1995	1996
MURDER & NON-NEG.					1.0	
MANSLAUGHTER	2	4	54	53	1	1
FORCIBLE RAPE	4	1	189	173	4	8
ROBBERY	2	0	810	844	13	9
AGGRAVATED ASSAULT	30	39	1,577	1,479	37	30
BURGLARY	21	18	1,283	1,246	50	52
LARCENY-THEFT	21	17	5,416	5,189	96	129
AUTO THEFT	4	6	1,573	1,388	22	19
TOTAL FOR						
PART I CRIMES	84	85	10,902	10,372	223	248
PART II CRIMES						
MANSLAUGHTER BY	T		1	<del>-</del>		
NEGLIGENCE	0	0	5	11	1	0
0THER ASSAULTS	109	109	5,267	5,158	342	330
ARSON	0	5	42	25	0	3
FORGERY &	0	3	72	23	- 0	
COUNTERFEITING	0	12	1,011	986	17	25
FRAUD	31	22	1,298	1,198	97	157
EMBEZZLEMENT	0	0	0	0	0	0
STOLEN PROPERTY:	0	- 0	- 0	- 0	- 0	
BUYING, RECEIVING,						
POSSESSION	14	20	621	606	35	41
VANDALISM	20	16	662	592	25	31
WEAPONS: CARRYING,						
POSSESSION, ETC.	8	8	714	702	6	15
PROSTITUTION &						
COMMERCIALIZED VICE	0	0	473	465	0	0
SEX OFFENSES (EXCEPT						
RAPE & PROSTITUTION)	2	2	6,292	6,235	15	19
NARCOTIC DRUG LAWS	64	79	5,658	5,424	52	50
GAMBLING	0	0	37	67	0	1
OFFENSES AGAINST	200	-	27.543	2000	923	
FAMILY	39	23	387	462	71	76
DRIVING UNDER THE	120		220		201	232
INFLUENCE	139	150	320	244	304	311
LIQUOR LAWS	7	8	642	930	10	14
DRUNKENNESS	136	158	2,658	2,273	232	259
DISORDERLY CONDUCT	29	19	1,884	1,900	60	65
ALL OTHER OFFENSES	0.00		W 277/21	V20 (20/200)	0.619	
(EXCEPT TRAFFIC)	45	83	5,548	5,301	64	124
CURFEW & LOITERING			10			
LAW VIOLATIONS	0	0	10	5	0	0
RUNAWAYS	0	0	0	0	0	6
TOTAL FOR PART II CRIMES	643	714	33,529	32,584	1,331	1,527
	010	7.14	55(527	52,004	A36/6/A	13021
TOTAL CRIMES	727	799	44,431	42,956	1,554	1,775

<sup>\*</sup> Due to an AOC computer problem, no juvenile data is available for Jefferson County.

	JOHNSO	ON	KENTON		KNOTT	
PART I CRIMES	1995	1996	1995	1996	1995	1996
MURDER & NON-NEG.						- 5, 1154
MANSLAUGHTER	2	0	7	4	2	4
FORCIBLE RAPE	2	4	21	10	2	2
ROBBERY	1	3	56	40	1	1
AGGRAVATED ASSAULT	14	25	145	133	46	55
BURGLARY	13	15	137	147	7	13
LARCENY-THEFT	113	119	470	451	40	26
AUTO THEFT	7	6	19	38	12	8
TOTAL FOR				50	12	
PART I CRIMES	152	172	855	823	110	109
PART II CRIMES						
MANSLAUGHTER BY						
NEGLIGENCE	0	1	1	0	0	1
OTHER ASSAULTS	135	163	1,192	1,081	229	246
ARSON	2	0	12	21	2	(
FORGERY &						A COLUMN
COUNTERFEITING	12	15	68	65	7	8
FRAUD	77	58	1,163	1,434	41	49
EMBEZZLEMENT	0	0	0	0	0	0
STOLEN PROPERTY:	-	-				
BUYING, RECEIVING,					1 1	
POSSESSION	8	26	120	163	10	7
VANDALISM	24	31	119	158	22	25
WEAPONS: CARRYING,						
POSSESSION, ETC.	5	2	70	69	1	7
PROSTITUTION &					100	
COMMERCIALIZED VICE	0	0	36	65	0	0
SEX OFFENSES (EXCEPT				200		
RAPE & PROSTITUTION)	7	9	46	42	4	5
NARCOTIC DRUG LAWS	27	38	556	715	35	68
GAMBLING	0	0	0	0	0	0
OFFENSES AGAINST					10,124	
FAMILY	2	15	300	223	8	- 11
DRIVING UNDER THE						100
INFLUENCE	233	230	1,215	1,393	175	190
LIQUOR LAWS	3	1	123	185	7	6
DRUNKENNESS	250	277	1,730	1,685	295	237
DISORDERLY CONDUCT	42	27	399	500	39	50
ALL OTHER OFFENSES			2525	120.51		
( EXCEPT TRAFFIC)	78	87	598	793	43	43
CURFEW & LOITERING				50		
LAW VIOLATIONS	0	0	0	1	0	0
RUNAWAYS	0	9	0	36	0	1
TOTAL FOR		200		3		THE REST
PART II CRIMES	905	989	7,748	8,629	918	954
TOTAL CRIMES	1,057	1,161	8,603	9,452	1,028	1,063

	KNOX		LARI	JE	LAUF	REL
PART I CRIMES	1995	1996	1995	1996	1995	1996
MURDER & NON-NEG.				2-1	9119	
MANSLAUGHTER	5	4	2	0	6	2
FORCIBLE RAPE	6	4	2	-5	8	6
ROBBERY	2	7	6	6	12	8
AGGRAVATED ASSAULT	63	54	15	7	66	73
BURGLARY	46	56	12	10	67	70
LARCENY-THEFT	141	156	24	16	338	367
AUTO THEFT	14	20	8	3	26	39
TOTAL FOR PART I CRIMES	277	301	69	47	523	565
PART II CRIMES						
MANSLAUGHTER BY						
NEGLIGENCE	0	1	0	1	2	3
OTHER ASSAULTS	461	455	95	69	445	516
ARSON	4	1	3	0	4	4
FORGERY &	810.400	(Section )	- A244	1,04.00	2022	
COUNTERFEITING	24	23	13	10	50	32
FRAUD	73	128	129	127	200	195
EMBEZZLEMENT	0	0	0	0	0	0
STOLEN PROPERTY:						
BUYING, RECEIVING,	33	48	2	4	57	42
POSSESSION	200000	5/40/1	2	4	23,8	
VANDALISM	52	49	13	25	41	57
WEAPONS: CARRYING, POSSESSION, ETC.	21	29	17	6	21	23
PROSTITUTION &	21	29	17	6	21	23
COMMERCIALIZED VICE	0	0	0	0	5	22
SEX OFFENSES (EXCEPT	- 0	-	0	0	5	
RAPE & PROSTITUTION)	8	9	5	6	18	24
NARCOTIC DRUG LAWS	125	105	48	45	253	232
GAMBLING	5	0	0	0	1	0
OFFENSES AGAINST						
FAMILY	44	36	42	22	60	54
DRIVING UNDER THE						-0.11
INFLUENCE	352	447	113	101	686	521
LIQUOR LAWS	19	26	16	22	66	44
DRUNKENNESS	189	278	87	61	381	300
DISORDERLY CONDUCT	55	69	19	9	41	59
ALL OTHER OFFENSES						
(EXCEPT TRAFFIC)	143	155	42	33	157	136
CURFEW & LOITERING	Te3	-85	27.1	30		
LAW VIOLATIONS	0	0	0	0	0	0
RUNAWAYS	0	7	0	0	0	6
TOTAL FOR	2 766	1 2 2 2 2 2			- P - 100	
PART II CRIMES	1,608	1,866	644	541	2,488	2,270
TOTAL CRIMES	1,885	2,167	713	588	3,011	2,835

	LAWRENCE		LEE		LESLIE	
PART I CRIMES	1995	1996	1995	1996	1995	1996
MURDER & NON-NEG.						- 1-1-1-1
MANSLAUGHTER	1	1	2	2	6	4
FORCIBLE RAPE	2	4	1	0	6	
ROBBERY	1	1	0	0	0	
AGGRAVATED ASSAULT	24	13	32	12	24	2
BURGLARY	28	8	6	10	9	20
LARCENY-THEFT	21	32	24	35	28	15
AUTO THEFT	8	3	7	3	4	(
TOTAL FOR					VILOUE LEGIS	TO THE PARTY OF
PART I CRIMES	85	62	72	62	77	62
PART II CRIMES						
MANSLAUGHTER BY						
NEGLIGENCE	1	0	0	0	0	(
OTHER ASSAULTS	103	121	74	90	137	161
ARSON	0	1	2	0	2	2
FORGERY &	-	1		0		
COUNTERFEITING	1	1	6	10	9	2
FRAUD	23	9	36	24	18	23
EMBEZZLEMENT	0	0	0	0	0	0
STOLEN PROPERTY:		-		-		
BUYING, RECEIVING,						
POSSESSION	4	8	8	9	8	10
VANDALISM	14	20	13	18	23	10
WEAPONS: CARRYING,					4-1	C
POSSESSION, ETC.	11	6	1	3	9	6
PROSTITUTION &						
COMMERCIALIZED VICE	0	0	0	0	0	0
SEX OFFENSES (EXCEPT		194	723			
RAPE & PROSTITUTION)	7	9	3	5	8	4
NARCOTIC DRUG LAWS	41	43	39	27	96	66
GAMBLING	0	0	0	0	0	0
OFFENSES AGAINST		2.20	10.00			
FAMILY	9	10	12	22	39	36
DRIVING UNDER THE	222	172	102	0.5	126	107
INFLUENCE	223	172	103	95	136	127
LIQUOR LAWS	8	11	0	3	4	13
DRUNKENNESS	161	188	121	111	134	116
DISORDERLY CONDUCT	29	30	22	25	17	21
ALL OTHER OFFENSES	20					22
(EXCEPT TRAFFIC)	39	61	54	76	59	33
CURFEW & LOITERING		0			0	0
LAW VIOLATIONS	0	0	0	0	0	0
RUNAWAYS	0	3	0	0	0	1
TOTAL FOR PART II CRIMES	674	602	. 494	510	699	(21
PART II CRIMES	674	693	494	518	099	631
TOTAL CRIMES	759	755	566	580	776	693

	LETCH	ER	LEWIS	S	LINCOL	LN
PART I CRIMES	1995	1996	1995	1996	1995	1996
MURDER & NON-NEG.						
MANSLAUGHTER	0	0	1	0	0	
FORCIBLE RAPE	7	8	1	4	2	
ROBBERY	5	13	0	0	9	
AGGRAVATED ASSAULT	58	71	16	32	34	4
BURGLARY	34	25	22	18	8	2
LARCENY-THEFT	85	102	16	15	57	3
AUTO THEFT	8	11	8	8	5	
TOTAL FOR		NEW YEAR OF THE PARTY OF THE PA		WEST CHARLES		SIVE ENTR
PART I CRIMES	197	230	64	77	115	12
PART II CRIMES						
MANSLAUGHTER BY						
NEGLIGENCE	0	1	0	0	0	
OTHER ASSAULTS	315	324	106	117	185	19
ARSON	6	0	1	0	1	17
ORGERY &	0	- 0		U	1	
COUNTERFEITING	12	14	1	7	10	
RAUD	62	64	11	9	117	13
MBEZZLEMENT	0	0	0	0	0	- 15
TOLEN PROPERTY:				0		
BUYING, RECEIVING,						
POSSESSION	20	21	11	13	11	1
VANDALISM	43	40	13	10	34	3
WEAPONS: CARRYING,						
OSSESSION, ETC.	8	8	6	3	10	
PROSTITUTION &	920	117-1			~_*	
COMMERCIALIZED VICE	0	0	0	0	0	
SEX OFFENSES (EXCEPT	17	20	-	***		
RAPE & PROSTITUTION)	16	28	7	14	14	1
NARCOTIC DRUG LAWS	66	77	28	38	, 53	4
GAMBLING	0	0	0	0	0	
OFFENSES AGAINST FAMILY	1.7	24	3		0	
DRIVING UNDER THE	17	24	4	8	8	
NFLUENCE	220	161	95	83	181	14
IQUOR LAWS	22	7	0	4	12	14
DRUNKENNESS	342	234	89	86	155	17
DISORDERLY CONDUCT	85	80	28	22	43	4
ALL OTHER OFFENSES	83	80	28	22	43	4
EXCEPT TRAFFIC)	113	142	52	54	47	7
CURFEW & LOITERING	113	142	32	34	4/	/
AW VIOLATIONS	0	0	0	0	0	
RUNAWAYS	0	1	0	3	0	
TOTAL FOR	and the same				THE RESERVE	
PART II CRIMES	1,347	1,226	- 452	471	881	89
TOTAL CRIMES	1.544	1,456	516	548	996	1,02

PART I CRIMES	1000	LIVINGSTON			LYON	
	1995	1996	1995	1996	1995	1996
MURDER & NON-NEG.						
MANSLAUGHTER	0	2	2	2	0	0
FORCIBLE RAPE	3	0	5	7	0	1
ROBBERY	0	1	4	6	3	1
AGGRAVATED ASSAULT	6	8	40	49	19	14
BURGLARY	5	22	50	45	5	24
LARCENY-THEFT	9	15	89	102	16	21
AUTO THEFT	5	3	9	7	5	2
TOTAL FOR	EVILLE N. P.	NO THE REAL PROPERTY LAND		THE RESERVE OF THE PARTY OF THE		THE SELECTION OF THE PERSON OF
PART I CRIMES	28	51	199	218	48	63
PART II CRIMES	San State Springer					
MANSLAUGHTER BY						
NEGLIGENCE	0	0	1	0	0	1
OTHER ASSAULTS	63	80	199	211	47	46
ARSON	0	0	0	0	1	4
FORGERY &						- Trans.
COUNTERFEITING	8	7	20	29	9	6
FRAUD	34	22	384	454	88	63
EMBEZZLEMENT	0	0	0	0	0	0
STOLEN PROPERTY:						1. F. F. F. F.
BUYING, RECEIVING,				233	100	call many
POSSESSION	2	9	16	20	14	18
VANDALISM	11	10	29	37	11	11
WEAPONS: CARRYING,						
POSSESSION, ETC.	9	9	17	13	13	10
PROSTITUTION &		294				
COMMERCIALIZED VICE	0	0	0	0	0	0
SEX OFFENSES (EXCEPT	0		200	10		0
RAPE & PROSTITUTION)	8	6	11	10	1 120	0
NARCOTIC DRUG LAWS	66	69	155	139	120	87
GAMBLING	0	0	2	0	0	0
OFFENSES AGAINST	2.1		20	22		
FAMILY THE THE	24	22	38	32	9	2
DRIVING UNDER THE INFLUENCE	125	160	222	245	116	120
	125	169	222	245	116	129
LIQUOR LAWS	2	4	34	31	8	9
DRUNKENNESS	34	23	103	162	30	49
DISORDERLY CONDUCT	7	9	70	107	7	3
ALL OTHER OFFENSES	22	25		×27	0404	
(EXCEPT TRAFFIC)	22	35	46	67	44	69
CURFEW & LOITERING	0	0	0	0	0	0
LAW VIOLATIONS	0	0	0	0	0	0
RUNAWAYS	0	0	0	5	0	1
TOTAL FOR PART II CRIMES	415	474	. 1,347	1,562	518	505
TOTAL CRIMES	443	525	1,546	1,780	566	568

	MCCRAC	KEN	MCCRE	MCCREARY		MCLEAN	
PART I CRIMES	1995	1996	1995	1996	1995	1996	
MURDER & NON-NEG.							
MANSLAUGHTER	3	2	3	2	1	0	
FORCIBLE RAPE	9	10	7	1	1	0	
ROBBERY	36	32	2	5	3	0	
AGGRAVATED ASSAULT	125	128	51	40	5	2	
BURGLARY	73	56	55	27	7	5	
LARCENY-THEFT	432	408	46	55	22	12	
AUTO THEFT	25	32	11	14	2	1	
TOTAL FOR						S SIETE	
PART I CRIMES	703	668	175	144	41	20	
PART II CRIMES							
MANSLAUGHTER BY		T					
NEGLIGENCE	3	0	1	1	0	0	
OTHER ASSAULTS	622	631	188	228	29	41	
ARSON	3	4	0	1	2	0	
FORGERY &					-		
COUNTERFEITING	62	84	9	22	7	7	
FRAUD	434	399	44	52	75	51	
EMBEZZLEMENT	0	0	0	0	0	0	
STOLEN PROPERTY:			-				
BUYING, RECEIVING,							
POSSESSION	68	96	10	16	6	4	
VANDALISM	65	81	21	35	7	4	
WEAPONS: CARRYING,							
POSSESSION, ETC.	53	29	10	10	4	9	
PROSTITUTION &							
COMMERCIALIZED VICE	0	3	0	0	0	0	
SEX OFFENSES (EXCEPT	00000		#1 W 245	27-20			
RAPE & PROSTITUTION)	33	25	10	8	2	0	
NARCOTIC DRUG LAWS	423	377	. 86	132	20	23	
GAMBLING	5	5	0	0	0	0	
OFFENSES AGAINST	EST 63						
FAMILY	80	71	17	15	9	7	
DRIVING UNDER THE		200					
INFLUENCE	1,030	909	179	249	32	48	
LIQUOR LAWS	80	73	9	8	9	12	
DRUNKENNESS	1,071	1,002	205	193	32	27	
DISORDERLY CONDUCT	217	202	56	79	3	11	
ALL OTHER OFFENSES	14050 A20	Derogonia (	2,608,620	(5A50EX	2000	pare	
(EXCEPT TRAFFIC)	287	398	104	108	19	15	
CURFEW & LOITERING	726						
LAW VIOLATIONS	0	0	0	0	0	0	
RUNAWAYS	0	14	0	9	0	0	
TOTAL FOR PART II CRIMES	4,536	4,403	949	1,166	256	259	
	4,550	4,405	247	1,100	200	433	
TOTAL CRIMES	5,239	5,071	1,124	1,310	297	279	

Plant Back to the same	MADISO	ON	MAGOF	MAGOFFIN		MARION	
PART I CRIMES	1995	1996	1995	1996	1995	1996	
MURDER & NON-NEG.							
MANSLAUGHTER	2	6	0	0	3	0	
FORCIBLE RAPE	11	3	.0	2	1	.0	
ROBBERY	17	21	0	0	2	7	
AGGRAVATED ASSAULT	100	73	19	9	17	23	
BURGLARY	54	49	12	13	14	16	
LARCENY-THEFT	239	303	35	46	41	58	
AUTO THEFT	25	23	10	8	8	6	
TOTAL FOR	OF THE PARTY OF	DESCRIPTION OF THE PROPERTY OF	WATER BEING				
PART I CRIMES	448	478	76	78	86	110	
PART II CRIMES							
MANSLAUGHTER BY					1000	mike District	
NEGLIGENCE	0	4	1	1	0	0	
OTHER ASSAULTS	668	737	185	192	155	136	
ARSON	0	0	3	0	0	3	
FORGERY &							
COUNTERFEITING	78	61	0	1	45	25	
FRAUD	675	687	13	25	277	384	
EMBEZZLEMENT	0	0	0	0	0	0	
STOLEN PROPERTY:		- 1				T 44 1 1 1 1 1	
BUYING, RECEIVING,	98,000	4/3/22					
POSSESSION	111	106	7	9	10	- 22	
VANDALISM	81	85	24	24	17	35	
WEAPONS: CARRYING,	8173	200					
POSSESSION, ETC.	26	28	7	8	19	6	
PROSTITUTION &							
COMMERCIALIZED VICE	0	0	0	0	0	0	
SEX OFFENSES (EXCEPT	22	20					
RAPE & PROSTITUTION)	32	28	2	4	6	9	
NARCOTIC DRUG LAWS	276	251	45	65	72	83	
GAMBLING	5	1	0	0	0	0	
OFFENSES AGAINST	45	50	1.4	4	13	41	
FAMILY	45	52	14	4	11	41	
DRIVING UNDER THE INFLUENCE	1,265	1,048	143	164	266	221	
LIQUOR LAWS	82	94	12	4	73		
DRUNKENNESS						38 95	
	1,352	1,327	170	187	124	31	
DISORDERLY CONDUCT	363	384	27	38	43	31	
ALL OTHER OFFENSES	224	202	15	44	65	71	
( EXCEPT TRAFFIC) CURFEW & LOITERING	234	293	45	44	65	71	
LAW VIOLATIONS	0	0	0	0	0	0	
RUNAWAYS	0	16	0	5	0	1	
TOTAL FOR		10					
PART II CRIMES	5,293	5,202	698	775	1,183	1,201	
TOTAL CRIMES	E 77.45	5 (00)	mm a	ocal	1.200	1 241	
TOTAL CRIVIES	5,741	5,680	774	853	1,269	1,311	

	MARSHA	LL	MARTI	IN	MASON	
PART I CRIMES	1995	1996	1995	1996	1995	1996
MURDER & NON-NEG.						
MANSLAUGHTER	4	1	1	1	0	(
FORCIBLE RAPE	8	2	4	0	0	
ROBBERY	0	0	0	0	2	2
AGGRAVATED ASSAULT	21	27	16	9	23	14
BURGLARY	36	36	5	. 12	22	31
LARCENY-THEFT	63	60	32	26	49	9(
AUTO THEFT	11	5	4	6	14	1
TOTAL FOR			The state of the s	0		
PART I CRIMES	143	131	62	54	110	150
PART II CRIMES			Marie San Par			
MANSLAUGHTER BY						
NEGLIGENCE	0	0	0	0	0	
OTHER ASSAULTS	188	182	120	103	144	138
ARSON	0	0	0	0	3	(
FORGERY &	12	29	7	4	22	1:
COUNTERFEITING	12	29		7	22	1.
FRAUD	307	312	42	39	171	168
EMBEZZLEMENT	0	0	0	0	0	(
STOLEN PROPERTY:						
BUYING, RECEIVING,						
POSSESSION	19	21	4	8	21	23
VANDALISM	24	32	9	8	15	23
WEAPONS: CARRYING,						
POSSESSION, ETC.	10	6	2	2	13	12
PROSTITUTION &			2000	VAS		
COMMERCIALIZED VICE	0	0	0	0	0	(
SEX OFFENSES (EXCEPT	4.7		-			1.0
RAPE & PROSTITUTION)	17	12	7	5	7	11
NARCOTIC DRUG LAWS	47	56	13	24	100	128
GAMBLING	0	0	0	0	0	
OFFENSES AGAINST	42		-		1.5	20
FAMILY	43	60	2	1	15	23
DRIVING UNDER THE INFLUENCE	174	141	154	154	193	167
LIQUOR LAWS	174		154	154		34
	30	15	6		11	
DRUNKENNESS  DISORDERLY CONDUCT	48	64	194	181	189	- 199
DISORDERLY CONDUCT	60	63	22	13	33	41
ALL OTHER OFFENSES	70	0.1	40	22	51	
(EXCEPT TRAFFIC)	72	91	40	32	51	67
CURFEW & LOITERING LAW VIOLATIONS	0	0	0	0	0	(
RUNAWAYS	0	2	0	0	0	(
TOTAL FOR			U	U		
PART II CRIMES	1,051	1,086	. 622	574	988	1,064
TOTAL CRIMES	1,194	1,217	684	628	1,098	1,220

	MEAD	D	MENIF	EE	MERCER	
PART I CRIMES	1995	1996	1995	1996	1995	1996
MURDER & NON-NEG.						
MANSLAUGHTER	1	2	2	0	1	
FORCIBLE RAPE	2	3	0	0	3	
ROBBERY	0	2	0	0	1	
AGGRAVATED ASSAULT	- 37	37	3	3	36	1
BURGLARY	20	23	9	10	31	3
LARCENY-THEFT	39	69	5	4	42	4
AUTO THEFT	7	7	5	5	8	1
TOTAL FOR						
PART I CRIMES	106	143	24	22	122	11
- Inches	200	1.10/				
PART II CRIMES			Andrew TETRAL			
MANSLAUGHTER BY		Ĭ				
NEGLIGENCE	0	0	0	0	2	
OTHER ASSAULTS	116	177	28	35	128	15
ARSON	2	1	0	1	0	
FORGERY &						4 1 1 1 1 1 1
COUNTERFEITING	17	12	1	2	26	2.
FRAUD	300	386	12	17	214	158
EMBEZZLEMENT	0	0	0	0	0	
STOLEN PROPERTY:	11.71				7.1	
BUYING, RECEIVING,						
POSSESSION	19	15	3	6	6	16
VANDALISM	23	24	6	3	31	23
WEAPONS: CARRYING,						
POSSESSION, ETC.	5	13	2	2	3	5
PROSTITUTION &						
COMMERCIALIZED VICE	0	0	0	0	0	(
SEX OFFENSES (EXCEPT	- 7	1.5	-	x .	0	
RAPE & PROSTITUTION)	7	15	5	4	9	6
NARCOTIC DRUG LAWS	47	83	7	19	46	76
GAMBLING	9	1	. 0	0	0	0
OFFENSES AGAINST	90	101	2	10	30	37
FAMILY  DRIVING UNDER THE	80	101	3	12	30	31
DRIVING UNDER THE INFLUENCE	320	370	33	25	152	237
LIQUOR LAWS	14	13	0	6	27	
DRUNKENNESS	41	57	28	19	42	25 89
DISORDERLY CONDUCT						61
	16	24	8	14	57	01
ALL OTHER OFFENSES (EXCEPT TRAFFIC)	73	69	8	14	50	63
CURFEW & LOITERING	13	09	0	14	30	0.5
LAW VIOLATIONS	0	0	0	0	0	0
RUNAWAYS	0	5	0	1	0	0
TOTAL FOR						
PART II CRIMES	1,089	1,366	. 144	180	823	977
TOTAL CRIMES	1,195	1,509	168	202	945	1,093

THE RESERVE THE PARTY OF THE PA	METCAL	FE	MONR	ROE	MONTGOMERY	
PART I CRIMES	1995	1996	1995	1996	1995	1996
MURDER & NON-NEG.						A 4 4 4 1 1 1
MANSLAUGHTER	0	2	0	1	3	
FORCIBLE RAPE	1	2	0	1	2	(
ROBBERY	1	0	1	0	1	
AGGRAVATED ASSAULT	7	18	15	11	18	22
BURGLARY	3	6	14	15	23	17
LARCENY-THEFT	18	8	45	36	80	74
AUTO THEFT	3	10	4	6	15	14
TOTAL FOR						
PART I CRIMES	33	46	79	70	142	129
PART II CRIMES				T- 12- 6 20 2 1 1/5		
MANSLAUGHTER BY						
NEGLIGENCE	0	0	0	0	1	(
OTHER ASSAULTS	68	59	90	98	149	177
ARSON	2	0	0	1	0	(
FORGERY &						
COUNTERFEITING	5	8	19	23	15	26
FRAUD	30	62	92	26	481	553
EMBEZZLEMENT	0	0	0	0	0	0
STOLEN PROPERTY:						
BUYING, RECEIVING,						
POSSESSION	2	4	11	13	31	30
VANDALISM	20	18	20	24	25	51
WEAPONS: CARRYING,						
POSSESSION, ETC.	6	4	14	5	6	7
PROSTITUTION &						
COMMERCIALIZED VICE	0	0	0	0	0	3
SEX OFFENSES (EXCEPT	10				_	
RAPE & PROSTITUTION)	10	7	1	10	7	5
NARCOTIC DRUG LAWS	9	29	58	75	60	91
GAMBLING	0	0	0	0	0	0
OFFENSES AGAINST FAMILY	14	7	22	21	34	30
DRIVING UNDER THE					7.77	
INFLUENCE	63	91	114	110	190	179
LIQUOR LAWS	8	3	3	6	14	22
DRUNKENNESS	24	25	176	107	199	192
DISORDERLY CONDUCT	25	20	51	32	66	63
ALL OTHER OFFENSES						
(EXCEPT TRAFFIC)	40	33	55	23	68	107
CURFEW & LOITERING						
LAW VIOLATIONS	0	0	0	0	0	0
RUNAWAYS	0	1	0	1	0	7
TOTAL FOR	226				1	
PART II CRIMES	326	371	726	575	1,346	1,543
TOTAL CRIMES	359	417	805	645	1,488	1,672

	MORGAN		MUHLENBERG		NELSON	
PART I CRIMES	1995	1996	1995	1996	1995	1996
MURDER & NON-NEG.						
MANSLAUGHTER	1	1	3	1	3	2
FORCIBLE RAPE	0	0	2	0	0	8
ROBBERY	0	0	7	2	2	11
AGGRAVATED ASSAULT	9	. 16	38	30	31	26
BURGLARY	7	6	41	31	33	56
LARCENY-THEFT	10	12	140	135	71	91
AUTO THEFT	2	6	10	11	4	19
TOTAL FOR						
PART I CRIMES	29	41	241	210	144	213
PART II CRIMES	FR 40 5 8 5 5		A KIND OF THE PARTY OF THE PART			
MANSLAUGHTER BY						1111111111
NEGLIGENCE	0	0	0	1	0	0
OTHER ASSAULTS	58	71	299	313	271	295
ARSON	0	0	2	3	0	3
FORGERY &						11 11 11 11
COUNTERFEITING	3	5	28	10	36	28
FRAUD	49	93	198	184	557	568
EMBEZZLEMENT	0	0	0	0	0	0
STOLEN PROPERTY:						
BUYING, RECEIVING.	1.00					
POSSESSION	5	4	19	24	29	29
VANDALISM	3	3	51	30	32	56
WEAPONS: CARRYING,						3 CN 5 B
POSSESSION, ETC.	1	7	16	14	20	17
PROSTITUTION &						
COMMERCIALIZED VICE	0	0	0	0	0	0
SEX OFFENSES (EXCEPT						100
RAPE & PROSTITUTION)	4	2	15	11	13	12
NARCOTIC DRUG LAWS	20	32	129	100	184	178
GAMBLING	0	2	0	0	10	0
OFFENSES AGAINST	202			200		
FAMILY	13	7	24	29	14	29
DRIVING UNDER THE	72	00	207	266	224	260
INFLUENCE	72	99	297	266	234	269
LIQUOR LAWS	2	20	17	15	47	7.6
DRUNKENNESS	36	42	155	151	189	213
DISORDERLY CONDUCT	5	13	74	109	41	57
ALL OTHER OFFENSES		40	100	200	70	(0.5
(EXCEPT TRAFFIC)	26	40	187	209	79	85
CURFEW & LOITERING				101		
LAW VIOLATIONS	0	0	0	0	0	11
RUNAWAYS	0	0	0	4	0	11
TOTAL FOR PART II CRIMES	297	440	. 1,511	1,473	1,756	1,926
TOTAL CRIMES	326	481	1,752	1,683	1,900	2,139

	NICHOLAS		OHIO		OLDHAM	
PART I CRIMES	1995	1996	1995	1996	1995	1996
MURDER & NON-NEG.					The last terms of the last ter	
MANSLAUGHTER	1	0	1	4	2	2
FORCIBLE RAPE	0	0	0	4	. 3	4
ROBBERY	0	0	3	1	7	3
AGGRAVATED ASSAULT	8	4	21	21	23	24
BURGLARY	4	7	32	43	31	31
LARCENY-THEFT	12	3	61	48	52	80
AUTO THEFT	1	4	7	- 2	5	, 14
TOTAL FOR						
PART I CRIMES	26	18	125	123	123	158
PART II CRIMES						
MANSLAUGHTER BY				T		
NEGLIGENCE	0	0	0	0	0	(
OTHER ASSAULTS	52	61	152	142	157	120
ARSON	0	2	4	0	0	(
FORGERY &		~	-	-	-	
COUNTERFEITING	15	6	7	18	16	13
FRAUD	67	112	211	232	315	348
EMBEZZLEMENT	0	0	0	0	0	0
STOLEN PROPERTY:	- 0	- 0	- 0	- 0	- 0	
BUYING, RECEIVING,						
POSSESSION	4	2	7	7	9	18
VANDALISM	8	3	8	20	11	13
WEAPONS: CARRYING,						
POSSESSION, ETC.	2	1	10	5	9	7
PROSTITUTION &						
COMMERCIALIZED VICE	0	0	0	0	0	0
SEX OFFENSES (EXCEPT						
RAPE & PROSTITUTION)	6	5	11	16	11	15
NARCOTIC DRUG LAWS	26	41	25	36	79	145
GAMBLING	0	0	0	0	0	0
OFFENSES AGAINST						
FAMILY	16	7	17	12	82	88
DRIVING UNDER THE						
INFLUENCE	57	68	184	178	154	203
LIQUOR LAWS	1	7	7	1	19	15
DRUNKENNESS	23	34	75	64	69	74
DISORDERLY CONDUCT	13	15	30	18	9	11
ALL OTHER OFFENSES						
(EXCEPT TRAFFIC)	20	22	47	51	56	60
CURFEW & LOITERING						
LAW VIOLATIONS	0	0	0	0	0	0
RUNAWAYS	0	1	0	7	0	2
TOTAL FOR						
PART II CRIMES	310	387	795	807	996	1,132
TOTAL CRIMES	336	405				1,290

	OWEN		OWSLE	EY	PENDLETON	
PART I CRIMES	1995	1996	1995	1996	1995	1996
MURDER & NON-NEG.					7 7 7 7 7 7 7 7 7 7 7 7 7 7 7 7 7 7 7 7	
MANSLAUGHTER	2	0	1	0	2	
FORCIBLE RAPE	0	1	2	0	2	
ROBBERY	0	0	1	1	2	
AGGRAVATED ASSAULT	8	7	16	30	18	
BURGLARY	8	4	16	15	22	1
LARCENY-THEFT	10	17	26	31	17	2
AUTO THEFT	0	4	2	5	0	
TOTAL FOR		THE STATE OF THE S	West Course St.		ALL SERVICE SE	3.00
PART I CRIMES	28	33	64	82	63	4
PART II CRIMES	Market Sales		12 15 15 151			- 5/10/29/1
MANSLAUGHTER BY						TOP 141
NEGLIGENCE	0	0	0	0	0	
OTHER ASSAULTS	51	57	132	107	74	9
ARSON	0	1	3	1	0	
FORGERY &						
COUNTERFEITING	6	4	4	6	6	1
FRAUD	89	133	11	35	64	10
EMBEZZLEMENT	0	0	0	0	0	
STOLEN PROPERTY: BUYING, RECEIVING,						
POSSESSION	11	3	14	16	12	1
VANDALISM	13	9	17	9	8	1
WEAPONS: CARRYING,	- 10					
POSSESSION, ETC.	1	1	3	3	3	
PROSTITUTION &						
COMMERCIALIZED VICE	0	0	0	0	0	4
SEX OFFENSES (EXCEPT						
RAPE & PROSTITUTION)	5	5	5	3	5	
NARCOTIC DRUG LAWS	54	14	36	63	23	2
GAMBLING	0	0	0	0	0	
OFFENSES AGAINST		w	1/20	200	Park.	
FAMILY	4	4	. 8	12	31	2
DRIVING UNDER THE		22	92	101	110	12
INFLUENCE	55	33	82	101	118	12
LIQUOR LAWS	4	3	3	7	7	4
DRUNKENNESS	31	28	258	225	63	4
DISORDERLY CONDUCT	13	23	59	49	11	2
ALL OTHER OFFENSES	67	(2)	50	0.0	61	
(EXCEPT TRAFFIC)	67	63	50	86	51	5
CURFEW & LOITERING LAW VIOLATIONS	0	0	0	0	0	
RUNAWAYS	0	2	0	0	0	- three i
TOTAL FOR	U	2	U	U	-	
PART II CRIMES	404	383	685	723	476	52
TOTAL CRIMES	432	416	749	805	539	56

	PERRY	Y	PIKE		POWELL	
PART I CRIMES	1995	1996	1995	1996	1995	1996
MURDER & NON-NEG.						
MANSLAUGHTER	3	3	2	1	3	
FORCIBLE RAPE	10	9	6	6	2	
ROBBERY	5	5	3	3	0	8
AGGRAVATED ASSAULT	60	63	83	75	10	8
BURGLARY	42	46	61	40	19	22
LARCENY-THEFT	135	115	282	283	50	55
AUTO THEFT	12	22	42	26	8	8
TOTAL FOR		TENESTING	== 0.07=0.00		BEINGERINGE	STORE IN
PART I CRIMES	267	263	479	434	92	103
PART II CRIMES					and September 1	
MANSLAUGHTER BY						- C. I
NEGLIGENCE	0	1	0	1	0	(
OTHER ASSAULTS	378	399	1,087	967	122	105
ARSON	0	4	13	4	1	5
FORGERY &						
COUNTERFEITING	30	52	28	38	14	9
FRAUD	86	151	416	581	95	119
EMBEZZLEMENT	0	0	0	0	0	(
STOLEN PROPERTY:				-		
BUYING, RECEIVING,						
POSSESSION	32	49	34	18	11	16
VANDALISM	36	57	102	94	22	21
WEAPONS: CARRYING,						
POSSESSION, ETC.	16	29	33	23	11	
PROSTITUTION &			-			
COMMERCIALIZED VICE	0	0	1	0	0	(
SEX OFFENSES (EXCEPT					1707	- 24
RAPE & PROSTITUTION)	27	14	21	26	1	12
NARCOTIC DRUG LAWS	249	162	207	255	154	74
GAMBLING	0	0	0	0	1	(
OFFENSES AGAINST						-
FAMILY	23	21	162	179	43	23
DRIVING UNDER THE	((0)	404	700	756	1.40	146
INFLUENCE	.668	484	702	756	148	146
LIQUOR LAWS	47	12	56	78	10	3
DRUNKENNESS	706	548	837	953	365	302
DISORDERLY CONDUCT	68	83	115	144	21	16
ALL OTHER OFFENSES	100		2.00	210	70	440
(EXCEPT TRAFFIC)	123	127	267	319	78	115
CURFEW & LOITERING	0				0	0
LAW VIOLATIONS	0	0	0	0	0	0
RUNAWAYS	0	11	0	. 17	0	1
TOTAL FOR PART II CRIMES	2,489	2 204	4,081	4,453	1,097	972
FART II CRIVIES	4,409	2,204	4,001	4,455	1,097	714
TOTAL CRIMES	2,756	2,467	4,560	4,887	1,189	1,077

	PULASI	KI	ROBERT	SON	ROCKCAS	STLE
PART I CRIMES	1995	1996	1995	1996	1995	1996
MURDER & NON-NEG.						
MANSLAUGHTER	6	7	0	0	7	
FORCIBLE RAPE	2	3	0	0	3	
ROBBERY	5	6	0	0	2	- 12
AGGRAVATED ASSAULT	48	37	3	2	20	23
BURGLARY	59	55	5	2	16	29
LARCENY-THEFT	222	161	4	7	20	48
AUTO THEFT	19	14	4	2	6	+6
TOTAL FOR	19	14	4		0	
PART I CRIMES	361	283	16	13	74	108
PART II CRIMES						
MANSLAUGHTER BY						
NEGLIGENCE	1	0	0	0	1	
OTHER ASSAULTS	345	362	16	12	159	20
ARSON	0	2	0	0	3	T Y
FORGERY &						
COUNTERFEITING	51	41	0	2	8	1.
FRAUD	577	528	6	0	24	3
EMBEZZLEMENT	0	0	0	0	0	
STOLEN PROPERTY:					100	
BUYING, RECEIVING,		10			22	2
POSSESSION	42	49	0	1	23	3'
VANDALISM	34	49	4	7	27	2
WEAPONS: CARRYING,	22	20			20	
POSSESSION, ETC.	22	30	0	1	20	1.
PROSTITUTION &				0	0	
COMMERCIALIZED VICE	0	0	0	0	0	
SEX OFFENSES (EXCEPT RAPE & PROSTITUTION)	23	15	0	3	3	
NARCOTIC DRUG LAWS	161	133	7	5	90	15
GAMBLING	0		0	0	1	13.
OFFENSES AGAINST	0	0	0	U	1	
FAMILY	29	31	0	1	5	1
DRIVING UNDER THE		31			5	1
INFLUENCE	465	539	6	13	251	40
LIQUOR LAWS	22	23	0	4	26	3
DRUNKENNESS	378	335	4	8	153	18
DISORDERLY CONDUCT	97	117	5	2	47	4.
ALL OTHER OFFENSES	21	117	3	- 4	47	
(EXCEPT TRAFFIC)	156	151	3	5	67	9
CURFEW & LOITERING	150	151	2	3	07	
LAW VIOLATIONS	0	0	0	0	0	
RUNAWAYS	0	14	0	0	0	
TOTAL FOR						
PART II CRIMES	2,403	2,419	. 51	64	908	1,25
TOTAL CRIMES	2,764	2,702	67	77	982	1,36

(data provided by Administrative Office of the Courts)

	ROWAN		RUSSELL		SCOTT	
PART I CRIMES	1995	1996	1995	1996	1995	1996
MURDER & NON-NEG.						
MANSLAUGHTER	1	0	2	1	0	
FORCIBLE RAPE	7	2	1	1	3	
ROBBERY	1	2	0	1	2	5
AGGRAVATED ASSAULT	17	13	45	59	41	38
BURGLARY	17	9	26	40	- 21	51
LARCENY-THEFT	90	72	77	57	79	102
AUTO THEFT	6	15	5	8	8	10
TOTAL FOR		13				HER THE
PART I CRIMES	139	113	156	167	154	214
PART II CRIMES					2502337,7	
MANSLAUGHTER BY						
NEGLIGENCE	0	0	0	0	2	
OTHER ASSAULTS	175	. 123	162	134	352	343
ARSON	1	2	2	1	0	5
FORGERY &	4750	******	1.000	1000	Carried Co.	
COUNTERFEITING	13	19	29	40	23	39
FRAUD	193	242	106	133	371	324
EMBEZZLEMENT	0	0	0	0	0	0
STOLEN PROPERTY:						
BUYING, RECEIVING,	1.5	10	12	20	21	40
POSSESSION	15	19	12	20	31	48
VANDALISM	19	16	10	31	23	29
WEAPONS: CARRYING,	12	20	-	8	11	21
POSSESSION, ETC. PROSTITUTION &	12	20	5	0	11	21
COMMERCIALIZED VICE	0	0	0	0	1	1
SEX OFFENSES (EXCEPT	- 0	- 0	- 0	- 0		
RAPE & PROSTITUTION)	10	13	12	4	11	23
NARCOTIC DRUG LAWS	142	127	63	92	83	165
GAMBLING	0	0	0	0	0	0
OFFENSES AGAINST	0	- 0	-	- 0		
FAMILY	28	18	15	12	102	88
DRIVING UNDER THE						- H
INFLUENCE	350	300	189	210	160	235
LIQUOR LAWS	81	59	7	9	10	23
DRUNKENNESS	235	222	183	242	161	148
DISORDERLY CONDUCT	25	39	47	42	92	67
ALL OTHER OFFENSES		7.0			-0	
(EXCEPT TRAFFIC)	71	88	75	57	143	144
CURFEW & LOITERING						
LAW VIOLATIONS	0	0	0	0	0	0
RUNAWAYS	0	1	0	1	0	3
TOTAL FOR	SA PLEASURE OF			HOLE BUSINESS		200
PART II CRIMES	1,370	1,308	. 917	1,036	1,576	1,706

	SHELB	Y	SIMPSO	ON	SPENCER	
PART I CRIMES	1995	1996	1995	1996	1995	1996
MURDER & NON-NEG.						
MANSLAUGHTER	2	0	1	2	1	
FORCIBLE RAPE	3	7	7	3	2	
ROBBERY	8	7	5	5	1	
AGGRAVATED ASSAULT	34	28	38	24	8	1
BURGLARY	35	32	37	34	15	
LARCENY-THEFT	54	77	55	67	5	
AUTO THEFT	10	17	5	19	2	1-1-7-7
TOTAL FOR PART I CRIMES	146	168	148	154	34	3
PART II CRIMES						
MANSLAUGHTER BY					( ) ( ) ( )	17 18 17 17
NEGLIGENCE	1	0	1	0	0	
OTHER ASSAULTS	136	126	172	144	47	3
ARSON	1	1	4	2	0	
FORGERY &						
COUNTERFEITING	36	60	17	24	0	1
FRAUD	326	302	153	181	16	4
EMBEZZLEMENT	0	0	0	0	0	
STOLEN PROPERTY: BUYING, RECEIVING, POSSESSION	14	37	20	17	5	1
VANDALISM	20	21	23	23	8	1
WEAPONS: CARRYING, POSSESSION, ETC.	16	22	11	29	4	
PROSTITUTION &						
COMMERCIALIZED VICE	0	0	2	0	0	
SEX OFFENSES (EXCEPT RAPE & PROSTITUTION)	15	14	10	6	2	
NARCOTIC DRUG LAWS	120	197	170	143	20	3
GAMBLING	0	1	2	2	0	
OFFENSES AGAINST FAMILY	34	58	15	10	9	1
DRIVING UNDER THE INFLUENCE	303	313	152	170	65	6
LIQUOR LAWS	12	20	12	5	4	
DRUNKENNESS	310	243	60	99	38	4.
DISORDERLY CONDUCT	24	24	27	37	16	2
ALL OTHER OFFENSES (EXCEPT TRAFFIC)	78	85	76	102	27	1
CURFEW & LOITERING LAW VIOLATIONS	0	0	0	0	0	
RUNAWAYS	0	4	0	0	0	
TOTAL FOR PART II CRIMES	1,446	1,528	927	994	261	32.
TOTAL CRIMES	1,592	1,696	1,075	1,148	295	355

	TAYLO	R	TOD	D	TRIGO	;
PART I CRIMES	1995	1996	1995	1996	1995	1996
MURDER & NON-NEG.						
MANSLAUGHTER	1	3	1	1	0	(
FORCIBLE RAPE	3	4	1	0	0	(
ROBBERY	7	17	0	0	5	1
AGGRAVATED ASSAULT	38	43	9	12	22	11
BURGLARY	50	58	12	12	22	9
LARCENY-THEFT	117	108	10	29	42	20
AUTO THEFT	4	13	4	6	4	3
TOTAL FOR		13				
PART I CRIMES	220	246	37	60	95	44
PART II CRIMES	*					
MANSLAUGHTER BY	T					
NEGLIGENCE	0	0	1	0	1	(
OTHER ASSAULTS	122	106	55	62	110	90
ARSON	0	5	1	0	0	(
FORGERY &	0	3	1	- 0	0	
COUNTERFEITING	66	34	13	16	4	9
FRAUD	449	376	119	66	91	105
EMBEZZLEMENT	0	0	0	0	0	0
STOLEN PROPERTY:	- 0		0	0	U	0
BUYING, RECEIVING,						
POSSESSION	17	19	1	12	4	8
VANDALISM	15	14	10	4	15	13
WEAPONS: CARRYING,						I PRODUCTION
POSSESSION, ETC.	7	5	8	9	10	1
PROSTITUTION &					- 10	I COLUMN TO THE OWNER OF THE OWNER O
COMMERCIALIZED VICE	0	0	0	0	0	0
SEX OFFENSES (EXCEPT						
RAPE & PROSTITUTION)	8	12	2	7	1	8
NARCOTIC DRUG LAWS	108	80	28	35	36	23
GAMBLING	0	0	0	0	0	0
OFFENSES AGAINST						178
FAMILY	7	16	4	6	22	18
DRIVING UNDER THE	ar consistent	1011000000	100000	*******		7224
INFLUENCE	192	238	51	64	164	157
LIQUOR LAWS	7	20	3	6	33	12
DRUNKENNESS	201	263	37	27	24	38
DISORDERLY CONDUCT	18	26	13	14	18	30
ALL OTHER OFFENSES						
(EXCEPT TRAFFIC)	42	52	27	37	48	30
CURFEW & LOITERING						
LAW VIOLATIONS	0	0	0	0	0	
RUNAWAYS	0	0	0	2	0	(
TOTAL FOR PART II CRIMES	1,259	1,266	373	367	581	542
TOTAL CRIMES	1,479	1,512	410	427	676	586

(data provided by Administrative Office of the Courts)

	TRIMB	LE	UNION		WARREN	
PART I CRIMES	1995	1996	1995	1996	1995	1996
MURDER & NON-NEG.						S 4 1 2 1 1
MANSLAUGHTER	0	7	0	1	10	7
FORCIBLE RAPE	1	0	4	2	17	11
ROBBERY	0	0	2	2	47	43
AGGRAVATED ASSAULT	7	7	22	24	108	106
BURGLARY	9	8	21	22	92	84
LARCENY-THEFT	8	11	58	66	501	490
AUTO THEFT	0	3	4	9	27	56
TOTAL FOR	DESIGNATION OF THE PARTY OF THE					
PART I CRIMES	25	36	111	126	802	797
PART II CRIMES						
MANSLAUGHTER BY			T			
NEGLIGENCE	1	1	0	0	0	
OTHER ASSAULTS	24	25	162	144	656	700
ARSON	0	1	3	1	1	
FORGERY &				-		
COUNTERFEITING	3	2	16	20	94	72
FRAUD	19	23	147	157	494	421
EMBEZZLEMENT	0	0	0	0	0	(
STOLEN PROPERTY:						
BUYING, RECEIVING,			7			
POSSESSION	0	2	17	12	87	100
VANDALISM	4	6	15	21	60	44
WEAPONS: CARRYING,	-			La la		
POSSESSION, ETC.	0	0	7	4	71	6.
PROSTITUTION &						
COMMERCIALIZED VICE	0	0	0	0	0	
SEX OFFENSES (EXCEPT		-	-		25	4.7
RAPE & PROSTITUTION)	7	5	5	9	25	47
NARCOTIC DRUG LAWS	10	28	49	39	440	588
GAMBLING	0	0	1	0	0	N N
OFFENSES AGAINST	~		-	21	125	110
FAMILY	7	4	7	21	125	117
DRIVING UNDER THE INFLUENCE	64	38	188	190	1,156	1,398
LIQUOR LAWS	1	1	15	6	191	176
DRUNKENNESS	38				684	807
DISORDERLY CONDUCT		11	37	42		
	2	4	37	38	153	169
ALL OTHER OFFENSES (EXCEPT TRAFFIC)	21	23	40	53	417	517
CURFEW & LOITERING	21	23	40	33	417	317
LAW VIOLATIONS	- 0	0	0	0	0	(
RUNAWAYS	0	4	0	2	0	26
TOTAL FOR						20
PART II CRIMES	201	178	746	759	4,654	5,249
		214	857	885		6,046

Edward Charles and Charles	WASHING	TON	WAYN	E	WEBST	ER
PART I CRIMES	1995	1996	1995	1996	1995	1996
MURDER & NON-NEG.						
MANSLAUGHTER	1	1	3	0	1	
FORCIBLE RAPE	1	2	9	9	1	
ROBBERY	1	2	2	4	1	
AGGRAVATED ASSAULT	6	8	24	27	16	10
BURGLARY	9	6	18	41	13	19
LARCENY-THEFT	26	23	29	72	21	20
AUTO THEFT	1	7	9	6	3	(
TOTAL FOR						BURNES OF
PART I CRIMES	45	49	94	159	56	60
PART II CRIMES		- 100-2,3-10	Europe Santa			
MANSLAUGHTER BY				T		
NEGLIGENCE	0	0	1	0	0	C
OTHER ASSAULTS	64	62	217	249	127	138
ARSON	1	0	0	1	1	1
FORGERY &	*	- 0	- 0	1		
COUNTERFEITING	21	14	13	51	18	17
FRAUD	75	148	146	253	55	201
EMBEZZLEMENT	0	0	0	0	0	(
STOLEN PROPERTY:	0		-			
BUYING, RECEIVING,						
POSSESSION	6	7	23	11	9	13
VANDALISM	16	11	32	51	10	18
WEAPONS: CARRYING,						
POSSESSION, ETC.	5	5	5	9	5	4
PROSTITUTION &						
COMMERCIALIZED VICE	0	0	0	0	0	
SEX OFFENSES (EXCEPT	100					
RAPE & PROSTITUTION)	4	1	26	15	10	6
NARCOTIC DRUG LAWS	36	49	37	39	38	43
GAMBLING	0	0	0	0	0	
OFFENSES AGAINST					2.0	2.5
FAMILY	10	13	21	10	30	27
DRIVING UNDER THE	72	72	9.5	90		5.0
INFLUENCE	73	72	85	80	66	56
LIQUOR LAWS	9	12	9	17	1	5
DRUNKENNESS	36	49	211	194	34	29
DISORDERLY CONDUCT	14	14	126	103	18	34
ALL OTHER OFFENSES	20	20	(2)	02	5.4	51
(EXCEPT TRAFFIC)	28	29	62	92	54	56
CURFEW & LOITERING LAW VIOLATIONS	0	0	0	0	0	C
RUNAWAYS	0	2	0	8	0	1
TOTAL FOR	U	2	U	0	U	
PART II CRIMES	398	488	1,014	1,183	476	649
TOTAL CRIMES	443	537	1,108	1,342	532	709

14 14 14 14 14 14 14 14 14 14 14 14 14 1	WHITL	EY	WOLF	E	WOODFO	ORD
PART I CRIMES	1995	1996	1995	1996	1995	1996
MURDER & NON-NEG.						
MANSLAUGHTER	8	2	0	1	0	
FORCIBLE RAPE	6	6	0	6	4	
ROBBERY	12	7	0	2	3	1
AGGRAVATED ASSAULT	87	109	16	14	34	31
BURGLARY	39	49	6	11	30	17
LARCENY-THEFT	110	110	13	17	45	53
AUTO THEFT	16	12	2	8	1	
TOTAL FOR	10	12		0		
PART I CRIMES	278	295	37	59	117	103
PARTICALINES	210	473	31	37	11/	100
PART II CRIMES						
MANSLAUGHTER BY						
NEGLIGENCE	0	0	0	1	0	(
OTHER ASSAULTS	281	304	56	53	120	87
ARSON	2	3	0	0	2	(
FORGERY &			- V	-		
COUNTERFEITING	24	28	8	2	20	32
FRAUD	68	74	35	110	311	337
EMBEZZLEMENT	0	0	0	0	0	(
STOLEN PROPERTY:	- 0			- 0	-	
BUYING, RECEIVING,						
POSSESSION	42	25	4	5	14	15
VANDALISM	42	18	16	6	20	20
WEAPONS: CARRYING,						
POSSESSION, ETC.	16	16	4	5	13	(
PROSTITUTION &						
COMMERCIALIZED VICE	0	0	0	0	0	(
SEX OFFENSES (EXCEPT		LA TA			*	
RAPE & PROSTITUTION)	16	15	5	5	14	16
NARCOTIC DRUG LAWS	68	65	27	19	67	79
GAMBLING	0	0	0	0	3	
OFFENSES AGAINST						
FAMILY	39	36	3	12	26	30
DRIVING UNDER THE				-		
INFLUENCE	231	232	85	78	296	229
LIQUOR LAWS	15	7	2	3	16	-18
DRUNKENNESS	125	118	75	58	95	82
DISORDERLY CONDUCT	20	25	- 11	19	27	37
ALL OTHER OFFENSES	74	62	42	33	64	58
( EXCEPT TRAFFIC)	2 2		- 1	5000	THE ST	
CURFEW & LOITERING	0	0	0	0	0	(
LAW VIOLATIONS						
RUNAWAYS	0	3	0	1	0	
TOTAL FOR	- R-22			FE ST	4 400	100
PART II CRIMES	1,063	1,031	373	410	1,108	1,047
mom.					2 2 2 2 2 2	
TOTAL CRIMES	1,341	1,326	410	469	1,225	1,152

#### BY AREA DEVELOPMENT AND DRUG TYPE

(data provided by Administrative Office of the Courts)

AREA DEVELOPMENT DISTRICTS	OPIUM OR COCAINE AND THEIR DERIVATIVES	MARIJUANA	SYNTHETIC NARCOTICS WHICH CAN CAUSE DRUG ADDICTION	OTHER DANGEROUS NON-NARCOTIC DRUGS	TOTAL DRUG LAW ARRESTS
PURCHASE	177	502	1	162	842
PENNYRILE	126	587	0	242	955
GREEN RIVER	138	512	0	223	873
BARREN RIVER	166	609	1	197	973
LINCOLN TRAIL	63	449	0	91	603
KIPDA	1,794	2,781	0	1,516	6,091
NORTHERN KENTUCKY	114	1,356	1	369	1,840
BUFFALO TRACE	28	130	0	26	184
GATEWAY	7	203	0	41	251
FIVCO	23	381	6	74	484
BIG SANDY	43	321	0	57	421
KENTUCKY RIVER	55	426	0	110	591
CUMBERLAND VALLEY	61	756	0	157	974
LAKE CUMBERLAND	59	462	1	82	604
BLUEGRASS	654	1,954	2	631	3,241
TOTAL	3,508	11,429	12	3,978	18,927

#### BY COUNTY AND DRUG TYPE

AREA DEVELOPMENT DISTRICTS	OPIUM OR COCAINE AND THEIR DERIVATIVES	MARIJUANA	SYNTHETIC NARCOTICS WHICH CAN CAUSE DRUG ADDICTION	OTHER DANGEROUS NON-NARCOTIC DRUGS	TOTAL DRUG LAW ARRESTS
ADAIR	5	35	0	1	41
ALLEN	4	24	0	14	42
ANDERSON	3	30	0	3	36
BALLARD	1	36	0	4	41
BARREN	6	142	0	27	175
BATH	1	20	0	1	22
BELL	9	95	0	10	114
BOONE	16	410	0	53	479
BOURBON	41	118	0	72	231
BOYD	14	121	5	40	180

#### BY COUNTY AND DRUG TYPE

COUNTY	OPIUM OR COCAINE AND THEIR DERIVATIVES	MARIJUANA	SYNTHETIC NARCOTICS WHICH CAN CAUSE DRUG ADDICTION	OTHER DANGEROUS NON-NARCOTIC DRUGS	TOTAL DRUG LAW ARRESTS
BOYLE	9	50	0	22	81
BRACKEN	1	11	0	2	14
BREATHITT	0	40	0	3	43
BRECKINRIDGE	0	18	0	8	26
BULLITT	5	96	0	32	133
BUTLER	0	32	0	14	46
CALDWELL	3	18	0	10	31
CALLOWAY	9	54	0	13	76
CAMPBELL	23	425	1	90	539
CARLISLE	, 0	19	0	2	21
CARROLL	10	33	0	12	55
CARTER	3	99	0	6	108
CASEY	1	30	0	2	33
CHRISTIAN	33	123	0	78	234
CLARK	11	61	0	13	85
CLAY	8	83	0	17	108
CLINTON	0	34	0	8	42
CRITTENDEN	3	18	0	1	22
CUMBERLAND	1	14	0	6	21
DAVIESS	37	213	0	93	343
EDMONSON	0	15	0	1	16
ELLIOTT	0	16	0	2	18
ESTILL	3	55	0	10	68
FAYETTE	423	868	1	361	1,653
FLEMING	3	27	0	5	35
FLOYD	12	94	0	23	129
FRANKLIN	68	125	1	36	230
FULTON	24	64	0	20	108
GALLATIN	2	16	0	2	20
GARRARD	4	21	0	6	31
GRANT	4	88	0	22	114
GRAVES	32	37	1	28	98
GRAYSON	0	42	0	9	51
GREEN	0	8	0	4	12
GREENUP	6	109	1	21	137
HANCOCK	0	2	0	3	5
HARDIN	11	101	0	27	139
HARLAN	17	117	0	18	
HARRISON	4	59	0	6	
HART	0	23	0	3	
HENDERSON	52	117	. 0	60	
HENRY	4	53	0	14	
HICKMAN	7	15	0	6	
HOPKINS	50	171	0	68	289

#### BY COUNTY AND DRUG TYPE

COUNTY	OPIUM OR COCAINE AND THEIR DERIVATIVES	MARIJUANA	SYNTHETIC NARCOTICS WHICH CAN CAUSE DRUG ADDICTION	OTHER DANGEROUS NON-NARCOTIC DRUGS	TOTAL DRUG LAW ARRESTS
JACKSON	7	49	0	8	64
JEFFERSON	1,770	2,461	0	1,427	5,658
JESSAMINE	1	37	0	14	52
JOHNSON	1	21	0	5	27
KENTON	56	323	0	177	556
KNOTT	1	30	0	4	35
KNOX	5	108	0	12	125
LARUE	5	34	0	9	48
LAUREL	12	162	0	79	253
LAWRENCE	0	36	0	5	41
LEE	6	21	0	12	39
LESLIE	18	65	0	- 13	96
LETCHER	4	41	0	21	66
LEWIS	1	22	0	5	28
LINCOLN	0	49	0	4	53
LIVINGSTON	3	52	0	11	66
LOGAN	27	94	0	34	155
LYON	1	83	0	36	120
MCCRACKEN	104	239	0	80	423
MCCREARY	0	82	0	4	86
MCLEAN	0	14	0	6	20
MADISON	66	177	0	33	276
MAGOFFIN	4	34	0	7	45
MARION	16	45	0	11	72
MARSHALL	0	38	0	9	47
MARTIN	0	13	0	0	13
MASON	23	63	0	14	100
MEADE	3	38	0	6	47
MENIFEE	0	6	0	1	7
MERCER	3	36	0	7	46
METCALFE	0	8	0	1	9
MONROE	5	39	0	14	58
MONTGOMERY	1	37	0	22	60
MORGAN	0	18	0	2	20
MUHLENBERG	24	76	0	29	129
NELSON	23	145	.0	16	184
NICHOLAS	2	23	0	1	26
OHIO	1	18	0	6	25
OLDHAM	4	53	0	22	79
OWEN	3	41	0	10	54
OWSLEY	3	29	. 0	4	36
PENDLETON	0	20	0	3	23
PERRY	23	177	- 0	49	249
PIKE	26	159	0	22	207

#### BY COUNTY AND DRUG TYPE

COUNTY	OPIUM OR COCAINE AND THEIR DERIVATIVES	MARIJUANA	SYNTHETIC NARCOTICS WHICH CAN CAUSE DRUG ADDICTION	OTHER DANGEROUS NON-NARCOTIC DRUGS	TOTAL DRUG LAW ARRESTS
POWELL	6	131	0	17	154
PULASKI	4	138	0	19	161
ROBERTSON	0	7	0	0	7
ROCKCASTLE	2	77	0	11	90
ROWAN	5	122	0	15	142
RUSSELL	2	49	0	12	63
SCOTT	7	61	0	15	83
SHELBY	11	92	0	17	120
SIMPSON	73	77	0	20	170
SPENCER	0	17	0	3	20
TAYLOR	45	41	1	21	108
TODD	9	14	0	5	28
TRIGG	0	32	0	4	36
TRIMBLE	0	9	0	1	10
UNION	14	22	0	13	49
WARREN	78	257	1	104	440
WASHINGTON	5	26	0	5	36
WAYNE	1	31	0	5	37
WEBSTER	7	24	0	7	38
WHITLEY	1	65	0	2	68
WOLFE	0	23	0	4	27
WOODFORD	3	53	0	11	67
TOTAL	3,508	11,429	12	3,978	18,927

#### BY AREA DEVELOPMENT AND DRUG TYPE

(data provided by Administrative Office of the Courts)

AREA DEVELOPMENT DISTRICTS	OPIUM OR COCAINE AND THEIR DERIVATIVES	MARIJUANA	SYNTHETIC NARCOTICS WHICH CAN CAUSE DRUG ADDICTION	OTHER DANGEROUS NON-NARCOTIC DRUGS	TOTAL DRUG LAW ARRESTS
PURCHASE	121	574	0	197	892
PENNYRILE	154	669	0	201	1,024
GREEN RIVER	85	514	0	213	812
BARREN RIVER	189	706	1	228	1,124
LINCOLN TRAIL	120	488	0	116	724
KIPDA	2,064	3,063	0	1,000	6,127
NORTHERN KENTUCKY	141	1,534	0	357	2,032
BUFFALO TRACE	9	182	0	21	212
GATEWAY	24	223	0	47	294
FIVCO	26	411	3	53	493
BIG SANDY	60	333	1	94	488
KENTUCKY RIVER	48	401	0	93	542
CUMBERLAND VALLEY	129	827	1	222	1,179
LAKE CUMBERLAND	49	489	0	87	625
BLUEGRASS	484	2,011	6	476	2,977
PARK SECURITY	0	0	0	0	0
OTHER AGENCIES	0	0	0	0	0
TOTAL	3,703	12,425	12	3,405	19,545

#### BY COUNTY AND DRUG TYPE

AREA DEVELOPMENT DISTRICTS	OPIUM OR COCAINE AND THEIR DERIVATIVES	MARIJUANA	SYNTHETIC NARCOTICS WHICH CAN CAUSE DRUG ADDICTION	OTHER DANGEROUS NON-NARCOTIC DRUGS	TOTAL DRUG LAW ARRESTS
ADAIR	1	31	0	6	38
ALLEN	0	47	0	17	64
ANDERSON	0	23	0	1	24
BALLARD	2	78	0	8	88
BARREN	4	121	0	21	146
BATH	6	19	0	0	25
BELL	38	103	0	17	158
BOONE	17	449	0	53	519
BOURBON	37	117	0	23	177
BOYD	12	155	3	32	202

### 1996 DRUG ARRESTS

#### BY COUNTY AND DRUG TYPE

(data provided by Administrative Office of the Courts)

COUNTY	OPIUM OR COCAINE AND THEIR DERIVATIVES	MARIJUANA	SYNTHETIC NARCOTICS WHICH CAN CAUSE DRUG ADDICTION	OTHER DANGEROUS NON-NARCOTIC DRUGS	TOTAL DRUG LAW ARRESTS
BOYLE	8	48	0	7	63
BRACKEN	0	10	0	1	11
BREATHITT	1	54	0	5	60
BRECKINRIDGE	0	31	0	0	31
BULLITT	4	163	0	25	192
BUTLER	0	33	0	5	38
CALDWELL	7	27	0	7	41
CALLOWAY	20	79	0	27	126
CAMPBELL	44	432	0	101	577
CARLISLE	0	35	0	1	36
CARROLL	1	59	0	5	65
CARTER	3	81	0	1	85
CASEY	2	41	0	5	48
CHRISTIAN	62	223	0	.86	371
CLARK	6	89	2	14	111
CLAY	5	91	0	19	115
CLINTON	0	31	0	4	35
CRITTENDEN	1	6	0	4	11
CUMBERLAND	0	7	0	0	7
DAVIESS	24	193	0	71	288
EDMONSON	2	23	0	14	39
ELLIOTT	0	35	0	3	38
ESTILL	4	40	0	5	49
FAYETTE	306	810	0	281	1,397
FLEMING	0	29	0	1	30
FLOYD	18	66	1	21	106
FRANKLIN	45	188	0	30	263
FULTON	30	49	0	31	110
GALLATIN	0	20	0	4	24
GARRARD	16	20	0	1	37
GRANT	2	68	- 0	19	89
GRAVES	19	33	0	32	84
GRAYSON	4	26	0	1	31
GREEN	1	14	0	6	
GREENUP	10	101	0	14	
HANCOCK	0	9	0	4	
HARDIN	21	156	0	47	224
HARLAN	39	171	0	63	
HARRISON	2	71	0	5	
HART	7	21	0	3	
HENDERSON	18	136	- 0	48	
HENRY	2	89	0	20	
HICKMAN	1	- 11	0	3	
HOPKINS	56	168	0	63	287

### 1996 DRUG ARRESTS

#### BY COUNTY AND DRUG TYPE

(data provided by Administrative Office of the Courts)

COUNTY	OPIUM OR COCAINE AND THEIR DERIVATIVES	MARIJUANA	SYNTHETIC NARCOTICS WHICH CAN CAUSE DRUG ADDICTION	OTHER DANGEROUS NON-NARCOTIC DRUGS	TOTAL DRUG LAW ARRESTS
JACKSON	4	69	0	6	79
JEFFERSON	1,978	2,558	0	888	5,424
JESSAMINE	0	43	. 0	7	50
JOHNSON	2	29	0	7	38
KENTON	77	470	0	168	715
KNOTT	10	45	0	13	68
KNOX	14	70	0	21	105
LARUE	4	34	0	7	45
LAUREL	12	166	1	53	232
LAWRENCE	1	39	0	3	43
LEE	1	20	0	6	27
LESLIE	9	43	0	14	66
LETCHER	6	49	0	22	77
LEWIS	1	36	0	1	38
LINCOLN	1	34	4	3	42
LIVINGSTON	3	60	0	6	69
LOGAN	21	78	0	40	139
LYON	2	74	0	11	87
MCCRACKEN	48	254	0	75	377
MCCREARY	- 4	119	0	9	132
MCLEAN	0	7	0	16	23
MADISON	22	193	0	36	251
MAGOFFIN	7	42	0	16	65
MARION	47	19	0	17	83
MARSHALL	1	35	0	20	56
MARTIN	9	13	0	2	24
MASON	8	103	0	17	128
MEADE	3	59	0	21	83
MENIFEE	0	17	0	2	19
MERCER	13	52	0	11	76
METCALFE	0	26	0	3	29
MONROE	18	39	0	18	75
MONTGOMERY	18	56	0	17	91
MORGAN	0	27	0	5	32
MUHLENBERG	15	71	- 0	14	100
NELSON	23	136	0	19	178
NICHOLAS	1	25	0	15	41
OHIO	1	28	0	7	36
OLDHAM	27	83	0	35	145
OWEN	0	13	0	1	14
OWSLEY .	4	54	. 0	5	63
PENDLETON	0	23	0	6	29
PERRY	17	121	0	24	162
PIKE	24	183	0	48	255

## 1996 DRUG ARRESTS

#### BY COUNTY AND DRUG TYPE

(data provided by Administrative Office of the Courts)

COUNTY	OPIUM OR COCAINE AND THEIR DERIVATIVES	MARIJUANA	SYNTHETIC NARCOTICS WHICH CAN CAUSE DRUG ADDICTION	OTHER DANGEROUS NON-NARCOTIC DRUGS	TOTAL DRUG LAW ARRESTS
POWELL	- 5	62	0	7	74
PULASKI	6	111	0	16	133
ROBERTSON	0	4	0	1	5
ROCKCASTLE	11	104	0	37	152
ROWAN	0	104	0	23	127
RUSSELL	5	75	0	12	92
SCOTT	12	133	0	20	165
SHELBY	53	116	0	28	197
SIMPSON	27	94	0	22	143
SPENCER	0	29	0	1	30
TAYLOR	23	34	0	23	80
TODD	8	25	0	2	35
TRIGG	0	15	0	8	23
TRIMBLE	0	25	0	3	28
UNION	14	13	0	12	39
WARREN	131	328	1	128	588
WASHINGTON	18	27	0	4	49
WAYNE	7	26	0	6	39
WEBSTER	7	24	0	12	43
WHITLEY	6	.53	0	6	65
WOLFE	0	15	0	4	19
WOODFORD	6	63	0	10	79
TOTAL	3,703	12,425	12	3,405	19,545

	_ A	AGE			SEX			RAC	E		
COUNTY	ADULT	JUV	UNK	MALE	FEMALE	UNK	BLACK	WHITE	OTHER	UNK	TOTAL
HANCOCK	41	0	0	27	12	2	1	38	0	2	41
HARDIN	615	6	0	529	92	0	104	505	7	5	621
HARLAN	533	8	0	462	77	2	21	515	0	5	541
HARRISON	179	0	0	158	21	0	9	166	0	4	179
HART	138	5	0	126	15	2	18	120	0	5	143
HENDERSON	415	4	0	357	58	4	45	369	0	5	419
HENRY	220	1	0	194	25	2	14	195	5	7	221
HICKMAN	50	0	0	44	6	0	11	39	0	0	50
HOPKINS	504	9	0	451	60	2	62	445	2	4	513
JACKSON	134	5	0	124	15	0	0	139	0	0	139
JEFFERSON	320	0	0	92	6	222	16	81	0	223	320
JESSAMINE	302	2	0	254	48	2	9	291	0	4	304
JOHNSON	- 233	0	0	199	31	3	0	230	0	3	233
KENTON	1,205	10	0	999	213	3	40	1,165	3	7	1,215
KNOTT	170	5	0	158	15	2	0	173	0	2	175
KNOX	348	4	0	292	58	2	3	346	0	3	352
LARUE	113	0	0	99	12	2	13	98	0	2	113
LAUREL	676	10	0	591	86	9	17	652	2	15	686
LAWRENCE	217	6	0	190	28	5	1	216	0	6	223
LEE	97	6	0	91	8	4	0	96	0	7	103
LESLIE	133	3	0	128	7	1	0	133	0	3	136
LETCHER	218	2	0	193	19	8	2	210	0	8	220
LEWIS	93	2	0	89	4	2	0	92	0	3	95
LINCOLN	178	3	0	167	13	1	6	168	0	7	181
LIVINGSTON	125	0	0	107	17	1	4	120	0	1	125
LOGAN	214	8	0	201	20	1	42	175	0	5	222
LYON	116	0	0	104	11	1	9	103	2	2	116
MCCRACKEN	1,021	9	0	876	150	4	85	934	3	8	1,030
MCCREARY	175	4	0	164	130	2	0	177	0	2	179
MCLEAN	31	1	0	29	3	0	0	32	0	0	32
MADISON	1,257	8	0	1,065	187	13	83	1,162	1	19	1,265
MAGOFFIN	142	1	0	131	9	3	0	140	0	3	143
MARION	256	10	0	223	41	2	12	248	0	6	266
MARSHALL	173	1	0	151	23	0	2	170	0	2	174
MARTIN	151	3	0	142	10	2	0	152	0	2	154
MASON	190	3	0	152	39	2	7	181	0	5	193
MEADE	319	1	0	293	26	1	16	297	5	2	320
MENIFEE	33	0	0	31	20	0	0	33	0	0	33
MERCER	150	2	0	134	18	0	9	139	2	2	152
METCALFE	62	1	0	57	- 6	0	2	60	0	1	63
MONROE	112	2	0	104	10	0	9	103	1	1	114
MONTGOMERY	189	1	0	156	33	1	8	172	3	7	190
MORGAN	71	1	0	70	2	0	0	72	0	0	72
MUHLENBERG	291	6	0	250	. 45	2	12	283	0	2	297
NELSON	232	2	0	206	26	2	16	209	2	7	234
NICHOLAS	56	1	0	47	9	1	0	56	0	1	57
OHIO	184	0	0	161	23	0	2	180	1	1	184
OLDHAM	152	2	0	132	22	0	10	138	2	4	154
OWEN	55	0	0	54	1	0	3	50	0	2	55
OWSLEY	81	1	0	72	9	1	0	81	0	1	82
		GE	U	14	SEX		V	RAC		*	0.2
	4.	a top mer			NAME OF TAXABLE PARTY.			1411			

COUNTY	ADULT	JUV	UNK	MALE	FEMALE	UNK	BLACK	WHITE	OTHER	UNK	TOTAL
PENDLETON	118	0	0	100	18	0	0	116	0	2	118
PERRY	664	4	0	584	81	3	14	644	0	10	668
PIKE	692	10	0	616	77	9	3	685	0	14	702
POWELL	146	2	0	138	9	1	3	142	0	3	148
PULASKI	462	3	0	392	70	3	6	455	0	4	465
ROBERTSON	6	0	0	6	0	0	0	6	0	0	6
ROCKCASTLE	250	1	0	226	24	1	4	246	0	1	251
ROWAN	349	1	0	308	39	3	3	342	1	4	350
RUSSELL	189	0	0	159	24	6	1	179	0	9	189
SCOTT	159	1	0	141	17	2	9	147	0	4	160
SHELBY	301	2	0	257	45	1	27	246	0	30	303
SIMPSON	147	5	0	121	27	4	14	131	3	4	152
SPENCER	64	1	0	57	. 8	0	0	63	0	2	65
TAYLOR	190	2	0	167	20	5	13	172	0	7	192
TODD	50	1	0	43	8	0	8	40	0	3	51
TRIGG	159	5	0	143	21	0	38	124	0	2	164
TRIMBLE	64	0	0	54	9	1	1	60	1	2	64
UNION	185	3	0	165	23	0	24	163	.0	1	188
WARREN	1,145	11	0	975	176	5	98	1,034	7	17	1,156
WASHINGTON	71	2	0	71	2	0	11	62	0	0	73
WAYNE	82	3	0	78	6	1	4	79	1	1	85
WEBSTER	62	4	0	58	8	0	9	56	0	1	66
WHITLEY	229	2	0	208	22	1	1	225	0	5	231
WOLFE	82	3	0	77	8	0	0	85	0	0	85
WOODFORD	295	1	0	249	46	1	26	263	1	6	296
STATE TOTALS	33,428	362	0	28,763	4,560	467	2,004	30,938	82	766	33,790

#### 1996 DUI ARRESTS BY AGE, SEX, AND RACE

(data provided by Administrative Office of the Courts)

Due to computer problems experienced by the Kentucky State Police (explained in detail on page 3 of this publication), we regret that we are unable to provide the total number of DUI arrests for individual agencies. The figures provided under this category for 1996 were supplied to us by the Administrative Office of the Courts.

	S DE N	AGE			SEX	100		RAC	CE		
COUNTY	ADULT	JUV	UNK	MALE	FEMALE	UNK	BLACK	WHITE	OTHER	UNK	TOTAL
ADAIR	222	5	0	202	24	1	9	214	0	4	227
ALLEN	113	1	0	101	12	1	2	108	0	4	114
ANDERSON	166	3	0	151	18	0	6	162	0	1	169
BALLARD	148	1	0	127	20	2	22	121	1	5	149
BARREN	331	2	0	270	58	5	17	300	1	15	333
BATH	95	4	0	87	11	1	0	98	0	1	99
BELL	469	16	0	418	66	1	11	468	0	6	485
BOONE	642	2	0	516	124	4	13	624	1	6	644
BOURBON	283	2	0	236	48	1	19	260	0	6	285
BOYD	383	5	0	318	64	6	13	366	1	8	388
BOYLE	176	1	0	141	34	2	18	156	0	3	177
BRACKEN	58	0	0	50	8	0	2	54	0	2	58
BREATHITT	181	3	0	165	18	1	0	183	0	1	184
BRECKINRIDGE	83	0	0	75	8	0	2	79	0	2	83
BULLITT	655	6	0	574	82	5	9	638	0	14	661
BUTLER	106	2	0	95	11	2	0	103	0	5	108
CALDWELL	77	1	0	73	4	1	5	72	0	1	78
CALLOWAY	405	12	0	347	69	1	15	398	1	3	417
CAMPBELL	733	6	0	604	134	1	16	718	2	3	739
CARLISLE	41	1	0	40	2	0	3	39	0	0	42
CARROLL	226	2	0	188	40	0	8	217	1	2	228
CARTER	195	4	0	176	21	2	0	195	1	3	199
CASEY	200	3	0	173	30	0	1	196	1	5	203
CHRISTIAN	688	4	0	611	79	2	235	441	5	11	692
CLARK	358	6	0	303	59	2	8	346	2	8	364
CLAY	312 147	4	0	285 127	28	2	0	308 149	0	2	315 151
CRITTENDEN	54	1	0	47	7	1	- 1	52	0	2	55
CUMBERLAND	78	0	0	64	13	1	1	76	0	1	78
DAVIESS	659	8	0	560	105	2	33	627	- 1	6	667
EDMONSON	78	1	0	72	5	2	1	75	0	3	79
ELLIOTT	56	1	0	51	6	0	0	57	0	0	57
ESTILL	145	5	0	130	19	1	0	148	0	2	150
FAYETTE	2,653	17	0	2,130	528	12	300	2,348	7	15	2,670
FLEMING	64	1	0	59	6	0	4	59	0	2	65
FLOYD	564	6	0	495	67	8	5	554	0	11	570
FRANKLIN	639	4	0	508	128	7	73	563	0	7	643
FULTON	162	0	0	135	27	0	37	125	0	0	162
GALLATIN	100	0	0	89	10	1	9	89	0	2	100
GARRARD	94	2	0	83	11	2	7	88	0	1	96
GRANT	254	1	0	219	28	8	8	236	3	8	255
GRAVES	312	3	0	269	44	2	27	281	0	7	315
GRAYSON	163	5	0	149	12	7	0	159	0	9	168
GREEN	31	0	0	29	2	0	1	30	0	0	31
GREENUP	286	1	0	242	42	3	5	277	0	5	287

	-interes	AGE			SEX	A STATE OF	FONE LA	RAC	CE		
COUNTY	ADULT	JUV	UNK	MALE	FEMALE	UNK	BLACK	WHITE	OTHER	UNK	TOTAL
HANCOCK	37	0	0	33	4	0	1	35	0	1	37
HARDIN	693	10	0	615	87	1	108	584	6	5	703
HARLAN	516	7	0	433	90	0	23	494	0	6	523
HARRISON	224	5	0	195	33	1	14	206	2	7	229
HART	177	4	0	162	19	0	23	155	0	3	181
HENDERSON	476	7	0	403	76	4	48	430	0	5	483
HENRY	223	0	0	196	25	2	15	199	5	4	223
HICKMAN	33	0	0	26	7	0	7	26	0	0	33
HOPKINS	473	9	0	416	65	1	39	436	1	6	482
JACKSON	147	3	0	132	17	1	0	149	0	1	150
JEFFERSON	244	0	0	62	2	180	12	48	0	184	244
JESSAMINE	310	1	0	262	44	5	0	302	1	8	311
JOHNSON	229	1	0	193	35	2	1	226	1	2	230
KENTON	1,387	6	0	1,128	258	7	43	1,330	8	12	1,393
KNOTT	188	2	0	175	14	1	0	189	0	1	190
KNOX	436	-11	0	387	56	4	2	436	1	8	447
LARUE	99	2	0	88	13	0	7	91	1	2	101
LAUREL	511	10	0	450	67	4	15	502	0	4	521
LAWRENCE	168	4	0	151	19	2	2	166	0	4	172
LEE	90	5	0	87	6	2	0	92	0	3	95
LESLIE	124	3	0	110	17	0	0	124	1	2	127
LETCHER	156	5	0	133	24	4	3	153	0	5	161
LEWIS	83	0	0	74	9	0	0	83	0	0	83
LINCOLN	136	6	- 0	131	8	3	4	124	0	14	142
LIVINGSTON	166	3	0	147	22	0	2	165	0	2	169
LOGAN	240	5	0	210	35	0	44	200	0	1	245
LYON	126	3	0	117	10	2	13	114	. 0	2	129
MCCRACKEN	904	5	0	755	152	2	70	827	2	10	909
MCCREARY	246	3	0	203	42	4	0	241	0	8	249
MCLEAN	48	0	0	44	4	0	0	46	1	1	48
MADISON	1,035	13	0	863	175	10	42	991	1	14	1,048
MAGOFFIN	163	1	0	144	18	2	0	161	0	3	164
MARION	211	10	0	182	35	4	9	204	0	8	221
MARSHALL	140	1	0	122	17	2	2	135	0	4	141
MARTIN	153	1	0	125	28	1	1	150	0	3	154
MASON	165	2	0	139	25	3	7	151	0	9	167
MEADE	367	3	0	340	30	0	20	348	1	1	370
MENIFEE	25	0	0	20	5	0	0	25	0	0	25
MERCER	230	7	0	204	31	2	17	214	0	6	237
METCALFE	87	4	0	82	9	0	1	88	0	2	91
MONROE	107	3	0	102	8	0	6	100	0	4	110
MONTGOMERY	176	3	0	158	21	0	2	173	3	1	179
MORGAN	97	2	0	87	12	0	0	97	0	2	99
MUHLENBERG	260	6	0	239	27	0	13	250	1	2	266
NELSON	265	4	0	239	26	4	17	239	0	13	269
NICHOLAS	68	0	0	64	4	0	0	68	0	0	68
OHIO	176	2	0	161	17	0	3	174	0	1	178
OLDHAM	198	5	0	177	25	1	5	185	2	11	203
OWEN	33	0	0	30	3	0	4	28	0	1	33
OWSLEY	95	6	0	82	17	2	1	97	0	3	101

		AGE		0.00	SEX	11-16-		RAC	CE		
COUNTY	ADULT	JUV	UNK	MALE	FEMALE	UNK	BLACK	WHITE	OTHER	UNK	TOTAL
PENDLETON	116	4	0	105	15	0	1	118	0	1	120
PERRY	478	6	0	395	83	6	6	471	0	7	484
PIKE	743	13	0	648	100	8	3	737	0	16	756
POWELL	140	6	0	127	17	2	1	141	0	4	146
PULASKI	532	7	0	467	. 67	5	6	523	1	9	539
ROBERTSON	12	1	0	12	1	0	0	12	0	1	13
ROCKCASTLE	397	11	0	363	41	4	4	397	0	7	408
ROWAN	298	2	0	251	45	4	3	291	0	6	300
RUSSELL	205	5	0	182	25	3	1	203	2	4	210
SCOTT	234	1	0	203	31	1	16	215	2	2	235
SHELBY	309	4	0	265	47	1	40	250	1	22	313
SIMPSON	168	2	0	146	23	1	26	141	1	2	170
SPENCER	61	0	0	54	6	1	2	58	0	1	61
TAYLOR	236	2	0	200	35	3	17	215	0	6	238
TODD	63	1	0	56	6	2	16	47	0	1	64
TRIGG	157	0	0	144	13	0	25	131	1	0	157
TRIMBLE	38	0	0	32	3	3	0	33	0	5	38
UNION	188	2	0	158	31	1	29	159	0	2	190
WARREN	1,379	19	0	1,181	211	6	101	1,270	3	24	1,398
WASHINGTON	70	2	0	65	7	0	12	60	0	0	72
WAYNE	79	1	0	76	4	0	3	77	0	0	80
WEBSTER	56	0	0	50	6	0	2	53	0	1	56
WHITLEY	229	3	0	212	20	0	2	227	0	3	232
WOLFE	78	0	0	72	5	1	0	76	1	1	78
WOODFORD	226	3	0	193	34	2	22	197	1	9	229
STATE TOTALS	33,318	443	0	28,519	4,823	419	1,934	31,010	79	738	33,761

	IME CIV		TOTAL EMPLOYEES	
ALBANY	IALE	TOTAL		
ALEXANDRIA ALLEN ANCHORAGE 9 1 100 2 ASHLAND 48 2 50 1 AUBURN 2 0 2 0 2 0 AUDUBON PARK AUGUSTA AUGUSTA AUGUSTA BARBOURVILLE 12 0 12 1 BARDSTOWN 16 1 17 1 BARDWELL 2 0 2 0 2 0 BEATTYVILE 5 0 5 0 5 0 BEAVER DAM 4 0 4 0 BELLEFONTE 1 0 0 1 0 BENTON 1 1 0 0 BEREA 1 18 1 19 3 BLOOMFIELD 2 0 2 0 BOWLING GREEN 85 7 92 1 BRANDENBURG 4 0 4 0 BROOKSVILLE 1 0 1 0 BROOKSVILLE 1 0 0 1	0	0	1	
ALLEN ANCHORAGE 9 1 1 10 2 ANCHORAGE ASHLAND 48 2 50 1 AUBURN 2 0 2 0 AUDUBON PARK 7 0 7 0 AUGUSTA 2 0 12 1 BARBOURVILLE 112 0 112 1 BARDSTOWN 16 1 17 11 BARDWELL 2 0 2 0 2 0 BEATTYVILLE 5 0 5 0 5 BEAVER DAM 4 0 4 0 BELLEFONTE 1 0 1 0 1 BELLEVUE 9 1 10 0 BENHAM 2 0 2 0 2 0 BENHAM 2 0 0 2 0 BENTON 7 0 7 0 7 BENTON 7 0 7 0 7 BERRA 18 1 19 3 BLOOMFIELD 9 0 2 0 2 0 BOWLING GREEN BRANDENBURG 4 0 4 0 BROOKSVILLE 1 0 1 0 1 0 BROOKSVILLE 1 0 1 0 1 0 BROOKSVILLE 1 0 0 1 0 BROWSVILLE 1 0 1 0 BROWSVILLE 1 0 0 1 0 CADIZ CALIBURG 1 0 0 0 0 CADIZ CALIBURG 1 0 0 0 0 0 CAMPTON 1 0 0 0 0 CAMPELLSVILLE 1 0 1 0 1 0 CAMPENDN 1 0 0 1 0 CAMPBELLSURG 7 0 7 0 CARPICLE 1 0 1 0 CARPILLE 1 0 1 0 CARPICURY 1 0 0 0	1	3	8	
ANCHORAGE 9 1 10 2 ASHLAND 48 2 50 1 AUBURN 2 0 2 0 AUDUBON PARK 7 0 7 0 7 0 AUGUSTA 2 0 12 1 BARBOURVILLE 12 0 12 1 BARDSTOWN 16 1 17 1 BARDWELL 2 0 2 0 2 0 BEATTYVILLE 5 0 5 0 5 0 BEAVER DAM 4 0 4 0 BELLEFONTE 1 0 1 0 0 BENTON 7 0 7 0 BENHAM 2 0 0 2 0 BENTON 7 0 7 0 7 0 BENHAM 2 0 0 2 0 0 BENTON 7 0 7 0 7 0 BENHAM 8 1 19 3 BLOOMFIELD 9 1 10 0 0 BEREA 18 1 19 3 BLOOMFIELD 2 0 2 0 BRANDENBURG 4 0 4 0 BROOKSVILLE 1 0 1 0 1 0 BROOKSVILLE 1 0 1 0 1 0 BROWNSVILLE 1 0 1 0 1 0 BURGIN 2 0 2 0 2 0 BOWING GREEN 85 7 92 1 BROWNSVILLE 1 0 1 0 1 0 BURGIN 2 0 2 0 2 0 BURKESVILLE 4 0 4 1 0 BURGIN 2 0 2 0 2 0 BURKESVILLE 1 0 1 0 1 0 BURLER 0 0 0 0 0 0 CALHOUN 2 0 2 0 0 CALHOUN 2 0 2 0 0 CAMPBELLSBURG 1 0 1 0 1 0 CAMPBELLSBURG 1 0 1 0 1 0 CALYON 1 0 0 0 0 0 0 0 0 0 0 0 0 0 0 0 0 0 0	0	0	9	
ASHLAND  AUBURN  2  0  2  0  2  0  AUDUBON PARK  7  0  7  0  AUGUSTA  2  0  2  0  BARBOURVILLE  12  0  12  1  BARDSTOWN  16  1  17  1  BARDWELL  2  0  2  0  BEATTYVILLE  5  0  BEAVER DAM  4  0  4  0  BELLEFONTE  1  BELLEVUE  9  1  1  0  1  0  BENHAM  2  0  2  0  2  0  BERAA  18  1  19  3  BLOOMFIELD  BOWLING GREEN  BRODHEAD  BROOKSVILLE  1  BRODEAD  BROOKSVILLE  1  BROOKSVILLE  1  BROOKSVILLE  1  BURGIN  BURGIN  BURGIN  CADIZ  CAMPBELLSURG  1  CAMPBELLSURG  1  CAMPBELLSURG  7  0  7  0  7  0  7  0  0  0  0  0  0	0	0	1	
AUBURN	2	4	14	
AUDUBON PARK AUGUSTA AUGUSTA 2 0 12 1 BARBOURVILLE 12 0 12 1 BARDSTOWN 16 1 17 1 BARDWELL 2 0 2 0 2 0 BEATTYVILLE 5 0 BEAVER DAM 4 0 BELLEFONTE 1 1 0 1 0 BENHAM 2 0 0 2 0 BENHAM 2 0 0 2 0 BENTON 7 0 7 0 7 0 0 BEREA 18 1 19 3 BLOOMFIELD 7 0 BOWLING GREEN 85 7 92 1 BRANDENBURG 4 0 BROOKSVILLE 2 0 2 0 2 0 BROWSVILLE 1 0 1 0 BROWSVILLE 1 CARDIZ 5 0 CALHOUN 2 CALHOUN 1 CAMPBELLSBURG 1 CARROLLTON 1 CARR	6	7	57	
AUGUSTA  BARBOURVILLE  BARDSTOWN  16  11  17  1  BARDSTOWN  16  11  17  1  BARDSTOWN  16  11  17  1  BARDWELL  2  0  2  0  2  0  BARLOW  2  0  BEATTYVILLE  5  0  5  0  5  0  BEAVER DAM  4  0  4  0  BELLEFONTE  1  1  0  1  0  BELLEVUE  9  1  10  0  BENTON  7  0  7  0  7  0  BENTON  BERA  18  1  19  3  BLOOMFIELD  2  0  2  0  BOWLING GREEN  85  7  92  1  BRANDENBURG  4  0  BRODHEAD  1  0  BRODHEAD  1  BROOKSVILLE  2  0  2  0  BROWNSVILLE  1  0  1  0  BURGIN  2  0  2  0  BURKESVILLE  4  0  4  0  4  1  BURNSIDE  4  0  4  0  4  0  CALHOUN  2  0  CALHOUN  2  0  CAMPBELLSBURG  1  0  1  0  1  0  CAMPBELLSURG  1  0  1  0  CAMPBELLSURG  1  0  1  0  CAMPBELLSURG  1  0  0  0  0  CALHOUN  1  CAMPBELLSURG  1  0  1  0  CAMPBELLSURG  1  0  1  0  1  0  CAMPBELLSURG  1  0  1  0  CAMPBELLSURG  1  0  1  0  CAMPSILLE  1  0  1  0  CAMPBELLSURG  1  0  1  0  CAMPBELLSURG  1  0  1  0  CAMPSILLE  1  0  1  0  CANPSILLE  1  0  1  0  CAMPSILLE  1  1  0  1  0  CAMPSILLE  1  0  1  0  CARROLLTON  1  0  CARROLLTON  1  0  CATLETTSBURG  7  0  7  0  7  0  CATLETTSBURG  7  0  7  0  CARROLLTON  1  1  0  CATLETTSBURG  7  0  7  0  CATLETTSBURG  7  0  0  0  0  CATLETTSBURG  7  0  7  0  CATLETTSBURG  7  0  0  0  0  CATLETTSBURG  7  0  0  0  0  CATLETTSBURG  7  0  0  0  0  0  CATLETTSBURG  7  0  0  0  0  0  CATLETTSBURG  7  0  0  0  0  0  0  0  CATLETTSBURG  7  0  0  0  0  0  0  0  0  0  0  0  0	0	0	2	
BARBOURVILLE         12         0         12         1           BARDSTOWN         16         1         17         1           BARDWELL         2         0         2         0           BARLOW         2         0         2         0           BEATTYVILLE         5         0         5         0           BEAVER DAM         4         0         4         0           BELLEFONTE         1         0         1         0           BELLEFONTE         1         0         7         0           BENAM         1         1         0         7         0           BENAM         1 <td< td=""><td>1</td><td>1</td><td>8</td></td<>	1	1	8	
BARDSTOWN   16	0	0	2	
BARDWELL         2         0         2         0           BARLOW         2         0         2         0           BEATTYVILLE         5         0         5         0           BEAVER DAM         4         0         4         0           BELEVUE         9         1         10         0           BENHAM         2         0         2         0           BENTON         7         0         7         0           BEREA         18         1         19         3           BLOOMFIELD         2         0         2         0           BOWLING GREEN         85         7         92         1           BRANDENBURG         4         0         4         0           BROWINSULLE         2         0         2         0           BROWNSVILLE         1         0         1         0           BURKESVILLE         4         0         4         0           BURKESVILLE         4         0         4         0           BUTLER         0         0         0         0           CADIZ         5         0         5	2	3	15	
BARLOW         2         0         2         0           BEATTYVILLE         5         0         5         0           BEAVER DAM         4         0         4         0           BELLEFONTE         1         0         1         0           BELLEVUE         9         1         10         0           BENHAM         2         0         2         0           BENTON         7         0         7         0           BENTON         7         0         7         0           BENDOMFIELD         2         0         2         0           BEOWING GREEN         85         7         92         1           BROWLING GREEN         <	3	4	21	
BARLOW         2         0         2         0           BEATTYVILLE         5         0         5         0           BEAVER DAM         4         0         4         0           BELLEFONTE         1         0         1         0           BELLEVUE         9         1         10         0           BENHAM         2         0         2         0           BENTON         7         0         7         0           BEREA         18         1         19         3           BLOOMFIELD         2         0         2         0           BUCOMFIELD         2         0         2         0           BOWLING GREEN         85         7         92         1           BROWLING GREEN         85         7         92         1           BRODHEAD         1         0         1         0           BROOKSVILLE         2         0         2         0           BOWNSVILLE         1         0         1         0           BURKESVILLE         4         0         4         1           BURKESVILLE         4         0	0	0	2	
BEATTYVILLE         5         0         5         0           BEAVER DAM         4         0         4         0           BELLEFONTE         1         0         1         0           BELLEVUE         9         1         10         0           BENHAM         2         0         2         0           BENTON         7         0         7         0           BEREA         18         1         19         3           BLOOMFIELD         2         0         2         0           BOWLING GREEN         85         7         92         1           BRODHEAD         1         0         1         0           BROWSVILLE         2         0         2         0           BROWNSVILLE         1         0         1         0           BURKESVILLE         4         0         4         1           BURKESVILLE         4         0         4         1           BURLER         0         0         0         0         0           CADIZ         5         0         5         0         0           CAHUER         4	0	0	2	
BEAVER DAM         4         0         4         0           BELLEFONTE         1         0         1         0           BELLEVUE         9         1         10         0           BENHAM         2         0         2         0           BENTON         7         0         7         0           BEREA         18         1         19         3           BLOOMFIELD         2         0         2         0           BOWLING GREEN         85         7         92         1           BRANDENBURG         4         0         4         0         4         0           BROOKSVILLE         2         0         2         0         2         0	0	0	5	
BELLEFONTE         1         0         1         0           BELLEVUE         9         1         10         0           BENHAM         2         0         2         0           BENTON         7         0         7         0           BEREA         18         1         19         3           BLOOMFIELD         2         0         2         0           BOWLING GREEN         85         7         92         1           BRANDENBURG         4         0         4         0           BRODHEAD         1         0         1         0           BROWNSVILLE         2         0         2         0           BOWNSVILLE         1         0         1         0           BURKESVILLE         4         0         4         1           BURKESVILLE         4         0         4         1           BUTLER         0         0         0         0           CADIZ         5         0         5         0           CALHOUN         2         0         2         0         2           CALHOUN         2         0	0	0	4	
BELLEVUE         9         1         10         0           BENHAM         2         0         2         0           BENTON         7         0         7         0           BEREA         18         1         19         3           BLOOMFIELD         2         0         2         0           BOWLING GREEN         85         7         92         1           BRANDENBURG         4         0         4         0           BRODHEAD         1         0         1         0           BROWNSVILLE         2         0         2         0           BOWNSVILLE         1         0         1         0           BURGIN         2         0         2         0           BURKESVILLE         4         0         4         1           BURNSIDE         4         0         4         1           BUTLER         0         0         0         0           CADIZ         5         0         5         0           CALUE         4         0         4         0           BUTLER         0         0         0	0	0	1	
BENHAM         2         0         2         0           BENTON         7         0         7         0           BEREA         18         1         19         3           BLOOMFIELD         2         0         2         0           BOWLING GREEN         85         7         92         1           BRANDENBURG         4         0         4         0           BRODHEAD         1         0         1         0           BROWSVILLE         2         0         2         0           BROWNSVILLE         1         0         1         0           BURGIN         2         0         2         0           BURKESVILLE         4         0         4         1           BURNSIDE         4         0         4         1           BUTLER         0         0         0         0         0           CADIZ         5         0         5         0         0           CALHOUN         2         0         2         0         0           CAMPBELLSBURG         1         0         1         0         1         0	1	1	11	
BENTON         7         0         7         0           BEREA         18         1         19         3           BLOOMFIELD         2         0         2         0           BOWLING GREEN         85         7         92         1           BRANDENBURG         4         0         4         0           BRODHEAD         1         0         1         0           BROWSVILLE         2         0         2         0           BROWNSVILLE         1         0         1         0           BURGIN         2         0         2         0           BURKESVILLE         4         0         4         1           BUTLER         0         0         0         0           BUTLER         0         0         0         0           CADIZ         5         0         5         0           CALHOUN         2         0         2         0           CALVERT CITY         4         0         4         0           CAMPBELLSBURG         1         0         1         0           CAMPTON         1         0         1	0	0	2	
BEREA         18         1         19         3           BLOOMFIELD         2         0         2         0           BOWLING GREEN         85         7         92         1           BRANDENBURG         4         0         4         0           BRODHEAD         1         0         1         0           BROOKSVILLE         2         0         2         0           BOWNSVILLE         1         0         1         0           BURKESVILLE         4         0         4         1           BURNSIDE         4         0         4         0           BUTLER         0         0         0         0           CADIZ         5         0         5         0           CAHOUN         2         0         2         0           CALHOUN         2         0         2         0           CAMPBELLSBURG         1         0         1         0           CAMPBELLSBURG         1         0         1         0           CAMPSULLE         1         0         1         0           CAREJILE         1         0         1	1	1	8	
BLOOMFIELD         2         0         2         0           BOWLING GREEN         85         7         92         1           BRANDENBURG         4         0         4         0           BRODHEAD         1         0         1         0           BROOKSVILLE         2         0         2         0           BROWNSVILLE         1         0         1         0           BURGIN         2         0         2         0           BURKESVILLE         4         0         4         1           BURNSIDE         4         0         4         0           BUTLER         0         0         0         0           CADIZ         5         0         5         0           CAHOUN         2         0         2         0           CALHOUN         2         0         2         0           CAMPBELLSBURG         1         0         1         0           CAMPBELLSBURG         1         0         1         0           CAMPTON         1         0         1         0           CAREJILE         1         0         1 </td <td>3</td> <td>6</td> <td>25</td>	3	6	25	
BOWLING GREEN         85         7         92         1           BRANDENBURG         4         0         4         0           BRODHEAD         1         0         1         0           BROWSVILLE         2         0         2         0           BROWNSVILLE         1         0         1         0           BURGIN         2         0         2         0           BURKESVILLE         4         0         4         1           BURNSIDE         4         0         4         0           BUTLER         0         0         0         0           CADIZ         5         0         5         0           CALHOUN         2         0         2         0           CALVERT CITY         4         0         4         0           CAMPBELLSBURG         1         0         1         0           CAMPBELLSVILLE         14         0         14         0           CAMPTON         1         0         1         0           CAREJILE         1         0         1         0           CARROLTON         10         0	1	1	3	
BRANDENBURG         4         0         4         0           BRODHEAD         1         0         1         0           BROOKSVILLE         2         0         2         0           BROWNSVILLE         1         0         1         0           BURGIN         2         0         2         0           BURKESVILLE         4         0         4         1           BURNSIDE         4         0         4         0           BUTLER         0         0         0         0           CADIZ         5         0         5         0           CAHOUN         2         0         2         0           CALHOUN         2         0         2         0           CALVERT CITY         4         0         4         0           CAMPBELLSBURG         1         0         1         0           CAMPBELLSVILLE         14         0         14         0           CANEYILLE         1         0         1         0           CAREJILE         6         0         6         1           CARROLLTON         10         0	27	28	120	
BRODHEAD         1         0         1         0           BROOKSVILLE         2         0         2         0           BROWNSVILLE         1         0         1         0           BURGIN         2         0         2         0           BURKESVILLE         4         0         4         1           BURNSIDE         4         0         4         0           BUTLER         0         0         0         0           CADIZ         5         0         5         0           CAHOUN         2         0         2         0           CALHOUN         2         0         2         0           CALVERT CITY         4         0         4         0           CAMPBELLSBURG         1         0         1         0           CAMPBELLSVILLE         14         0         14         0           CANEYILLE         1         0         1         0           CANEYILLE         1         0         1         0           CARVILLE         1         0         1         0           CARROLLTON         10         0         10	0	0	4	
BROOKSVILLE         2         0         2         0           BROWNSVILLE         1         0         1         0           BURGIN         2         0         2         0           BURKESVILLE         4         0         4         1           BURNSIDE         4         0         4         0           BUTLER         0         0         0         0           CADIZ         5         0         5         0           CALHOUN         2         0         2         0           CALVERT CITY         4         0         4         0           CAMPBELLSBURG         1         0         1         0           CAMPBELLSVILLE         14         0         14         0           CAMPTON         1         0         1         0           CAREJISLE         1         0         1         0           CARROLLTON         10         0         10         0           CAVE CITY         6         0         6         0           CAVE CITY         6         0         6         0           CENTRAL CITY         9         0	0	0	1	
BROWNSVILLE         1         0         1         0           BURGIN         2         0         2         0           BURKESVILLE         4         0         4         1           BURNSIDE         4         0         4         0           BUTLER         0         0         0         0           CADIZ         5         0         5         0           CALHOUN         2         0         2         0           CALVERT CITY         4         0         4         0           CAMPBELLSBURG         1         0         1         0           CAMPBELLSVILLE         14         0         14         0           CAMPTON         1         0         1         0           CANEYILLE         1         0         1         0           CARLISLE         6         0         6         1           CARROLLTON         10         0         10         0           CAVE CITY         6         0         6         0           CAVE CITY         6         0         6         0           CLAY CITY         3         0         3	0	0	2	
BURGIN         2         0         2         0           BURKESVILLE         4         0         4         1           BURNSIDE         4         0         4         0           BUTLER         0         0         0         0           CADIZ         5         0         5         0           CALHOUN         2         0         2         0           CAMPEULE         1         0         4         0           CAMPBELLSBURG         1         0         1         0           CAMPTON         1         0         1         0           CANEYILLE         1         0         1         0           CARLISLE         6         0         6         1           CARROLLTON         10         0         10         0           CAVE CITY         6         0         6         0 </td <td>0</td> <td>0</td> <td>1</td>	0	0	1	
BURKESVILLE         4         0         4         1           BURNSIDE         4         0         4         0           BUTLER         0         0         0         0           CADIZ         5         0         5         0           CALHOUN         2         0         2         0           CALHOUN         2         0         2         0           CALYERT CITY         4         0         4         0           CAMPBELLSBURG         1         0         1         0           CAMPBELLSBURG         1         0         1         0           CAMPTON         1         0         1         0           CANEYILLE         1         0         1         0           CAREYILLE         1         0         1         0           CARLISLE         6         0         6         1           CARROLLTON         10         0         10         0           CAYE CITY         6         0         6         0           CAYE CITY         6         0         6         0           CENTRAL CITY         3         0         3<	0	0	2	
BURNSIDE         4         0         4         0           BUTLER         0         0         0         0           CADIZ         5         0         5         0           CALHOUN         2         0         2         0           CALVERT CITY         4         0         4         0           CAMPBELLSBURG         1         0         1         0           CAMPBELLSVILLE         14         0         14         0           CAMPTON         1         0         1         0           CANEYILLE         1         0         1         0           CARLISLE         6         0         6         1           CARROLLTON         10         0         10         0           CAYE CITY         6         0         6         0           CAVE CITY         9         0         9         0           CLARKSON         1         0         1         0           CLAY CITY         3         0         3         0           CLAY         1         1         2         0           CLOVERPORT         2         0         2	2	3	7	
BUTLER         0         0         0         0           CADIZ         5         0         5         0           CALHOUN         2         0         2         0           CALVERT CITY         4         0         4         0           CAMPBELLSBURG         1         0         1         0           CAMPBELLSVILLE         14         0         14         0           CAMPTON         1         0         1         0           CANEYILLE         1         0         1         0           CARLISLE         6         0         6         1           CARROLLTON         10         0         10         0           CAYE CITY         6         0         6         0           CAVE CITY         6         0         6         0           CLARKSON         1         0         1         0           CLAY CITY         3         0         3         0           CLAY         1         1         2         0           CLINTON         4         0         4         0           CLOVERPORT         2         0         2	0	0	4	
CADIZ         5         0         5         0           CALHOUN         2         0         2         0           CALVERT CITY         4         0         4         0           CAMPBELLSBURG         1         0         1         0           CAMPBELLSVILLE         14         0         14         0           CAMPTON         1         0         1         0           CANEYILLE         1         0         1         0           CARLISLE         6         0         6         1           CARROLLTON         10         0         10         0           CAYECITY         6         0         6         0           CAVECITY         6         0         6         0           CENTRAL CITY         9         0         9         0           CLAY CITY         3         0         3         0           CLAY         1         1         2         0           CLINTON         4         0         4         0           CLOVERPORT         2         0         2         0	0	0	0	
CALHOUN         2         0         2         0           CALVERT CITY         4         0         4         0           CAMPBELLSBURG         1         0         1         0           CAMPBELLSVILLE         14         0         14         0           CAMPTON         1         0         1         0           CANEYILLE         1         0         1         0           CARLISLE         6         0         6         1           CARROLLTON         10         0         10         0           CATLETTSBURG         7         0         7         0           CAVE CITY         6         0         6         0           CENTRAL CITY         9         0         9         0           CLAY CITY         3         0         3         0           CLAY         1         1         2         0           CLINTON         4         0         4         0           CLOVERPORT         2         0         2         0	0	0	5	
CALVERT CITY       4       0       4       0         CAMPBELLSBURG       1       0       1       0         CAMPBELLSVILLE       14       0       14       0         CAMPTON       1       0       1       0         CANEYILLE       1       0       1       0         CARLISLE       6       0       6       1         CARROLLTON       10       0       10       0         CATLETTSBURG       7       0       7       0         CAVE CITY       6       0       6       0         CENTRAL CITY       9       0       9       0         CLARKSON       1       0       1       0         CLAY CITY       3       0       3       0         CLAY       1       1       2       0         CLINTON       4       0       4       0         CLOVERPORT       2       0       2       0	0	0	2	
CAMPBELLSBURG         1         0         1         0           CAMPBELLSVILLE         14         0         14         0           CAMPTON         1         0         1         0           CANEYILLE         1         0         1         0           CARLISLE         6         0         6         1           CARROLLTON         10         0         10         0           CATLETTSBURG         7         0         7         0           CAVE CITY         6         0         6         0           CENTRAL CITY         9         0         9         0           CLARKSON         1         0         1         0           CLAY CITY         3         0         3         0           CLAY         1         1         2         0           CLINTON         4         0         4         0           CLOVERPORT         2         0         2         0	1	1	5	
CAMPBELLSVILLE         14         0         14         0           CAMPTON         1         0         1         0           CANEYILLE         1         0         1         0           CARLISLE         6         0         6         1           CARROLLTON         10         0         10         0           CATLETTSBURG         7         0         7         0           CAVE CITY         6         0         6         0           CENTRAL CITY         9         0         9         0           CLARKSON         1         0         1         0           CLAY CITY         3         0         3         0           CLAY         1         1         2         0           CLINTON         4         0         4         0           CLOVERPORT         2         0         2         0	0	0		
CAMPTON         1         0         1         0           CANEYILLE         1         0         1         0           CARLISLE         6         0         6         1           CARROLLTON         10         0         10         0           CATLETTSBURG         7         0         7         0           CAVE CITY         6         0         6         0           CENTRAL CITY         9         0         9         0           CLARKSON         1         0         1         0           CLAY CITY         3         0         3         0           CLAY         1         1         2         0           CLINTON         4         0         4         0           CLOVERPORT         2         0         2         0	1	1	15	
CANEYILLE         1         0         1         0           CARLISLE         6         0         6         1           CARROLLTON         10         0         10         0           CATLETTSBURG         7         0         7         0           CAVE CITY         6         0         6         0           CENTRAL CITY         9         0         9         0           CLARKSON         1         0         1         0           CLAY CITY         3         0         3         0           CLAY         1         1         2         0           CLINTON         4         0         4         0           CLOVERPORT         2         0         2         0	0	0	1	
CARLISLE       6       0       6       1         CARROLLTON       10       0       10       0         CATLETTSBURG       7       0       7       0         CAVE CITY       6       0       6       0         CENTRAL CITY       9       0       9       0         CLARKSON       1       0       1       0         CLAY CITY       3       0       3       0         CLAY       1       1       2       0         CLINTON       4       0       4       0         CLOVERPORT       2       0       2       0	0	0	1	
CARROLLTON         10         0         10         0           CATLETTSBURG         7         0         7         0           CAVE CITY         6         0         6         0           CENTRAL CITY         9         0         9         0           CLARKSON         1         0         1         0           CLAY CITY         3         0         3         0           CLAY         1         1         2         0           CLINTON         4         0         4         0           CLOVERPORT         2         0         2         0	0	1	7	
CATLETTSBURG         7         0         7         0           CAVE CITY         6         0         6         0           CENTRAL CITY         9         0         9         0           CLARKSON         1         0         1         0           CLAY CITY         3         0         3         0           CLAY         1         1         2         0           CLINTON         4         0         4         0           CLOVERPORT         2         0         2         0	0	0	10	
CAVE CITY       6       0       6       0         CENTRAL CITY       9       0       9       0         CLARKSON       1       0       1       0         CLAY CITY       3       0       3       0         CLAY       1       1       2       0         CLINTON       4       0       4       0         CLOVERPORT       2       0       2       0	0	0	7	
CENTRAL CITY         9         0         9         0           CLARKSON         1         0         1         0           CLAY CITY         3         0         3         0           CLAY         1         1         2         0           CLINTON         4         0         4         0           CLOVERPORT         2         0         2         0	0	0	6	
CLARKSON         1         0         1         0           CLAY CITY         3         0         3         0           CLAY         1         1         2         0           CLINTON         4         0         4         0           CLOVERPORT         2         0         2         0	0	0	9	
CLAY CITY         3         0         3         0           CLAY         1         1         2         0           CLINTON         4         0         4         0           CLOVERPORT         2         0         2         0	0	0	1	
CLAY         1         1         2         0           CLINTON         4         0         4         0           CLOVERPORT         2         0         2         0	0	0	3	
CLINTON         4         0         4         0           CLOVERPORT         2         0         2         0	0	0	2	
CLOVERPORT 2 0 2 0	0	0	4	
	0	0	2	
0 0 0	0	0	6	
COLUMBIA 9 0 9 0	0	0	9	
	5			
		6	23	
COVINGTON         97         9         106         5           CRAB ORCHARD         2         0         2         0	19	24	130	

MUNICIPALITY		LL TIME I		FUI	LL TIME CIV EMPLOYER		TOTAL EMPLOYEES	
	MALE	FEMALE	TOTAL	MALE	FEMALE	TOTAL		
CRITTENDEN	1	0	1	0	0	0	1	
CROFTON	1	0	1	0	0	0	1	
CUMBERLAND	8	0	8	1	2	3	11	
CYNTHIANA	15	0	15	2	2	4	19	
DANVILLE	23	3	26	1	5	6	32	
DAWSON SPRINGS	5	0	5	2	2	4	9	
DAYTON	8	0	8	0	0	0	8	
DEVONDALE	3	0	3	0	0	0	3	
DIXIE AUTHORITY	9	0	9	0	0	0	9	
DRY RIDGE	4	0	4	0	0	0	4	
EARLINGTON	2	0	2	0	0	0	2	
EDGEWOOD	11	0	11	0	0	0	11	
EDMONTON	6	0	6	0	0	0	6	
ELIZABETHTOWN	37	1	38	7	5	12	50	
ELKHORN CITY	5	0	5	0	0	0	5	
ELKTON	7	0	7	0	0	0	7	
ELSMERE	10	0	10	1	0	1	11	
EMINENCE	6	0	6	0	0	0	6	
ERLANGER	28	0	28	6	3	9	37	
EUBANK	1	0	1	0	0	0	1	
EVARTS	5	0	5	0	0	0	5	
FALMOUTH	10	0	10	0	4	4	14	
FERGUSON	1	0	1	0	0	0	1	
FLATWOODS	10	0	10	2	3	5	15	
FLEMING-NEON	2	1	3	0	0	0	3	
FLEMINGSBURG	. 7	0	7	0	0	0	7	
FLORENCE	49	2	51	0	4	4	55	
FOREST HILLS	0	0	0	0	0	0	0	
FRANKFORT	54	2	56	2	4	6	62	
FRANKLIN	17	- 1	18	1	7	8	26	
FT MITCHELL	11	1	12	0	0	0	12	
FT THOMAS	22	0	22	0	1	1	23	
FT WRIGHT	8	1	9	0	0	0	9	
FULTON	11	0	11	0	4	4	15	
GAMALIEL	2	0	2	0	0	0	2	
GEORGETOWN	41	2	43	1	3	4	47	
GLASGOW	26	1	27	0	9	9	36	
GRAYSON	8	1	9	1	1	2	11	
GREENSBURG	5	0	5	3	1	4	9	
GREENUP	4	0	4	0	0	0	4	
GREENVILLE	0	8	8	0	0	0	8	
GUTHRIE	5	0	5	0	0	0	5	
HARDINSBURG	3	0	3	0	0	0	3	
HARLAN	10	1	11	4	1	5	16	
HARRODSBURG	16	1	17	4	5	9	26	
HARTFORD	4	0	4.	0	0	0	4	
HAWESVILLE	1	0	1	0	0	0	1	

MUNICIPALITY		JLL TIME I		FU	LL TIME CIV EMPLOYEI		TOTAL EMPLOYEES	
	MALE	FEMALE	TOTAL	MALE	FEMALE	TOTAL		
HAZARD	23	0	23	5	1	6	29	
HENDERSON	50	4	54	1	7	8	62	
HICKMAN	5	0	5	3	1	4	9	
HIGHLAND HEIGHTS	8	0	8	0	0	0	8	
HILLVIEW	14	0	14	0	0	0	14	
HINDMAN	2	0	2	0	0	0	2	
HODGENVILLE	8	0	8	0	0	0	8	
HOPKINSVILLE	51	5	56	2	4	6	62	
HORSE CAVE	5	3	8	. 0	0	0	8	
HUSTONVILLE	1	0	1	0	0	0	1	
INDEPENDENCE	15	1	16	0	1	1	17	
INDIAN HILLS	5	0	5	0	0	0	5	
INDIAN HILLS - CHEROKEE	0	0	0	0	0	0	0	
INEZ	1	0	1	1	0	1	2	
IRVINE	0	8	8	0	0	0	8	
IRVINGTON	4	0	4	0	0	0	4	
JACKSON	10	0	10	1	0	1	11	
JAMESTOWN	3	1	4	0	0	0	4	
JEFFERSONTOWN	41	4	45	2	5	7	52	
JENKINS	5	0	5	0	1	1	6	
JUNCTION CITY	4	0	4	0	0	0	4	
LACENTER	2	0	2	0	0	0	2	
LAGRANGE	8	1	9	0	1	1	10	
LAKESIDE PARK	7	0	7	1	0	1	8	
LANCASTER	7	1	8	0	0	0	8	
LAWRENCEBURG	13	2	15	3	1	4	19	
LEBANON JCT	4	0	4	0	0	0	4	
LEBANON	14	1	15	3	4	7	22	
LEITCHFIELD	11	1	12	0	0	0	12	
LEWISBURG	1	0	1	0	0	0	1	
LEWISPORT	2	0	2	0	0	0	2	
LEXINGTON	363	40	403	36	114	150	553	
LIBERTY	6	0	6	1	1	2	8	
LIVERMORE	1	0	1	0	0	0	1	
LIVINGSTON	0	0	0	0	0	0	0	
LONDON	19	0	19	1	2	3	22	
LONE OAK	1	0	1	0	0	0	1	
LOUISA	6	0	6	- 4	0	4	10	
LOUISVILLE	557	95	652	57	152	209	861	
LOYALL	1	0	1	0	0	0	1	
LUDLOW	8	0	8	1	0	1	9	
LYNCH	2	0	2	0	0	0	2	
MADISONVILLE	43	4	47	3	7	10	57	
MANCHESTER	10	0	10	3	0	3	13	
MARION	7	0	7	0	0	0	7	
MARTIN	4	0	. 4	0	0	0	4	
MAYFIELD	27	2	29	3	4	7	36	
MAYSVILLE	22	1	23	3	3	6	29	
MCKEE	1	0	1	0	0	0	1	

MUNICIPALITY		JLL TIME I		FU	LL TIME CIV EMPLOYEE		TOTAL EMPLOYEES
	MALE	FEMALE	TOTAL	MALE	FEMALE	TOTAL	
MIDDLESBORO	21	1	22	4	0	4	26
MILLERSBURG	1	0	1	0	0	0	1
MONTICELLO	7	0	7	3	1	4	11
MOREHEAD	- 19	0	19	4	4	8	27
MORGANFIELD	8	0	8	2	4	6	14
MORGANTOWN	6	0	6	0	0	0	6
MORTONS GAP	2	0	2	0	0	0	2
MT STERLING	13	1	14	3	3	6	20
MT VERNON	5	0	5	0	0	0	5
MT WASHINGTON	7	1	8	0	0	0	8
MULDRAUGH	3	0	3	0	0	0	3
MUNFORDVILLE	3	0	3	0	0	0	3
MURRAY	25	4	29	3	3	6	35
NEW CASTLE	1	0	1	0	0	0	1
NEW HAVEN	2	0	2	0	0	0	2
NEWPORT	41	2	43	2	8	10	53
NICHOLASVILLE	28	3	31	4	5	9	40
N MIDDLETOWN	0	0	0	0	0	0	0
	1			0	0	0	
NORTONVILLE OAK GROVE	1	1	2				2
OAK GROVE	6	1	7	0	0	0	7
OLIVE HILL	4	0	4	0	0	0	4
OWENSBORO	83	3	86	3	11	14	100
OWENTON	3	0	3	0	0	0	3
OWINGSVILLE	4	0	4	0	0	0	4
PADUCAH	71	3	74	1	10	11	85
PAINTSVILLE	11	1	12	4	2	6	18
PARIS	16	2	18	2	6	8	26
PARK CITY	1	0	1	0	0	0	
PARK HILLS	3	2	5	0	1	1	6
PEMBROKE	1	0	1	0	0	0	1
PERRYVILLE	0	1	1	0	0	0	1
PEWEE VALLEY	4	0	4	.0	0	0	4
PIKEVILLE	17	1	18	5	1	6	24
PINEVILLE	8	0	8	0	0	0	8
PIONEER VILLAGE	4	0	4	0	0	0	- 4
PIPPA PASSES	4 :	0	4	0	0	0	4
PRESTONSBURG	8	1	9	0	0	0	9
PRINCETON	14	0	14	0	1	1	15
PROSPECT	7	0	7	0	0	0	7
PROVIDENCE	8	1	9	0	2	2	11
RACELAND	4	1	5	0	0	0	5
RADCLIFF	29	3	32	3	7	10	42
RAVENNA	2	0	2	0	0	0	2
RICHMOND	38	5	43	3	9	12	55
RUSSELL	12	0	12	0	0	0	-12
RUSSELL SPRINGS	5	0	5	0	0	0	5
RUSSELLVILLE	22	1	23	2	6	8	31
SALYERSVILLE	5	0	5	1	0	1	6
SCIENCE HILL	1	0	1	0	0	0	
SCOTTSVILLE	13	0	13	0	4	4	17

MUNICIPALITY	7.7	JLL TIME I		FUI	LL TIME CIV EMPLOYEE		TOTAL EMPLOYEES
	MALE	FEMALE	TOTAL	MALE	FEMALE	TOTAL	EMILOTEES
SEBREE	1	0	1	0	0	0	1
SHELBYVILLE	14	3	17	0	1	1	18
SHEPHERDSVILLE	9	1	10	0	0	0	10
SHIVELY	18	3	21	3	2	5	26
SOMERSET	29	0	29	0	3	3	32
SOUTH SHORE	3	0	3	0	0	0	3
SOUTHGATE	6	0	16	0	0	0	6
SPRINGFIELD	7	0	7	1	3	4	11
ST MATTHEWS	26	3	29	0	6	6	35
STAMPING GROUND	2	0	2	0	0	0	2
STANFORD	7	0	7	0	0	0	7
STANTON	6	0	6	0	0	0	6
STURGIS	5	0	5	0	0	0	5
TAYLOR MILL	7	0	7	0	1	1	8
TAYLORSVILLE	3	0	3	0	0	0	3
TOMPKINSVILLE	7	0	7	2	0	2	9
TRENTON	0	0	0	0	0	0	0
UNIONTOWN	2	0	2	0	0	0	2
VANCEBURG	4	0	4	0	0	0	4
VERSAILLES	18	0	18	2	5	7	25
VILLA HILLS	8	0	8	0	1	1	9
VINE GROVE	6	0	6	0	1	1	7
WALTON	4	0	4	0	0	0	4
WARSAW	4	0	4	0	0	0	4
WAYLAND	0	0	0	0	0	0	0
WEST BUECHEL	8	1	9	0	0	0	9
WEST LIBERTY	6	0	6	4	0	4	10
WEST POINT	4	0	4	1	1	2	6
WHEELWRIGHT	1	0	1	0	0	0	1
WHITESBURG	5	0	5	0	0	0	5
WICKLIFFE	1	0	1	0	0	0	1
WILDER	5	1	6	0	0	0	6
WILLIAMSBURG	8	0	8	0	0	0	8
WILLIAMSTOWN	4	0	4	3	2	5	9
WILMORE	7	0	7	1	1	2	9
WINCHESTER	27	1	28	1	10	11	39
WINGO	1	0	1	0	1	1	2
WORTHINGTON	3	0	3	0	0	0	3
WURTLAND	1	0	1	0	0	0	1
TOTAL	3,277	275	3,552	258	577	835	4,387

### SHERIFF'S DEPARTMENTS

COUNTY		ULL TIME LA			L TIME CIVI EMPLOYEES		TOTAL EMPLOYEES	
	MALE	FEMALE	TOTAL	MALE	FEMALE	TOTAL		
ADAIR	3	0	3	0	1	1	4	
ALLEN	7	2	9	0	0	0	9	
ANDERSON	4	3	7	0	0	0	7	
BALLARD	6	1	7	0	0	0	7	
BARREN	6	2	8	1	1	2	10	
BATH	3	1	4	0	0	0	4	
BELL	6	0	6	4	0	4	10	
BOONE	20	1	21	0	3	3	24	
BOURBON	4	2	6	0	0	0	6	
BOYD	15	3	18	0	0	0	18	
BOYLE	6	1	7	0	0	0	7	
BRACKEN	0	1	1	0	0	0	1	
BREATHITT	- 3	1	4	0	0	0	4	
BRECKINRIDGE	5	2	7	0	- 0	0	7	
BULLITT	17	2	19	0	3	3	22	
BUTLER	4	1	.5	0	0	0	5	
CALDWELL	0	1	1	0	0	0	1	
CALLOWAY	8	2	10	3	1	4	14	
CAMPBELL	8	3	11	0	0	0	11	
CARLISLE	3	1	4	0	0	0	4	
CARROLL	4	1	5	0	0	0	5	
CARTER	1	1	2	0	3	3	5	
CASEY	4	1	5	0	0	0	5	
CHRISTIAN	11	3	14	0	1	1	15	
CLARK	10	0	10	0	0	0	10	
CLAY	4	2	6	0	0	0	6	
CLINTON	2	2	3	0	0	0	3	
The state of the s		1					3	
CRITTENDEN CUMBERLAND	2	0	3	0	0	0	2	
	27	9				0	36	
DAVIESS		187	36	0	0			
EDMONSON	5	1	6	0	0	0	6 2	
ELLIOTT	1	0	1	0	1	1	3	
ESTILL	. 2	0	2	1	0	1 7	55	
FAYETTE	44	4	48	6	1	7		
FLEMING	5	1	6	0	0	0	6	
FLOYD	12	0	12	4	4	8	20	
FRANKLIN	8	2	10	0	0	0	10	
FULTON	3	1	4	0	0	0	4	
GALLATIN	2	0	2	0	0	0	2	
GARRARD	3	1	4	0	0	0	4	
GRANT	5	0	5	0	2	2	7	
GRAVES	8	1	9	0	3	3	12	
GRAYSON	7	2	9	0	0	0	9	
GREEN	3	1	4	0	0	0	4	
GREENUP	8	1	9	0	0	0	9	
HANCOCK	5	1	6	0	0	0	6	
HARDIN	15	1	16	0	0	0	16	
HARLAN	9	2	11	0	1	1	12	
HARRISON	5	1	6	0	0	0	6	
HART	5	2	7	0	0	0	7 miles	
HENDERSON	15	4	19	2	0	2	21	

## SHERIFF'S DEPARTMENTS

COUNTY		ULL TIME LA			L TIME CIVIL		TOTAL EMPLOYEES
	MALE	FEMALE	TOTAL	MALE	FEMALE	TOTAL	
HENRY	3	2	5	0	0	0	5
HICKMAN	2	0	2	1	0	1	3
HOPKINS	9	4	13	2	1	3	16
JACKSON	3	1	4	0	0	0	4
JEFFERSON	126	38	164	13	21	34	198
JESSAMINE	13	3	16	0	1	- 1	17
JOHNSON	7	0	7	- 1	0	1	8
KENTON	26	4	30	0	0	0	30
KNOTT	4	0	4	0	2	2	6
KNOX	5	3	8	0	0	0	8
LARUE	6	0	6	1	0	1	7
LAUREL	11	3	14	0	0	0	14
LAWRENCE	4	0	4	0	2	2	6
LEE	0	1	1	0	0	0	1
LESLIE	4	2	6	0	0	0	6
LETCHER	7	3	10	2	0	2	12
LEWIS	7	1	8	0	0	0	8
LINCOLN	3	1	4	0	0	0	4
LIVINGSTON	3	1	4	0	0	0	4
LOGAN	8	1	9	0	2	2	11
LYON	2	0	2	1	0	1	3
MADISON	10	3	13	1	1	2	15
MAGOFFIN	3	1	4	0	1	1	5
MARION	2	0	2	0	0	0	2
MARSHALL	14	2	16	0	1	1	17
MARTIN	6	2	8	0	0	0	8
MASON	9	1	10	0	1	1	11
MCCRACKEN	32	4	36	0	4	4	40
MCCREARY	8	2	10	0	2	2	12
MCLEAN	3	1	4	0	0	0	4
MEADE	5	1	6	0	0	0	6
MENIFEE	2	0	2	0	0	0	2
MERCER	5	1	6	0	0	0	6
METCALFE	2	1	3	0	0	0	3
MONROE	4	0	4	0	0	0	4
MONTGOMERY	10	2	12	0	0	0	12
MORGAN	3	1	4	0	0	0	4
MUHLENBERG	7	2	9	0	0	0	9
NELSON	6	0	6	0	3	3	9
NICHOLAS	2	1	3	0	0	0	3
OHIO		3	14	0	0	0	14
OLDHAM	11 5	5	10	0	0	0	10
OWEN				0	0	0	4
OWSLEY	3 2	1	3	0	0	0	3
PENDLETON	2	0	2	0	1	1	3
	15	3	18	0	0	0	18
PERRY					9		30
PIKE	17	1	18	3		12	
POWELL	6	1	7	0	2	2	9
PULASKI	16	0	16	4	4	8	24
ROBERTSON	1	0	1	0	0	0	1
ROCKCASTLE	2	1	3	0	0	0	3

#### SHERIFF'S DEPARTMENTS 1996

COUNTY		ULL TIME LA			L TIME CIVI EMPLOYEES		TOTAL EMPLOYEES
	MALE	FEMALE	TOTAL	MALE	FEMALE	TOTAL	
ROWAN	4	0	4	0	3	3	7
RUSSELL	3	0	3	4	0	4	7
SCOTT	17	2	19	0	1	1	20
SHELBY	8	1	9	0	0	0	9
SIMPSON	6	2	8	0	0	0	8
SPENCER	3	0	3	0	0	0	3
TAYLOR	5	1	6	0	0	0	6
TODD	2	1	3	0	0	0	3
TRIGG	4	0	4	0	2	2	6
TRIMBLE	2	1	3	0	0	0	3
UNION	5	0	5	0	2	2	7
WARREN	24	4	28	0	5	5	33
WASHINGTON	3	1	4	0-	- 0	0	- 4
WAYNE	5	2	7	0	0	0	7
WEBSTER	5	2	7	0	0	0	7
WHITLEY	6	2	- 8	0	0	0	8
WOLFE	3	0	3	0	1	-1	4
WOODFORD	4	1	5	. 0	0	0	5
TOTAL	939	204	1,143	54	98	152	1,295

### COUNTY POLICE DEPARTMENTS

COUNTY		ULL TIME L	Contract of the second	FUL	TOTAL EMPLOYEES		
	MALE	FEMALE	TOTAL	MALE	FEMALE	TOTAL	
ANDERSON	2	0	2	0	0	0	2
BOONE	47	3	50	0	4	4	54
BOYD	13	0	13	0	0	0	13
CAMPBELL	21	3	24	0	10	10	34
CHRISTIAN	5	1	6	0	1	1	7
JEFFERSON	370	56	426	54	87	141	567
KENTON	31	2	33	9	7	16	49
LYON	5	0	5	0	1	1	6
MCCREARY	1	0	1	0	0	0	1
NELSON	5	1	6	0	0	0	6
OLDHAM	15	1	16	0	2	2	18
PIKE	14	2	16	4	1	5	21
WOODFORD	18	1	19	0	1	1	20
TOTAL	547	70	617	67	114	181	798

#### DRUG TASK FORCES 1996

AGENCY		ULL TIME LA		FUI	TOTAL EMPLOYEES		
	MALE	FEMALE	TOTAL	MALE	FEMALE	TOTAL	
BUFFALO TRACE / GATEWAY NARCOTIC TASK FORCE	3	1	4	0	0	0	4
LAKE CUMBERLAND DRUG TASK FORCE	4	0	4	0	1	1	5
F IVCO AREA DRUG TASK FORCE (F A D E )	4	0	4	0	1	1	5
NORTHERN KENTUCKY NARCOTICS ENFORCEMENT	0	0	0	1	1	2	2
PENNYRILE NARCOTICS TASK FORCE	4	0	4	0	2	2	6
TOTAL	15	1	16	1	5	6	22

#### OTHER LAW ENFORCEMENT AGENCIES

AGENCY		ULL TIME LA		FUI	TOTAL EMPLOYEES		
	MALE	FEMALE	TOTAL	MALE	FEMALE	TOTAL	
BLUE GRASS AIRPORT	18	1	19	6	0	6	25
CINCINNATI - NORTHERN KENTUCKY AIRPORT	34	5	39	5	9	14	53
LOUISVILLE AIRPORT AUTHORITY	12	2	14	0	0	0	14
TENNESSEE VALLEY AUTHORITY POLICE	32	1	33	1	5	6	39
TOTAL	96	9	105	12	14	26	131

## COLLEGES, SCHOOLS AND UNIVERSITIES

AGENCY		ULL TIME L		FUI	L TIME CIVE	TOTAL EMPLOYEES	
	MALE	FEMALE	TOTAL	MALE	FEMALE	TOTAL	
EASTERN KY UNIVERSITY	17	2	19	4	5	9	28
FAYETTE CO SCHOOLS	13	7	20	2	2	4	24
JEFF COMMUNITY COLLEGE	4	1	5	0	0	0	5
JEFFERSON CO SCHOOL SEC	5	0	5	3	3	6	- 11
KENTUCKY STATE UNIVERSITY	12	1	13	2	2	4	17
MOREHEAD STATE UNIVERSITY	10	0	10	6	_ 3	9	19
MURRAY STATE UNIVERSITY	11	1	12	5	4	9	21
NORTHERN KY UNIVERSITY	15	2	17	6	2	8	25
UNIVERSITY OF KENTUCKY	28	7	35	14	2	16	51
UNIVERSITY OF LOUISVILLE	22	3	25	8	14	22	47
WESTERN KY UNIVERSITY	21	2	23	0	7	7	30
TOTAL	158	26	184	50	44	94	278

#### STATE AGENCIES

AGENCY		ULL TIME L		FUI	L TIME CIVE	TOTAL EMPLOYEES	
	MALE	FEMALE	TOTAL	MALE	FEMALE	TOTAL	
ALCOHOLIC BEVERAGE CONTROL	28	2	30	Î	15	16	46
DIV OF FORESTRY ENFORCEMENT	179	10	189	0	19	19	208
FAIRGROUNDS SECURITY POLICE	8	2	10	10	10	20	30
FISH & WILDLIFE RESOURCES/ KENTUCKY WATER PATROL	164	2	166	6	3	9	175
KENTUCKY HORSE PARK	7	2	9	0	0	0	9
KENTUCKY STATE POLICE	931	24	955	376	343	719	1,674
MOTOR VEHICLE ENFORCEMENT	173	16	189	21	62	83	272
PARK SECURITY	80	3	83	0	1	1	84
TOTAL	1,570	61	1,631	414	453	867	2,498

#### LAW ENFORCEMENT OFFICERS ASSAULTED

A total of 725 police officers were assaulted in Kentucky during 1996. The chart below shows the type of activity the officer was performing; type of weapon used in the assault, and type of officer assignment.

Of the 725 officers assaulted, 251 officers received personal injury. This number represents 35% of the total number of officers assaulted. 95% of the police assaults were cleared.

TYPE OF ACTIVITY			TYPE C	OF WEAPON		TYPE OF ASSIGNMENT								
	TOTAL ASSAULT BY WEAPON	FIRE- ARM	KNIFE OR OTHER CUTTING INSTR- UMENT	OTHER DANGE- ROUS WEAPONS	HANDS, FISTS, FEET, ETC.	TWO- OFFICER VEHICLE	ONE-OI VEH		DETECT SPECIAL		ОТН	ER		
							ALONE	ASSIS- TED	ALONE	ASSIS- TED	ALONE	ASSIS- TED		
Responding to "Disturbance" calls (family quarrels, man with gun, etc.)	160	25	6	18	- 111	24	56	72	1	2	2	3		
Burglaries in progress or pursuing burglary suspects	10	1	1	2	6	4	3	3	0	0	0	0		
Robberies in progress or pursuing robbery suspects	5	0	0	3	2	0	0	5	0	0	0	0		
Attempting other arrests	198	8	3	32	155	12	41	132	0	4	2	7		
Civil disorder (riot, mass disobedience)	2	0	0	0	2	0	2	0	0	0	0	0		
Handling, transporting, custody of prisoners	80	0	1	9	70	11	41	21	1	1	0	5		
Investigating suspicious persons or circumstances	33	4	3	1	25	2	8	19	0	2	2	0		
Ambush, no warning	4	3	0	0	1	0	3	1	0	0	0	0		
Mentally deranged	9	1	1	0	7	0	1	8	0	0	0	0		
Traffic pursuits and stops	138	0	1	104	33	21	62	52	0	1	1	1		
All other	86	13	4	26	43	3	40	23	6	8	6	0		
TOTAL	725	55	20	195	455	77	257	336	8	18	13	16		