
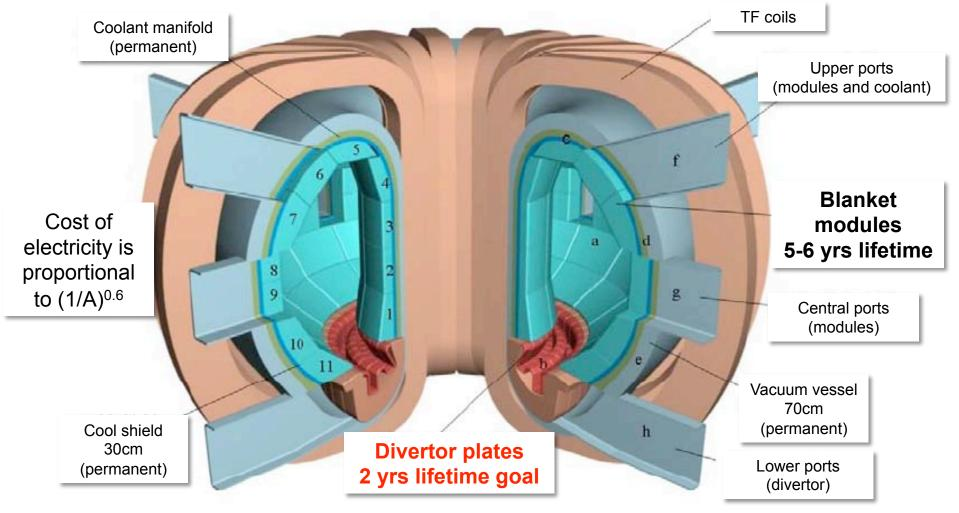
Addressing PMI Science and PFC technology for ITER, FNSF and DEMO

Juergen Rapp





Lifetime of divertor will determine availability of reactor




Main driver of scheduled maintenance: divertor (and blanket)

2 Managed by UT-Battelle for the U.S. Department of Energy

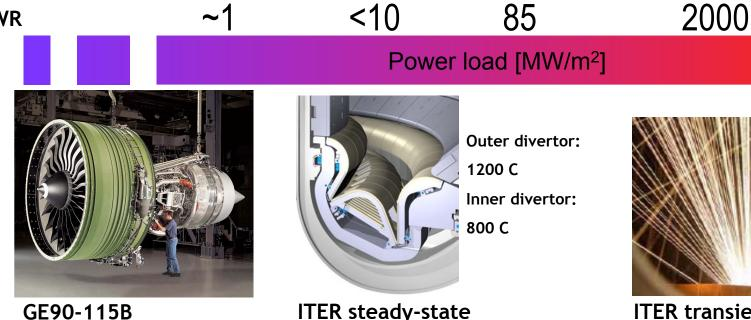
Juergen Rapp, Presentation to FESAC, July 31st 2012

CAK RIDGE

Challenge: thermal loads



Space Shuttle rocket nozzle



ITER steady-state



ITER transients (1ms lifetime)



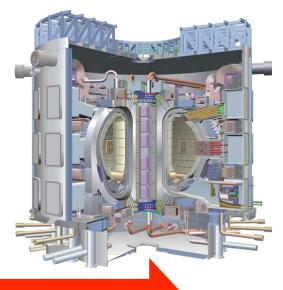
Challenges for PFCs: fluxes and fluence

JET

ITER

Fusion Reactor

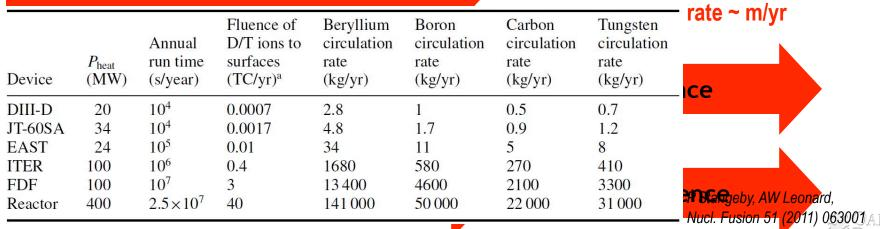






Maderial eirowigher due tagxess erosion, rough estimations

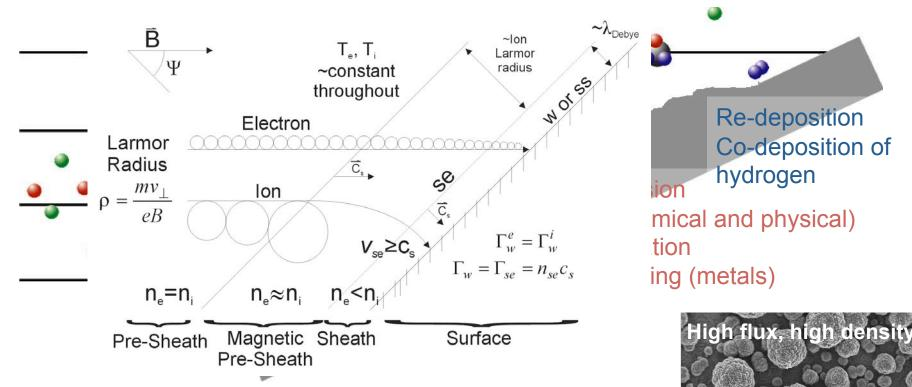
Worst case erosion



4 Managed by UT-Battelle for the U.S. Department of Energ

Juergen Rapp, Presentation to FESAC, July 31st 2012

Plasma Surface Interactions



Strongly Coupled PSI regime:

- 1) Eroded material is trapped in plasma (highly collisional)
- 2) High fluence \Rightarrow thick layers of re-deposited material

Every surface atom is displaced ~ 10^7 times in a divertor lifetime

Material in a reactor divertor is NOT what was installed, we need a way to create and test plasma-reformed surfaces



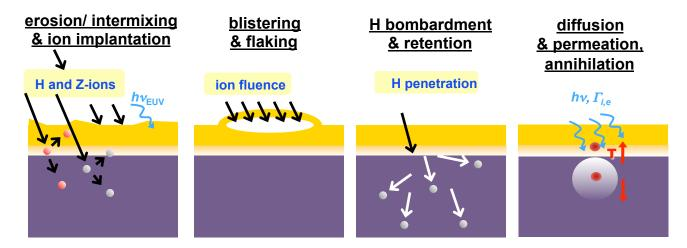
5 Managed by UT-Battelle for the U.S. Department of Energy

Plasma Surface Interactions

Complex systems with many species and layers

H, D ions plus low-Z and high-Z ions:


He, C, (Be), W, N, Ne, Ar



Extreme conditions change materials considerably

Irradiation by neutrons and helium will enhance surface modification !

Note: At the end of the PFC lifetime the surface has moved through the bulk material



Void formation, 9 dpa

Bubbles in W by He Blis

Blisters within grains

Large Blisters due to voids at grain boundary

National Laboratory

6 Managed by UT-Battelle for the U.S. Department of Energy

Juergen Rapp, Presentation to FESAC, July 31st 2012

Value of linear plasma devices, when compared to toroidal devices

- Good diagnostic access
- Diagnostics are readily exchanged (maintenance, upgrades)
- Surface diagnosis possible without breaking vacuum
- High flux (10²⁴ m⁻²s⁻¹), high fluence discharges possible (accelerated lifetime tests), like that of ITER, FNSF, DEMO
- Well controlled continuous plasma conditions vs. tokamaks enduring different conditions in short durations

Inter-ELM, ELM, L-mode phase, ramp-up, ramp-down in different operation scenarios for many campaigns, venting.....

- Research objectives of tokamaks and stellarators rely on success of PSI, yet only a fraction of the time is allocated to active PSI research
- Damage and lifetime studies of PFCs in tokamaks, stellarators are mostly not allowed or discouraged due to excessive risks and expenses (change of wall components; shutdown times) and issues of reactor relevance
- Device and operation costs of linear plasma generators are small fractions than that of tokamaks and stellarators

Linear plasma devices can complement power exhaust science carried out on toroidal devices in a synergistic way.

Managed by UT-Battelle for the U.S. Department of Energy

7

Need for Upgraded or New Linear Plasma Facility

- Upgraded capabilities should include but are not limited to:
 - Access to high density low temperature reactor divertor plasma conditions ($n_e > 10^{21} \text{ m}^{-3}$, $T_e \sim 1 \text{ eV}$)
 - Parallel power fluxes of up 40 MW/m²
 - Ion fluxes of more than 10²⁴ m⁻²s⁻¹
 - Steady-state conditions for the above mentioned parameters (-> high fluence)
 - Capability to expose irradiated and toxic material samples
 - Ability to control electron and ion temperature separately
- Requirement: high density plasma source with sufficient power based on RFtechnology
- Anticipated costs for such an Upgrade or New device are < \$15M.



DOE acknowledges importance of Plasma Material Interaction (PMI) in fusion

DOE ReNeW (Research Needs Workshop) identified

First wall materials and compatibility with fusion reactor relevant plasmas (theme 3)

to be addressed for rapid and efficient realization of fusion energy i.e. Thrust 10:

Decode and advance the science and technology of plasma-surface interactions

DOE FESAC panel (Fusion Energy Science Advisory Comm.) recently identified the need of an

Upgrade and/or New Build of linear plasma test stands with medium scale facilities

Requirement	Thrusts
Diagnostic investment for edge characterization	1 and 9
Dedicated experimental time for edge characterization	1, 5, 9, <mark>10</mark>
Improved models and code components for edge region	9 and 10
Innovative divertor concepts and testing	9 and 11
Transient impact on plasma facing components	2, 6 and 10
Innovative design of solid surface PFCs	10 and 11
Testing necessary to validate codes, improved physics models, and new designs	10 and 11
Liquid surface development	11
Improved diagnostic parts in edge	1, 2, 9, 10 , 11
Antenna and launcher development	10
Internal coils	2 and 5
Integrated demonstration of taming plasma material interactions	12
	RIDGE