NEAR-TERM OPPORTUNITIES FOR BEAM-DRIVEN WDM SCIENCE

Richard M. More, LBNL

- **Remarkable phenomena in WDM** <-- What's there in WDM?
- Tools and applications <-- Sketch of today's research
- Basic questions

<-- There are many questions

WDM conditions are easily produced in the laboratory

 $0.1 \, {\rm eV} \, < \, {\rm T} \, < \, 10 \, {\rm eV}$ $0.1 \, \rho_0 \, < \, \rho_0 \, < \, 10 \, \rho_0$

Surprising that many basic science questions are open



WDM Research

Warm + dense == > rapid hydro == > dynamic experiments

" Warm" -- >

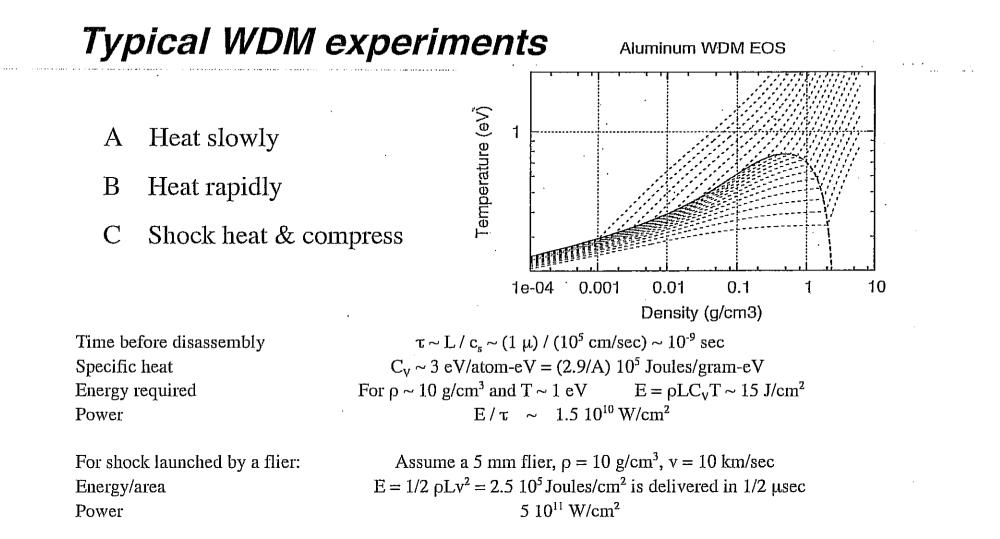
Melt and boil anything, even W ==> 2-phase (liquid-vapor)
Electronic excitation and maybe ionization
but not high charge, not much radiation, not CR

"*Dense*" -- >

Atoms interact with an environment (disordered fluid environment) "*Matter*" -- >

study material phases and properties, look for the patterns

"*Research*" implies we want to find and understand *new things*.



Ticket price

Warm Dense Matter is a distinct subject of study

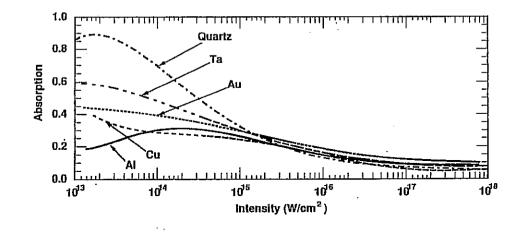
Existence theorem

USP Laser absorption experiment D. Price et al., PRL 75, 252 (1995) 120 fsec pulse - normal incidence - self-absorption $I = 10^{12}$ to 10^{18} W/cm² Aluminum is well-described by "usual" plasma theory (QEOS + Drude) Other materials agree with Al at high-T (plasma) conditions

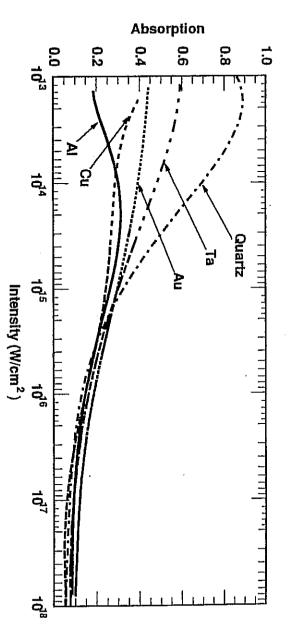
Intermediate range:

Not = solid Not = plasma Not a simple interpolation

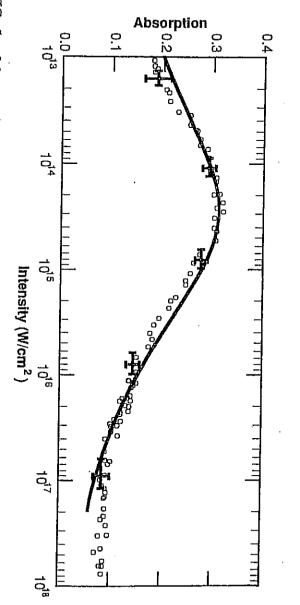
each material is unique



The experiment shows there are new things to learn.



quartz targets. In the laser intensity. FIG. 1 Absorption fraction vs peak laser intensity for aluminum, copper, gold, tantalum, and In Figs. 1, 3, 4, and 5 laser intensity is the temporal and spatial peak value of



systematic uncertainty in intensity and random error in absorption. scale is believed to be known to ± 0.035 . intensity. FIG. 5. Measured and calculated absorption fractions for an aluminum target vs peak laser The calculation assumes a Gaussian laser spatial profile. Error bars shown indicate The absolute absorption

D. F. Price, R. M. More, R. S. Walling, G. Guethlein, R. L. Shepherd, R. E. Stewart and W. E. White

Physical Review Letters 75, 252 (1995).

rapidly to temperatures 1 - 1000 eV" "Absorption of ultra-short laser pulses by solid targets heated

Scientific value of experiments increases with their precision, so good diagnostics are essential.

 E_{dep} , expansion L(t), electrical I(t), V(t), optical emission I_v, XRD

At least four possible methods to measure temperature:Hydrodynamic releaseL~ $3 c_s(\rho, T) t$ $3 \rightarrow ideal gas$ Electrical conductivity $\sigma(\nu, T) = current / E field$ Optical emission $I_{\nu} = \epsilon(\nu, \rho, T) B_{\nu}(T)$ $\epsilon \leq 1, \epsilon = a$ X-ray diffraction or scattering (Thomson scattering)

Need to cross-calibrate temperature scales.

Fixed points will help for this.

phenomena that occur in a narrow range of temperatures.

Remarkable phenomena can be predicted

Predictions from preliminary theory and experimental clues

- o <u>+</u> ion plasma $[n_e \ll N_]$
- o Metal-Insulator transition [high $\sigma \rightarrow \log \sigma$]
- o "Black glass" $[Im(\varepsilon) > Re(\varepsilon) > 0]$
- o Neutral phase of ionic solids ?
- o Mixed valence and shell-crossing [e.g., Pm⁹⁺]

Sharply-defined observable phenomenon can help calibrate temperature scales

PLUS-MINUS ION PLASMA

Electronegative plasma predicted at WDM temperatures.

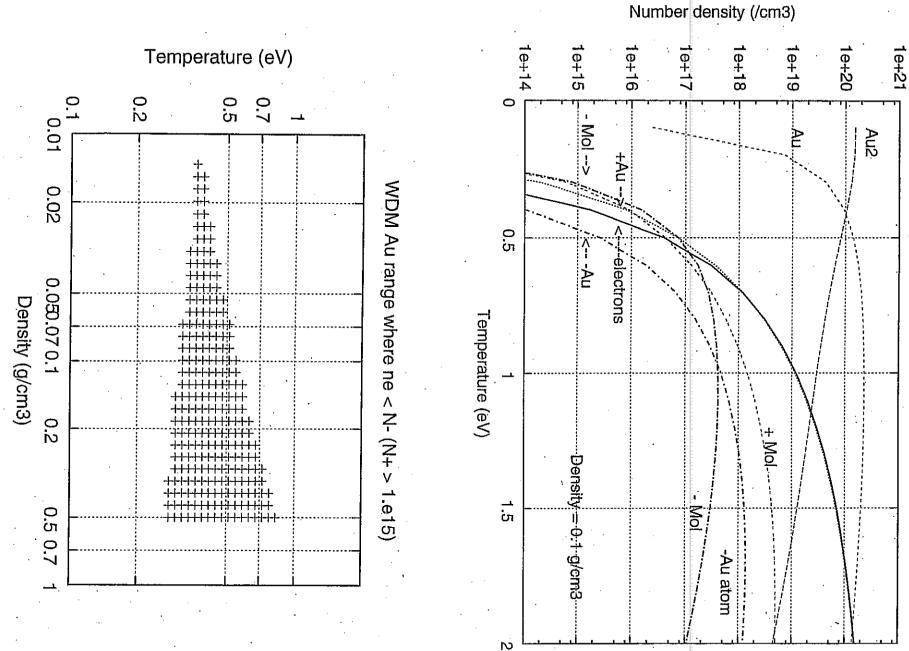
plus and minus ions but $n_e \ll N_+$

Charge density 10¹⁷ cm⁻³ ~ semiconductor carrier density Conduction by charge exchange (n-type, p-type) Semiconductor-metal transition? Sheath layers? Photodetachment/photoconductivity Radiation source?

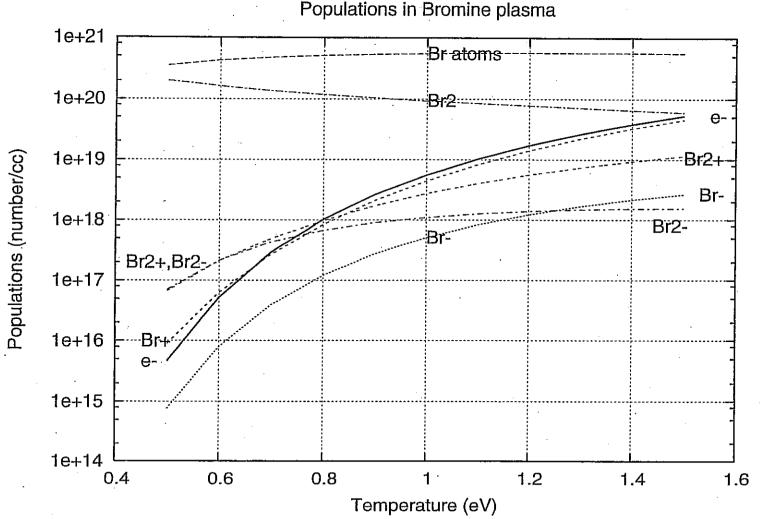
Nonequilibrium heating favors the \pm plasma

Gold atoms, molecules, ions 14 12 $Au_{\pm}^{+} + Au_{\pm}^{0} + e^{-}$ 10 $Au_{\pm}^{+} + e^{-}$ $Au_{\pm}^{+} + Au_{\pm}^{-}$ $Au_{\pm}^{+} + Au_{\pm}^{-}$ $Au_{\pm}^{+} + Au_{\pm}^{-}$ $Au_{\pm}^{+} + Au_{\pm}^{-}$ $Au_{\pm}^{-} - 2Au_{\pm}$ $0 - Au_{\pm}$

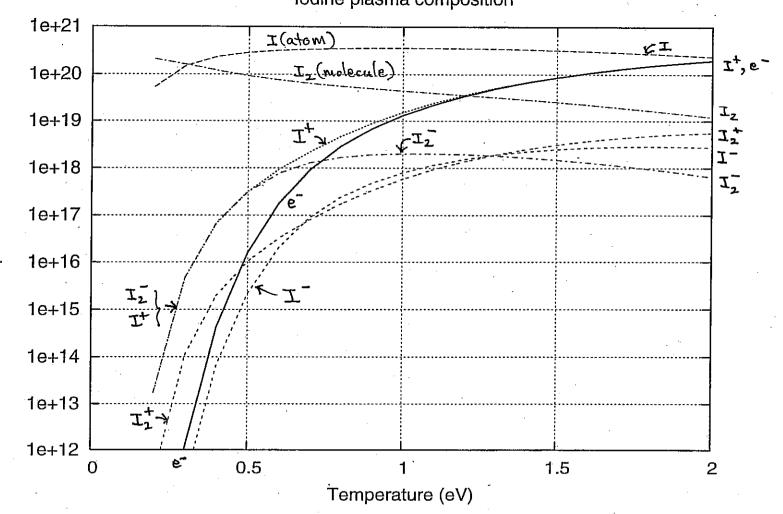
Metals with strong electron affinity (Au, Sn) seem to show this. (Yoneda et al.) *Covalent halogens* (Br₂, I₂) are good candidates. (L. Grisham & VNL group)



WDM Gold plasma composition

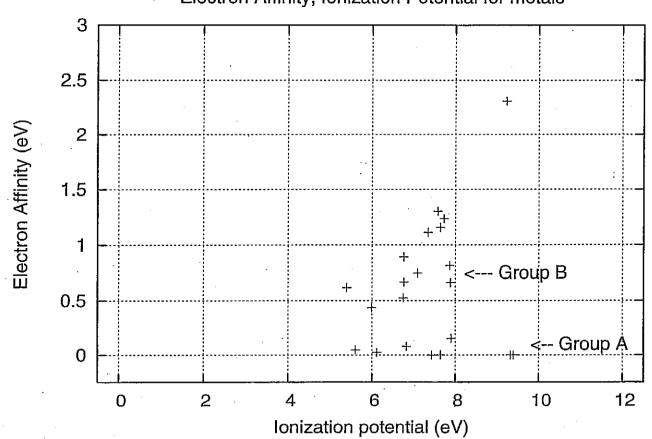


Populations in Bromine plasma



lodine plasma composition

Populations



Electron Affinity, Ionization Potential for metals

. <u>.</u> .

 $[\log \sigma - - > \operatorname{high} \sigma]$

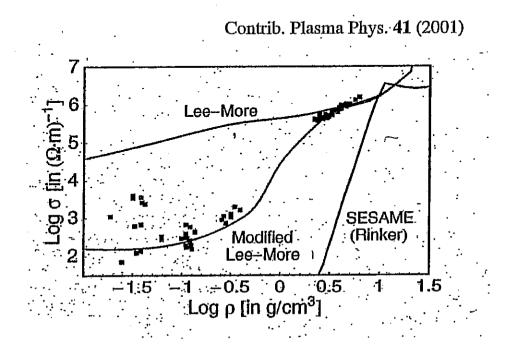
- SSP: Anderson, Mott, Thouless Datta Hensel, Faber, Endo, Kitamura Hg, Cs (low Tc metals) have been studied in detail
- WDM: De Silva, Benage, Yoneda experiments Laughlin, More, Busquet, Desjarlais (QMD)

At high densities, gap-closing or a percolation threshold.

M. Desjarlais, Cont. Plasma Phys 41 (2001)

Big questions:

Is there a sharp transition? Where are the ρ,T boundaries? What is the mechanism? polarons? Mott? Anderson?

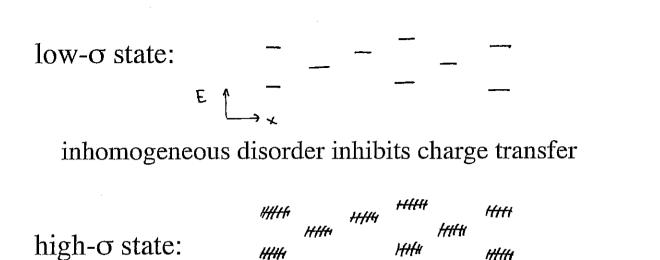


METAL-INSULATOR TRANSITION

 $[\log \sigma - > \operatorname{high} \sigma]$

RMM, NIFS

Monte Carlo simulations for a line-width modulated MI transition



homogeneous (collisional) widths enable charge transfer

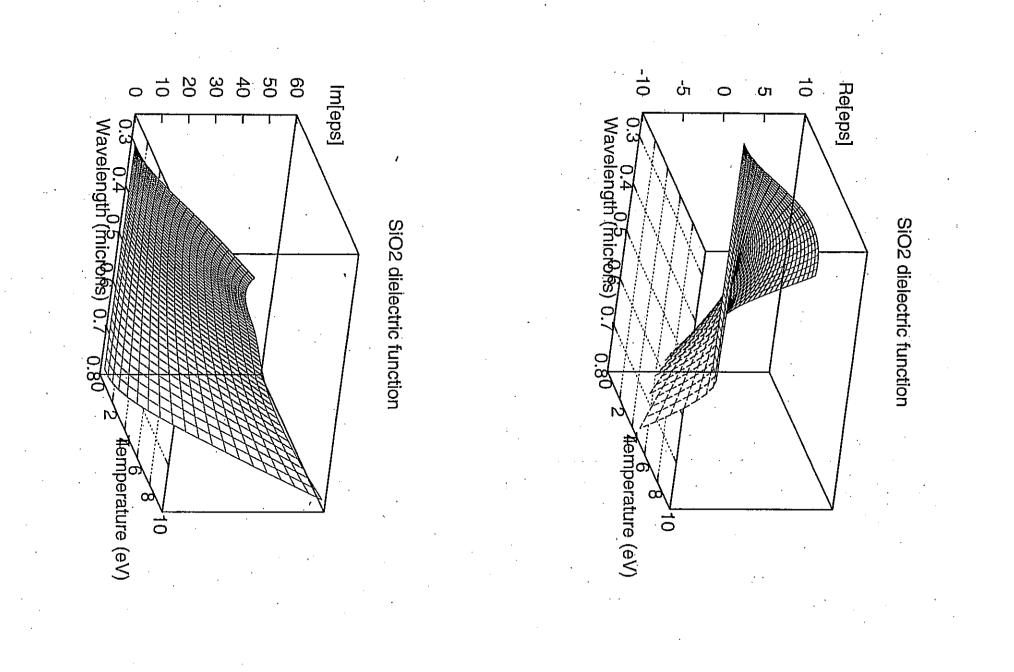
Linewidth controls conduction

"Black glass"

 SiO_2 Al_2O_3 MgF_2 have Ne-like closed-shell configurations.

Large energy gap (2s-2p to 3s-3p) ==> transparent insulators. At WDM temperatures, electrons can be excited $2p \rightarrow 3s$ leaving long-lived holes in 2p states (band minima, local potentials) Holes permit absorption by intra-atomic transitions $2s \rightarrow 2p$ *Experimental indications of this phenomenon*: D. Price, Livermore -- USP laser absorption T. Tanabe, Kyushu University -- reactor experiment P. Renaudin, CEA Bruyeres -- sapphire emission spectrum F. Bieniosek - LBL/LANL experiment Signature: anomalous $\varepsilon(\omega)$ at WDM temperatures:

 $\operatorname{Im}(\varepsilon) > \operatorname{Re}(\varepsilon) > 0$



MODELING TOOLS TO STUDY WDM

R. More, T. Kato, H. Yoneda

J. Wurtele, J. Barnard, G. Penn, A. Friedman

- o New EOS code
- o Planar hydrodynamic code
- o Electromagnetic wave-solver for laser pump-probe ellipsometry
- o Material models for Au, Sn, W, glass, Br₂, etc.
- o Monte Carlo simulation of metal-insulator transition
- o Foil heating simulations using LLNL Hydra code. Collela code project
- o Beam-target interaction codes for ion beam propagation and heating

Warm dense matter involves liquid-vapor transition

Two-phase EOS with Maxwell construction

Equilibrium is only the simplest possibility Requires seeds for bubbles or droplets

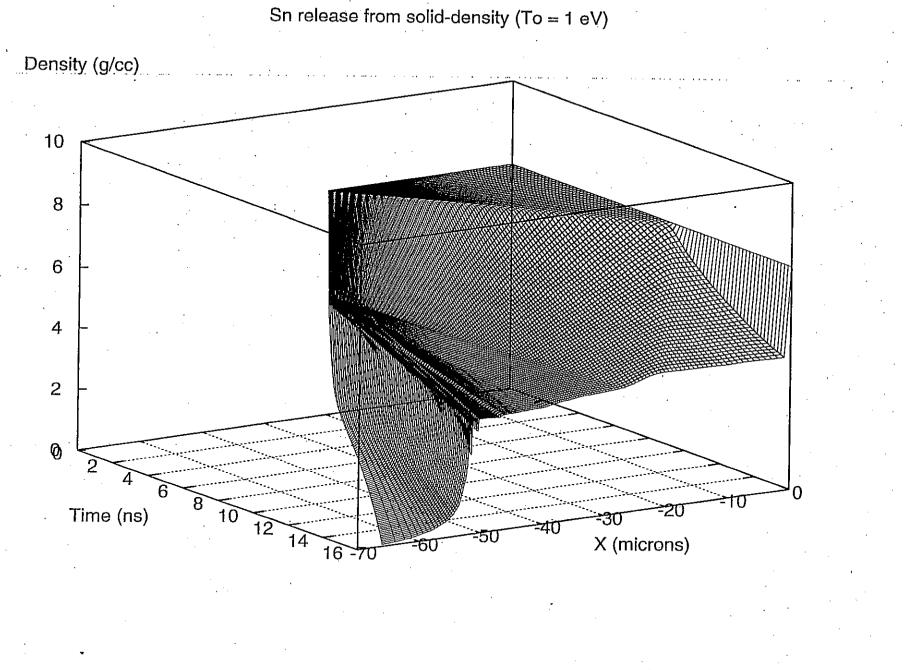
Evaporation / condensation kinetics is fast at high ρ , high T

slower at low ρ , low T

"Spinodal" region has a micro-instability when $\frac{\partial p}{\partial \rho} < 0$

1st generation: Hydrodynamics with equilibrium EOS (Maxwell)
2nd generation: Surface tension, yield strength, evaporation kinetics

EVERYTHING must be verified by experiment.



Hydrodynamic release into liquid-vapor region:

accurate EOS + good resolution + robust EOS look-up

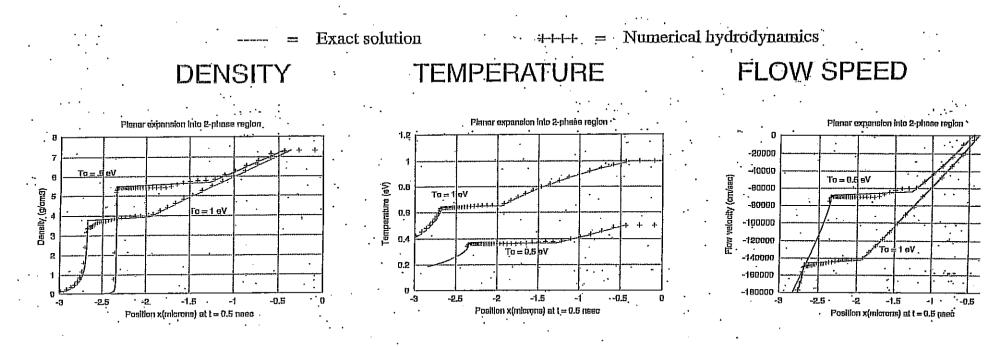
Release from a uniform initial state: More, Kato, Yoneda find shelf structure.

o Sharp interface of liquid-metal region

o Low-density (2- Φ) precursor

Numerical simulation *agrees with* exact analytic solution

(*) also agrees with Nishihara particle simulation



Shock-release experiments (M. Knudsen)

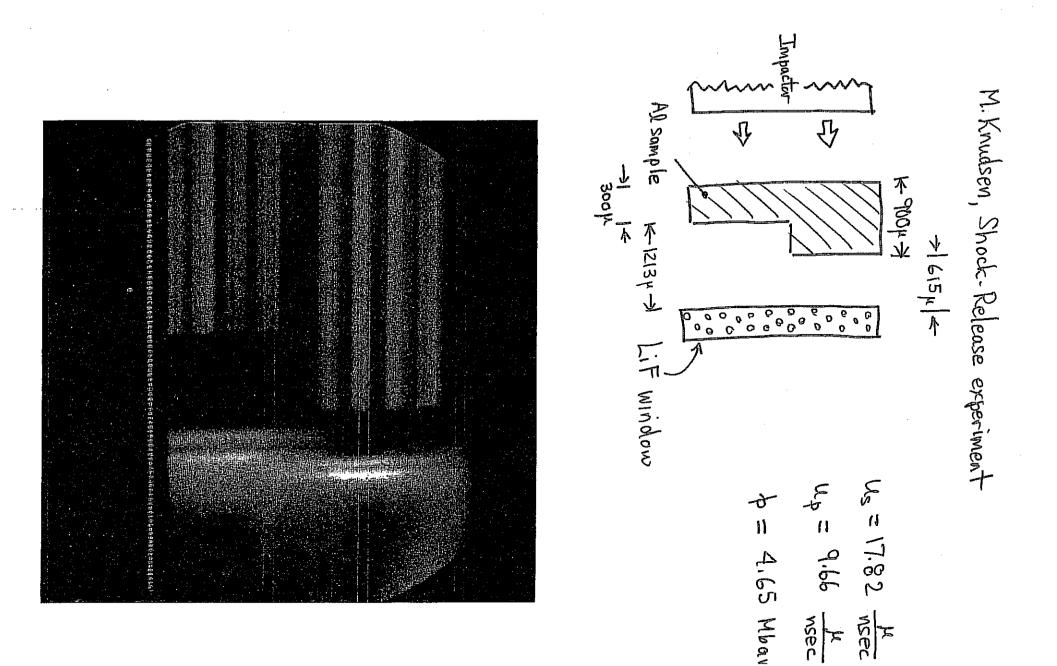
Two-flash signal when aluminum release hits LiF window.

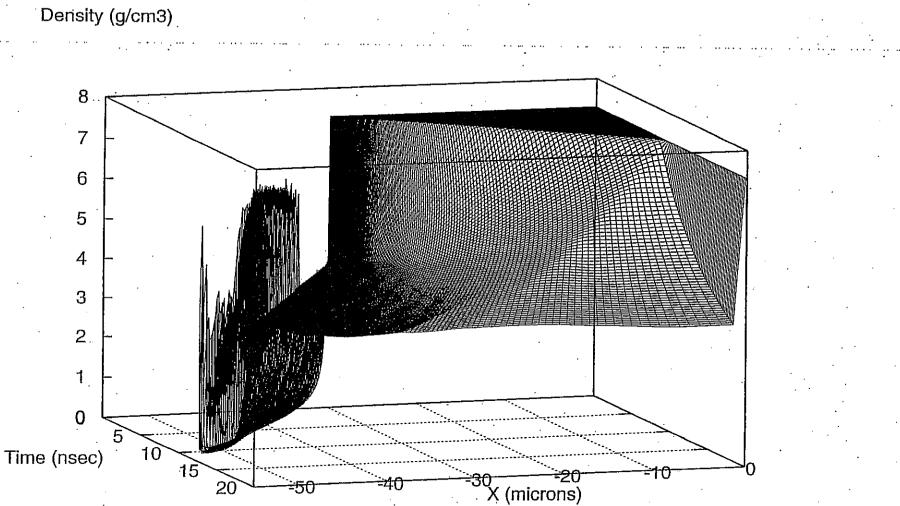
Simulate Sn release from solid density 1 eV initial state

Low-density precursor ==> first flash Liquid-density layer ==> second flash

Calculate with new aluminum EOS:

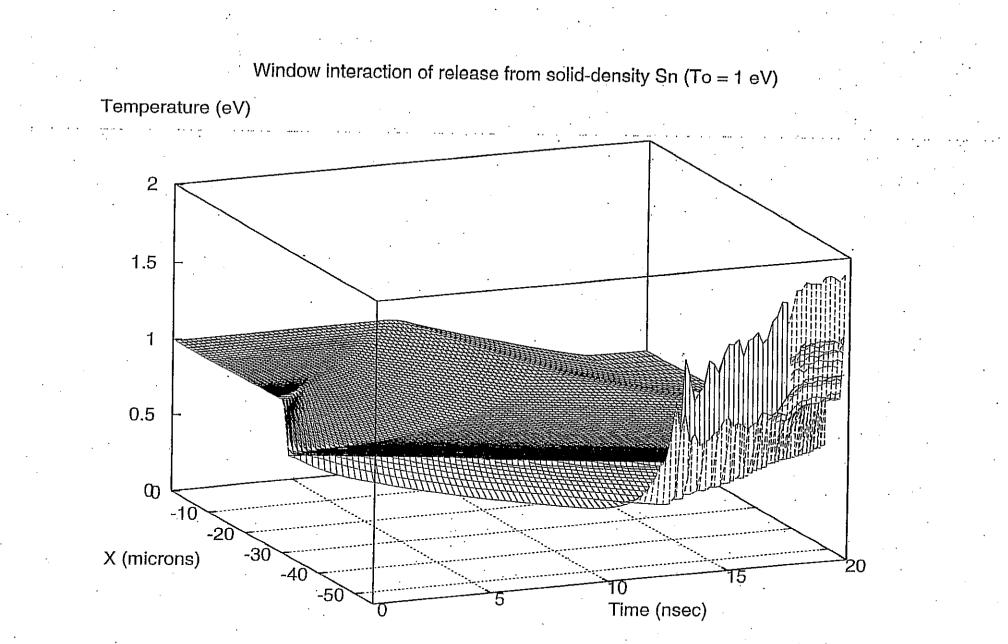
3 Speeds are *consistent* with SNLA experiment: u_s, v_{fast}, v_{slow} Shock release, isochoric release both follow adiabats Shock release material begins with particle velocity u_p Window interaction blocks emission when liquid slug hits it.

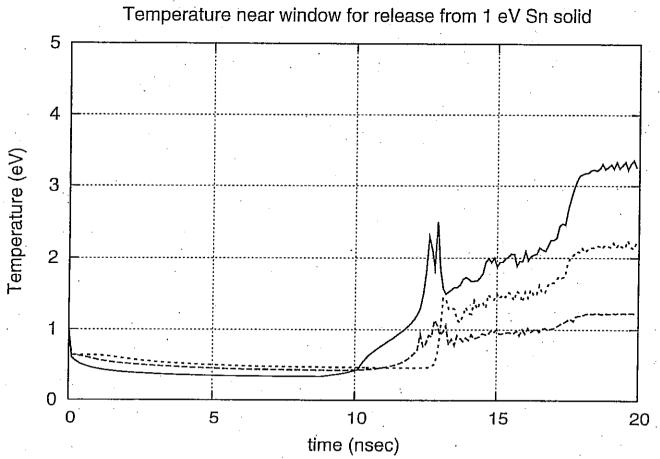




Window interaction of release from solid-density Sn (To = 1 eV)

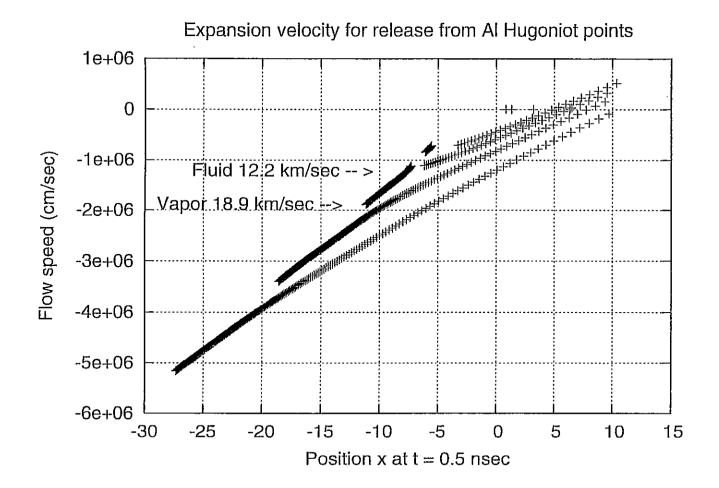
a second s





Compare release speeds:

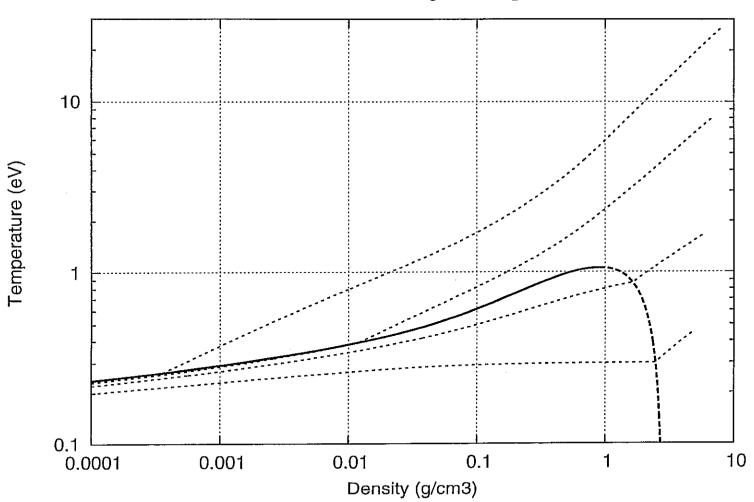
	code	-∱-	u _p	<u></u>	V _e	V _{exptl}
FLUID	12.2 km/s	÷	9.7 km/s	=	21.9	21.2 - 22.7
VAPOR	18.9 km/s	╋	9.7 km/s	=	28.6	25.1 - 27.6



2-phase Hydro and Shock-Release Experiments

o Does p ~ 4.6 Mbar Al release into the 2Φ region?	YES		
o Does the 2Φ release wave make 2 light flashes?	YES		
o Are speeds and times ~ correct for some aluminum EOS?	YES		
o Does LiF turn opaque when hit by a strong shock?	Apparently		
Can we simulate the whole experiment? (shock, release, window interaction)			
o Is there a clear signature in $v_1(p)$, $v_2(p)$?			

The experiments constrain ρ_c , T_c and probably S_c



Al adiabats releasing from Hugoniot

NEW EOS IS BASED ON SAHA EQUATION

plus close attention to low-temperature 2-phase region

o Up to 10⁹ excited states parametrized in Gj(E) ==> Gj(E, ρ) NIST data for neutrals Semiclassical SCF data for ions

o Debye, Gruneisen and Lindemann laws plus improved fluid EOS

Cohesive energy, Bulk modulus, melting temp, latent heat, boiling point, Debye temp, Gruneisen constant, experimental molecular bonding, electron affinity, excited states

- o Includes diatomic molecules and negative ions
- o 2Φ EOS = Maxwell construction for liquid-vapor equilibrium
- o All TD functions and accurate TD consistency

TESTED with vapor pressure, Hugoniot and QMD data

New Tungsten EOS

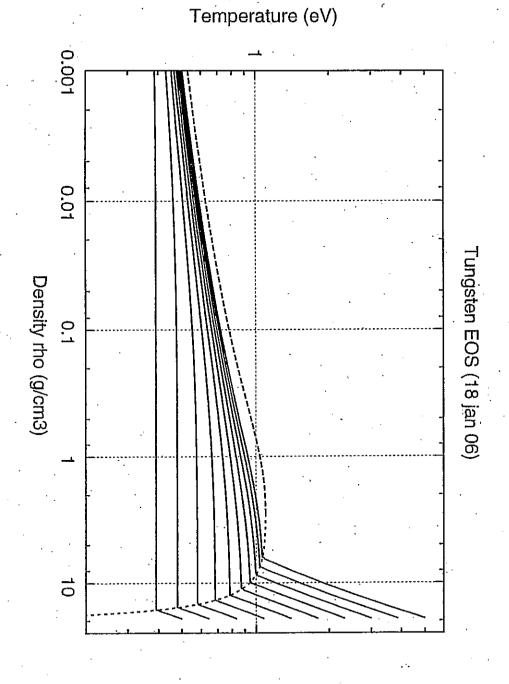
Low-T data: $\rho_0, E_{coh}, B, T_{melt}, L_{melt}, \Delta S_{melt} =$ excited states of neutral atom (NIST tables) $L_m/T_m, \gamma_G, \Theta_D$

Shock-wave Hugoniot (Marsh book)

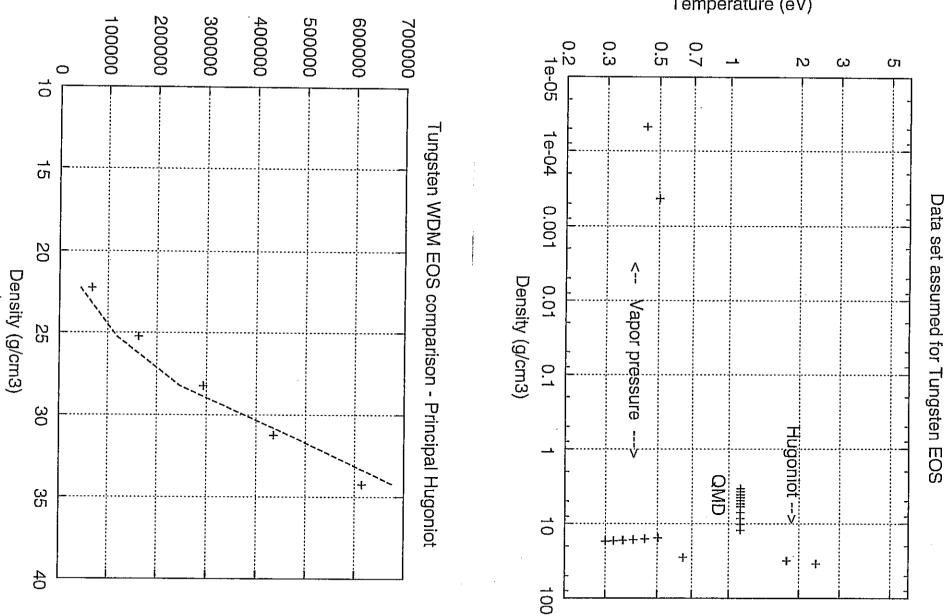
Vapor pressure (AIP Handbook)

QMD calculations for T = 13000K (M. Desjarlais, SNLA)

Critical point 2 1 eV depends strongly on QMD data

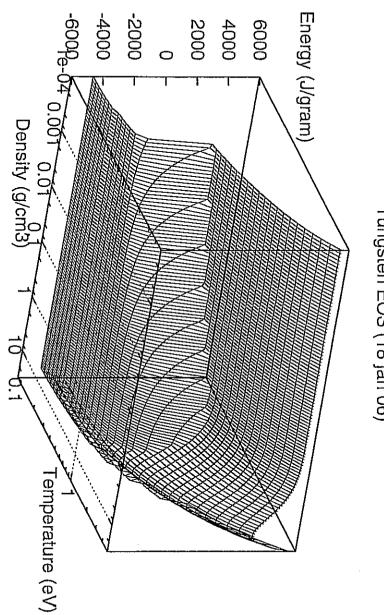


Neutral Tungsten excited-states E .6 (O Density of excited states Go(E) - neutral W ഥ 5 _____ Energy (eV) Energy (eV) . 4 3 ... [.]2 1 ۲. ۲ <u>ଜ</u>. 00 <u>0</u>2 0 4 30 20 ę. .0 statistical weight 1 2 0 3 4 5 6 7 Angular momentum J



pressure (Joules/cm3)

Temperature (eV)

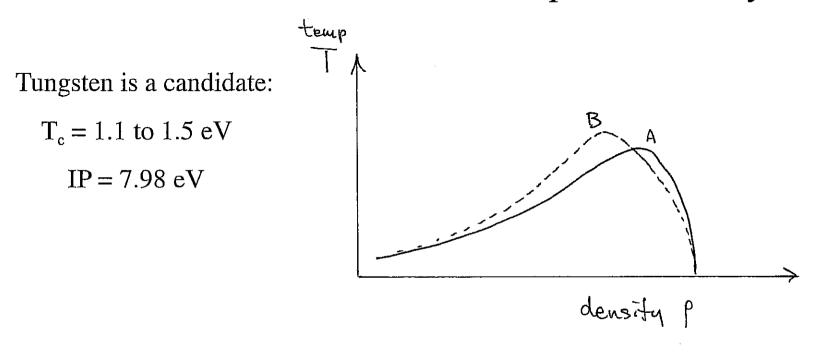


۲

Tungsten EOS (18 jan 06)

QUESTION:

Do excitation and ionization distort the 2-phase boundary?



New Tungsten EOS constrained by QMD data from M. P. Desjarlais (SNLA)

Atom pair-potential V(R) changes with excitation, ionization. For these materials, the fluid "corresponding states" EOS is invalid. $T_e \neq T_i$ is a common type of non-equilibrium

e-i collisional heat exchange is slow

Cannot simply add electron and ion contributions to the EOS

At WDM conditions the ion p, E are ~ 50 % of total.

Should include electron-ion Coulomb interaction in Helmholtz free energy

Two-temperature EOS theory gives a formal structure

F(
$$\rho$$
, Te, Ti) $\dots > dF = -S_e dT_e - S_i dT_i + \frac{p}{\rho^2} d\rho$

RMM, NATO ASI 1982

A new type of "tricritical point" with one mechanical variable and 2 T's

There are many applications of WDM information:

Contributions to fusion research

Pulsed power - electrical heating and wire dynamics
ICF - Early time behavior; scale-up pathway for HIF
MFE - Pellet injection experiments; wall interactions
Radiation sources (EUV)
Cutting and machining with lasers

Plasma processing technology

Future plasma semiconductors?

Applications to geophysics, astrophysics, condensed-matter