NAVAL AIR TRAINING COMMAND



NAS CORPUS CHRISTI, TEXAS CIN Q-2C-9900

CHIEF OF NAVAL AIR TRAINING



ADVANCED HELICOPTER FLIGHT IUT MPTS CURRICULUM

2009



DEPARTMENT OF THE NAVY

CHIEF OF NAVAL AIR TRAINING CNATRA 250 LEXINGTON BLVD SUITE 102 CORPUS CHRISTI TX 78419-5041

CNATRAINST 1542.91H N714

08 SEP 09

CNATRA INSTRUCTION 1542.91H

Subj: ADVANCED HELICOPTER INSTRUCTOR UNDER TRAINING MULTI-SERVICE PILOT TRAINING SYSTEM

- 1. <u>Purpose</u>. To publish the curriculum for training Instructors Under Training to instruct student military aviators to assist in the Undergraduate Advanced Helicopter phase of training.
- 2. <u>Cancellation</u>. CNATRAINST 1542.91G will cancel when the last IUT finishes that curriculum.
- 3. <u>Action</u>. This curriculum is effective on receipt. No changes will be made without written authorization of the Chief of Naval Air Training (CNATRA).

4. Forms

- a. The Aviation Training Forms required by this directive are computer generated in the Training Integration Management Systems (TIMS) at Training Air Wing (TRAWING) FIVE. This system has been assigned a system form number of CNATRA 1542/2020. CNATRA point of contact is the current Pipeline Training Officer, CNATRA (N714), DSN 861-3894. An update of these forms shall be accomplished no later than the issuance of this curriculum.
- b. The CNATRA-GEN forms are available on the CNATRA website https://www.cnatra.navy.mil/pubs/forms.htm. These forms may be saved to your computer and filled out prior to printing or printed blank. The forms shall not be altered or modified, if changes are desired, a change request shall be submitted to CNATRA.

JAMES A. CRABBE Chief of Staff

LARGE FORMAT (8.5 X 11)
Distribution:
CNATRAINST 5215.1S
List I (D, P, Q)

Copy to:
CNO (N00T)
CMC
NETC
NAVAIRWARCENTRASYSDIV Orlando
CNATRA (N7)
NETSAFA
DLIELC/LEACS
8TH FTS, VANCE AFB OK
CNATRA (N734)
COMTRAWING TWO (COOP File)
TRAWING FIVE (HITU (6))

Stocked: CNATRA

SMALL FORMAT (5.5 X 8.5) CNATRA Distribution: CNATRA (N714) (1) HELTRARON EIGHT (3) HELTRARON EIGHTEEN (3) HELTRARON TWENTY-EIGHT (3) TRAWING FIVE (3) TRAWING FIVE (HITU (150))

LIST OF EFFECTIVE PAGES

Original 8 SEP 09

Total number of pages is 218 consisting of the following:

Page Number	Issue	Page Number	Issue
Letter - 2		IV-1 - IV-3 IV-4 IV-5 - IV-22 V-1 - V-4 V-5 V-6 - V-11 V-12 V-13 V-14 V-15 - V-16 V-17 V-18 V-19 V-20 - V-21 V-22 V-23 - V-30 VI-1 - VI-10 VII-1 - VIII-18 VIII-1 - VIII-18 VIII-19/(VIII-20 blank) IX-1 - IX-4 IX-5 IX-6 - IX-8 IX-9 IX-10 IX-11 IX-12 - IX-30 IX-31/(IX-32 blank) X-1/(X-2 blank)	10101010101010101010

BLANK PAGE

TABLE OF CONTENTS

		PAGE
SUMMARY	OF CHANGES	v
COURSE I	DATA	vii
ABBREVIA	ATIONS	XV
GLOSSAR?	Y	xxi
CHAPTER	I. GENERAL INSTRUCTIONS	
	SYLLABUS MANAGEMENT	I-1
	TRAINING MANAGEMENT	I-1
	BASIC HITU AND IP COURSE FLOW	I-4
	UPGRADE COURSE FLOW	I-5
	GROUND TRAINING AND BRIEFING REQUIREMENTS	I-6
	MISSION GRADING PROCEDURES AND EVALUATION POLICIES .	I-7
	SPECIAL INSTRUCTIONS AND RESTRICTIONS	.I-11
CHAPTER	II. GROUND TRAINING	
	INDOCTRINATION (G01)	.II-1
	HELICOPTER AIRCREW BREATHING DEVICE (G02)	.II-2
	SAFETY (G03)	.II-3
	SYSTEMS 'B' (C01)	.II-4
	HELICOPTER AERODYNAMICS (CO2)	.II-5
	PREFLIGHT PROCEDURES 'B' (CO3)	
	COURSE RULES FLIGHT PROCEDURES (C05)	
	CONTACT 'B' FLIGHT PREPARATION BRIEF (C09)	.II-9
	NATOPS EXAMINATIONS (CO6)	
	CONTACT STAGE EXAM (C10)	
	GLOBAL POSITIONING SYSTEM (G04)	
	SYSTEMS 'C' (C07)	
	MISSION PLANNING SYSTEM (N01)	
	TACTICS FLIGHT PROCEDURES (T01)	
	EMERGENCY PROCEDURES (C08)	
	BASIC INSTRUMENT FLIGHT PROCEDURES (101)	
	INSTRUMENT NAVIGATION (I03)	
	RADIO INSTRUMENTS (I04)	
	INSTRUMENT GROUND SCHOOL (105)	
	INSTRUMENT STAGE EXAM (106)	
	VISUAL FLIGHT RULES NAVIGATION (NO2)	
	LOW-LEVEL NAVIGATION (N03)	
	VISUAL FLIGHT RULES NAVIGATION STAGE EXAM (N04)	
	FLIGHT INSTRUCTOR TRAINING COURSE (G05)	
	COMMODORE IN-BRIEF (G06)	
	CROSS-COUNTRY PROCEDURES (G07)	II - 27

	INSTRUCTOR CRM (G08)II-28
	MPTS/TIMS TRAINING (G09)II-29 CHECKOUT HITU/CHECK-IN SQUADRON (G10)II-30
	STANDARDIZATION OFFICER DEBRIEF (G11)
	SHIPBOARD OPERATIONS/SEARCH AND RESCUE (S01)II-32
	TACTICS 'C' STAGE EXAM (S02)II-33
	FORMATION (F01)
	FORMATION STAGE EXAM (F02)
	NIGHT VISION DEVICE TRAINING (V01)II-36
	NIGHT VISION DEVICE STAGE EXAM (V02)II-37
CHAPTER	III. NATOPS TRAINING
	MATRICESIII-1
	STAGE MIFIII-1
	COCKPIT PROCEDURES TRAINER (C20)III-3
	CONTACT 'B' (C40)III-5
	CONTACT 'B' (C41)III-8
	NATOPS CHECK RIDE (C42)III-10
CHAPTER	IV. CONTACT TRAINING
	MATRICESIV-1
	STAGE MIFIV-1
	CONTACT SIMULATOR 'C' MODEL TRANSITION (C30)IV-4
	CONTACT 'C' MODEL TRANSITION/CHECK RIDE (C43)IV-5
	NIGHT CONTACT 'C' (C44)IV-7
	INSTRUCTOR PILOT CONTACT 'C' (C45)IV-9
	INSTRUCTOR PILOT NIGHT CONTACT 'C' (C46)
	ADVANCED TRANSITION CONTACT 'B' (C21)
	ADVANCED TRANSITION CONTACT 'B' (C47)
	ADVANCED TRANSITION CONTACT 'B' (C48)
	CONTACT 'B' ADVANCED STAGE CHECK RIDE (C49)IV-20
CHAPTER	V. INSTRUMENT TRAINING
	MATRICES
	STAGE MIFV-1
	BASIC INSTRUMENTS (I30)
	BASIC INSTRUMENTS (140)V-7
	BASIC INSTRUMENTS (141)V-9
	EMERGENCY PROCEDURES (I31)
	RADIO INSTRUMENTS (I32)
	RADIO INSTRUMENTS (142)
	RADIO INSTRUMENTS (143)

	INSTRUMENT CHECK RIDE (144)
	INSTRUCTOR PILOT BASIC INSTRUMENTS (145)V-24
	INSTRUCTOR PILOT OBSERVE RADIO INSTRUMENTS (146)V-26
	INSTRUCTOR PILOT OBSERVE BASIC INSTRUMENTS (147)V-27
	INSTRUCTOR PILOT RADIO INSTRUMENTS (148)V-28
CHAPTER	VI. NAVIGATION TRAINING
	AIRCRAFTVI-1
	MATRICESVI-1
	STAGE MIF
	VISUAL NAVIGATION (N40)VI-3
	LOW-LEVEL NAVIGATION (N41)VI-5
	LOW-LEVEL NAVIGATION CHECK RIDE (N42)VI-7
	INSTRUCTOR PILOT LOW-LEVEL NAVIGATION (N43)VI-9
CHAPTER	VII. FORMATION TRAINING
	MATRICESVII-1
	STAGE MIFVII-2
	FORMATION (F40)VII-3
	COMBAT CRUISE FORMATION (F41)VII-5
	FORMATION CHECK RIDE (F42)VII-7
CHAPTER	VIII. TACTICAL TRAINING
	MATRICESVIII-1
	TACTICS STAGE MIFVIII-2
	SHIPBOARD/SEARCH AND RESCUE STAGE MIFVIII-3
	NIGHT VISION DEVICE STAGE MIF
	TACTICS (T40)VIII-6
	FIELD DECK LANDING PRACTICE (S40)VIII-8
	SHIP DECK LANDING/TACTICS 'C' CHECK RIDE (S41)VIII-10
	SHIPBOARD OPERATIONS (S30)VIII-12
	SHIPBOARD OPERATIONS/SEARCH AND RESCUE (S42)VIII-13
	NIGHT VISION DEVICE FLIGHT (V40)VIII-15
	NIGHT VISION DEVICE CHECK RIDE (V41)VIII-18
CHAPTER	IX. COURSE TRAINING STANDARDS
	PURPOSEIX-1
	IUT DUTIES AND RESPONSIBILITIESIX-1
	GENERAL STANDARDSIX-1
	EXECUTIONIX-1
	JOB TASKSIX-2

		8	SEP	09
	GRADED ITEMS			
CHAPTER	X. MASTER MATERIALS LIST			
	FLIGHT TRAINING INSTRUCTIONS GROUND TRAINING PUBLICATIONS			

CNATRAINST 1542.91H

SUMMARY OF CHANGES

CHANGE NUMBER	DATE OF CHANGE	CHANGE DESCRIPTION	PAGES AFFECTED/ INITIALS
1	4/08/11	Incorporated	Revised pages 3, v, vii, xx through xxii, xxiv, I-3 through I-5, I-12, II-2, II-9, II-19, II-28, II-30, III-5, III-10, IV-4, V-5, V-12, V-14, V-17, V-19, V-22, IX-5, IX-9, IX-11; reprinted pages 4, vi, viii, xix, xxiii, I-6, I-11, II-1, II-10, II-20, II-27, II-29, III-6, III-9, IV-3, V-6, V-11, V-13, V-18, V-20/21, IX-6, IX-10, and IX-12

BLANK PAGE

COURSE DATA

- 1. <u>Course Title</u>. Advanced Helicopter Flight Instructor Under Training (IUT), Multi-Service Pilot Training System (MPTS).
- 2. Course ID Number (CIN). Helicopter Q-2C-9900.
- 3. <u>Location</u>. Naval Air Station, Whiting Field, Milton, Florida 32570.
- 4. Course Status. Active.
- 5. <u>Course Mission</u>. Advanced Helicopter Flight IUT, MPTS is designed to provide designated aviators with appropriate flight procedures, instructional methodology, and techniques to instruct undergraduate rotary-wing flight students in the Advanced Helicopter MPTS.
- 6. <u>Prerequisite Training</u>. Designated Naval Aviator/military pilot.
- 7. Security Clearance Requirements. None.
- 8. Follow-on Training. As required to maintain currency.
- 9. <u>Course Length</u>. Overall time to train calculated in accordance with CNATRAINST 1550.6E.

	Calendar <u>Weeks</u>	Calendar <u>Days</u>	Training <u>Days</u>
Basic Helicopter Instructor Training Unit and Instructor Pilot course	13.7	96.1	62.4
Contact Upgrade	2.4	16.7	10.8
Formation Upgrade	1.2	8.3	5.4
Tactics Upgrade	1.1	7.6	4.9
Night Vision Device (NVD) Upgrade	1.6	11.1	7.2

10. Class Capacity. Variable.

- 11. <u>Instructor Requirements</u>. As established by Chief of Naval Air Training planning factors.
- 12. Course Curriculum Model Manager. Commander, Training Air Wing FIVE (COMTRAWING FIVE).
- 13. Quota Management Authority. Chief of Naval Air Training.
- 14. Quota Control. Chief of Naval Operations.
- 15. Course Training Subjects

a. Initial Ground Training

INITIAL GROUND TRAINING					
Stage	Symbol	Hours			
Indoctrination	G01	1.5			
Helicopter Aircrew Breathing Device	G02	4.0			
Safety	G03	1.0			
Global Positioning System	G04	1.0			
Flight Instructor Training Course	G05	26.0			
Commodore In-Brief	G06	0.5			
Cross-Country Procedures	G07	0.5			
Instructor Crew Resource Management	G08	1.5			
MPTS/TIMS Training	G09	2.5			
Checkout HITU/Check-In Squadron	G10	2.0			
Standardization Officer Debrief	G11	2.0			
Total		42.5			

b. Initial Flight Support

INITIAL FLIGHT SUPPORT					
Stage	Symbol	Hours			
Systems 'B'	C0101-07	8.50			
Systems Exam	C0190	1.00			
Helicopter Aerodynamics	C0201-19	24.00			
Aerodynamics Exam	C0290	1.00			
Preflight Procedures 'B'	C0301	2.00			
Course Rules Flight Procedures	C0501	2.00			
Course Rules Exam	C0590	1.00			
Contact 'B' Flight Preparation Brief	C0901	3.00			
NATOPS Examinations (Open-Book)	C0601	3.00			
NATOPS Examinations (Closed-Book)	C0690	3.00			
Systems 'C'	C0703	2.00			
Contact Stage Exam	C1090	1.50			
Mission Planning System	N0101	2.00			
Tactics Flight Procedures	T0101-4	1.00			
Emergency Procedures	C0801-2	1.50			
Basic Instrument Flight Procedures	I0101-3	1.50			
Instrument Navigation	I0301	6.00			
Instrument Navigation Exam	I0390	3.00			
Radio Instruments	I0401-9	6.00			
Instrument Ground School	I0501	5.00			
Instrument Ground School Exam	I0590	2.00			
Instrument Stage Exam	I0690	1.50			
Visual Flight Rules Navigation	N0201-3	2.50			
Low-Level Navigation	N0301	2.50			
Visual Flight Rules Navigation Stage Exam	N0490	1.50			
Total		88.00			

c. $\underline{\text{Initial Flight Training}}.$ Below are the programmed times for each stage and media.

INITIAL FLIGHT TRAINING							
Disk /Droots	CI	CPT		SIM		Dual	
Flight/Events	Flts	Hrs	Flts	Hrs	Flts	Hrs	
Cockpit Procedures Trainer	3	3.9					
Contact 'B'					6	12.6	
NATOPS Check Ride					1	2.0	
Contact 'C' Model Transition/Check Ride			1	1.3	1	1.5	
Night Contact 'C'					2	3.6	
Basic Instruments			2	2.6	2	3.5	
Emergency Procedures			1	1.3			
Radio Instruments			5	6.5	4	8.6	
Instrument Check Ride					1	2.0	
Visual Navigation					1	1.7	
Low-Level Navigation					2	3.6	
Low-Level Navigation Check Ride					1	2.2	
Instructor Pilot Flights					7	13.9	
Totals	3	3.9	9	11.7	28	55.2	

d. <u>Upgrade Flight Support</u>

CONTACT UPGRADE FLIGHT SUPPORT					
Stage	Symbol	Hours			
Tactics Flight Procedures	T0105-6	0.5			
Contact Stage Exam	C1090	1.5			
Total		2.0			

FORMATION UPGRADE FLIGHT SUPPORT					
Stage	Symbol	Hours			
Formation	F0101-3	3.5			
Formation Stage Exam	F0290	1.5			
Total		5.0			

TACTICS 'C' UPGRADE FLIGHT SUPPORT							
Stage Symbol Hours							
Shipboard Operations/Search and Rescue	S0101-4	1.0					
Tactics 'C' Stage Exam	S0290	1.5					
Total							

NVD UPGRADE FLIGHT SUPPORT						
Stage	Symbol	Hours				
Night Vision Device Training	V0101-2	8.5				
Night Vision Device Stage Exam	V0290	1.5				
Total		10.0				

e. $\underline{\text{Upgrade Flight Training}}.$ Below are the programmed times for each stage and media.

CONTACT UPGRADE FLIGHT TRAINING						
Tildet (Terrent e		CPT		SIM		al
Flight/Events	Flts	Hrs	Flts	Hrs	Flts	Hrs
Tactics					1	2.0
Advanced Transition Contact 'B'	1	1.3			6	12.0
Contact 'B' Advanced Stage Check Ride					1	1.8
Totals	1	1.3			8	15.8

FORMATION UPGRADE FLIGHT TRAINING							
Flight/Events		CPT		SIM		Dual	
		Hrs	Flts	Hrs	Flts	Hrs	
Formation					2	4.0	
Combat Cruise Formation					1	2.0	
Formation Check Ride					1	2.0	
Totals					4	8.0	

TACTICS 'C' UPGRADE FLIGHT TRAINING						
Eliabt/Eta	CPT		SIM		Dual	
Flight/Events	Flts	Hrs	Flts	Hrs	Flts	Hrs
Field Deck Landing Practice					1	0.5
Ship Deck Landing/					1	0.5
Tactics 'C' Check Ride						
Shipboard Operations/Search			1	1.3	1	1.5
and Rescue						
Totals			1	1.3	3	2.5

NVD UPGRADE FLIGHT TRAINING							
714-2-1-1-1-	CPT		SIM		Dual		
Flight/Events	Flts	Hrs	Flts	Hrs	Flts	Hrs	
Night Vision Device Flight					4	7.2	
Night Vision Device Check Ride					1	2.0	
Totals					5	9.2	

16. Training Time Analysis

ADDITIONAL TRAINING TIME PER CURRICULUM HOUR/EVENT						
Training Area	Taxi/ Debrief	Total				
Flight	2.25	2.0	0.5	4.75		
Simulator/CPT	0.50	2.0	0.5	3.00		

- 17. <u>Physical Requirements</u>. As specified in the Manual of Medical Department, Chapter 15, and all applicable anthropometrical standards.
- 18. <u>Obligated Service</u>. Refer to MILPERSMAN for Naval personnel.
- 19. <u>Primary Instructional Methods</u>. Lecture, computer-assisted instruction (CAI), self- and group-paced study, and simulator/in-flight instruction.
- 20. <u>Preceding Curriculum Data</u>. This curriculum replaces CNATRAINST 1542.91G.
- 21. <u>IUT Performance Measurement/Application of Standards</u>. The standards outlined in Chapter IX, Course Training Standards

(CTS), are used to evaluate IUT performance of individual items and maneuvers. Final judgment regarding the satisfactory performance of any flight maneuver rests with the Standardization Instructor (SI), who must assess the environmental and systems factors affecting the conditions under which the performance is measured and the IUT's experience within the stage.

BLANK PAGE

ABBREVIATIONS

The following is a list of abbreviations used in the curriculum:

- a. ADDU Additional Duty
- b. ADF Automatic Direction Finder
- c. AERO Aerodynamics
- d. AFCS Automatic Flight Control System
- e. AGL Above Ground Level
- f. AIM Aeronautical Information Manual
- g. AIRMET Airman's Meteorological Information (In-Flight Weather Advisory)
- h. AOB Angle of Bank
- i. ASI Aviation Student Indoctrination
- j. ASR Airport Surveillance Radar
- k. ATC Air Traffic Control
- 1. ATF Aviation Training Form
- m. ATJ Aviation Training Jacket
- n. ATIS Automatic Terminal Information Service
- o. ATS Aviation Training Summary
- p. BAW Basic Air Work
- q. BI Basic Instrument
- r. BIFP Basic Instrument Flight Procedures
- s. CAI Computer-Assisted Instruction
- t. CAWW CNATRA Advisory Weather Warning
- u. CDI Course Deviation Indicator
- v. CDO Command Duty Officer
- w. CPT Cockpit Procedures Trainer

x. CR - Course Rules

y. CRM - Crew Resource Management

z. CTS - Course Training Standard

aa. DCONFP - Day Contact Flight Procedures

ab. DH - Decision Height

ac. DME - Distance Measuring Equipment

ad. DP - Departure Procedures

ae. ELVA - Emergency Low Visibility Approach

af. EMFP - Emergency Flight Procedures

ag. EOB - End of Block

ah. EP - Emergency Procedures

ai. FAA - Federal Aviation Administration

aj. FAC - Final Approach Course

ak. FAF - Final Approach Fix

al. FAR - Federal Aviation Regulation

am. FDC - Flight Data Center

an. FDO - Flight Duty Officer

ao. FIH - Flight Information Handbook

ap. FLIP - Flight Information Publication

aq. FORMFP - Formation Flight Procedures

ar. FP - Full Panel

as. FPC - Final Progress Check

at. FSS - Field Service Station

au. FTI - Flight Training Instruction

av. GCA - Ground-Controlled Approach

aw. GPS - Global Positioning System

- ax. GPSFP Global Positioning System Flight Procedures
- ay. GPU Ground Power Unit
- az. HABD Helicopter Aircrew Breathing Device
- ba. HITU Helicopter Instructor Training Unit
- bb. HLT Helicopter Landing Trainer
- bc. HOSTAC Helicopter Operations from Ships Other Than Aircraft Carriers
- bd. HSI Horizontal Situation Indicator
- be. IAF Initial Approach Fix
- bf. IAW In Accordance With
- bg. ICAO International Civil Aviation Organization
- bh. IFM Instrument Flight Manual
- bi. IFR Instrument Flight Rules
- bj. IGS Instrument Ground School
- bk. ILS Instrument Landing System
- bl. IMC Instrument Meteorological Conditions
- bm. INAV Instrument Navigation
- bn. IP Instructor Pilot
- bo. IPC Initial Progress Check
- bp. ITF Instructor Training Form
- bq. ITJ Instructor Training Jacket
- br. ITO Instrument Takeoff
- bs. IUT Instructor Under Training
- bt. JOG Joint Operations Graphic (Chart)
- bu. KIAS Knots Indicated Airspeed
- bv. KNDZ NAS South Whiting Field

- bw. LAHSO Land and Hold Short Operations
- by. LLBI Low-Level Basic Instruments
- bz. LLNAV Low-Level Navigation
- ca. LOA Letter of Agreement
- cb. LOC Localizer
- cc. LSC Level Speed Change
- cd. LSE Landing Signalman Enlisted
- ce. MAP Missed Approach Point
- cf. MCA Minimum Crossing Altitude
- cg. MDA Minimum Descent Altitude
- ch. MIF Maneuver Item File
- ci. MIL Mediated Interactive Lecture
- cj. MOCA Minimum Obstruction Clearance Altitude
- ck. MPS Mission Planning System
- cl. MPTS Multi-Service Pilot Training System
- cm. MRA Minimum Reception Altitude
- co. NAVAID Navigational Aid
- cp. NDB Non-Directional Beacon
- cq. NDZ South Whiting Field
- cr. NG No Grade
- cs. NI NATOPS Instructor
- ct. NOTAMS Notices to Airmen

- cu. NVD Night Vision Device
- cv. NVG Night Vision Goggles
- cw. OBS Omni-Bearing Selector
- cx. OLF Outlying Field
- cy. OPNAV Office of the Chief of Naval Operations
- cz. ORM Operational Risk Management
- da. OSC On-Scene Commander
- db. PAC Pilot at Controls
- dc. PAPI Precision Approach Path Indicator
- dd. PAR Precision Approach Radar
- de. PMSV Pilot-to-Metro Service
- df. PNAC Pilot Not at Controls
- dg. PP Partial Panel
- dh. PT Procedure Turn
- di. RI Radio Instruments
- dj. RIFP Radio Instruments Flight Procedures
- dk. RNAV Area Navigation System
- dl. RON Remain Overnight
- dm. RPM Revolutions Per Minute
- dn. RV Radar Vectors
- do. RWOP Rotary Wing Operating Procedures
- dp. SAR Search and Rescue
- dq. SFP Shipboard Flight Procedures
- dr. SI Standardization Instructor
- ds. SIGMET Significant Meteorological Information
- dt. SLAP Solar/Lunar Almanac Prediction (software)

CNATRAINST 1542.91H CH-1 8 APR 11

du. SMA - Student Military Aviator

dv. SNA - Student Naval Aviator

dw. SOP - Standard Operating Procedure

dx. SRT - Standard Right Turn

dy. SS - Self-Study

dz. SSR - Special Syllabus Requirement

ea. STARS - Standard Terminal Arrivals

eb. SYS - Systems

ec. TACAID - Tactical Airborne Information Document

ed. TACAN - Tactical Air Navigation

ee. TERF - Terrain Flight

ef. TFP - Tactics Flight Procedures

eg. TFR - Temporary Flight Restriction

eh. TLA - Tactical Landing Area

ei. TOT - Turbine Outlet Temperature

ej. VASI - Visual Approach Slope Indicator

ek. VFR - Visual Flight Rules

el. VFRNAV - Visual Flight Rules Navigation

em. VMC - Visual Meteorological Conditions

en. VNAVFP - Visual Navigation Flight Procedures

eo. VOR - Very High Frequency (VHF) Omnidirectional

Range

ep. VSI - Vertical Speed Indicator

eq. WW - Weather Warning

GLOSSARY

- 1. Advancing X. Completed event within the normal syllabus flow. Excludes events with last characters in the range 85-89.
- 2. <u>Aviation Training Form</u>. A grade sheet documenting pilot (student) performance for all categories of training regardless of media, phase, or stage.
- 3. Aviation Training Jacket. The ATJ is the pilot's (student) training record. It contains ATFs, calendar card, grade reports, and all other associated training information. It is filed in Student Control and follows the student through all phases of training.
- 4. <u>Aviation Training Summary</u>. A tabular sheet listing the MIF and maneuver grades within a training stage.
- 5. <u>Block of Training</u>. A sequential series of lessons within a training stage sharing an identical MIF. The third character in the lesson designator identifies a block.
- 6. <u>Check Ride (SXX90)</u>. A flight check in any stage of training.
- 7. <u>Class Advisor</u>. An Instructor Pilot assigned by Student Control to provide counseling and guidance to a specific pilot (student) throughout the applicable syllabus.
- 8. <u>Contact</u>. The stage of training that combines both day and night familiarization.
- 9. <u>Course of Training</u>. The entire program of preflight, flight, simulation, academics, and officer development conducted in all media during the programmed training days.
- 10. <u>Course Training Standard</u>. A description of required behaviors and standards of performance for a specific maneuver. These standards are in Chapter IX.
- 11. <u>Courseware</u>. The technical data, flight training instructions, audio, video, film, CAI, instructor guides, student study guides, and other training material developed to support and implement the syllabus of instruction.

- 12. <u>Critical Item</u>. Any maneuver coded with a plus sign (+). This symbol indicates the maneuver is required and must be accomplished to the specified standard in that block of training.
- 13. <u>Deliverables</u>. A CNATRA 1542/1827 (Rev 4-04) Training Review Board (TRB) Summary Form, generated by the TRB, that summarizes a specific pilot's progress in a given syllabus and provides detailed information on the application of MPTS training for that IUT. Deliverables indicate whether the quality and continuity of training provided was IAW CNATRAINST 1542.91H and indicate the degree of influence by "human factors" on the pilot's performance.
- 14. <u>Emergency Procedure</u>. Any degradation of aircraft systems or flight conditions requiring pilot action or intervention.
- 15. End of Block. Last event in block. In order to progress past EOB, the IUT must meet or exceed MIF on all critical items, and all optional items attempted, in the block. Flight shall consist of a cross-section of critical items; however, all critical items do not have to be accomplished on the last flight in block as long as MIF had been previously met.
- 16. Extra Training (SXX87). Additional IUT training flights ordered by the Operations Officer, or higher, in order to make up for documented instructional deficiencies.
- 17. Final Progress Check (SXX89). A special check normally given by the Commanding Officer (CO) or Executive Officer (XO). The CO may designate, in writing, FPC duty to a qualified O-4 or above. This is only done if the CO or XO is unqualified or unavailable to instruct in the required stage. A satisfactory FPC returns the IUT to normal syllabus flow. An unsatisfactory FPC results in a TRB.
- 18. <u>Flight Training Instruction</u>. A CNATRA-approved manual describing flight procedures and techniques for each training stage.
- 19. Hours per X (H/X). The average length for each event in a block, rounded to the nearest tenth of an hour.

- 20. <u>Initial Progress Check (SXX88)</u>. A special check given by the Operations Officer or his representative. A satisfactory IPC returns the IUT to normal syllabus flow. An unsatisfactory IPC results in an FPC.
- 21. <u>Instructor Training Form</u>. A grade sheet documenting IUT performance for all categories of training regardless of media, phase or stage.
- 22. <u>Instructor Training Jacket</u>. The ITJ is the IUT's training record. It contains ITFs, calendar card, grade reports, and all other associated training information. It is filed in the Instructor Training Unit and follows the IUT through all phases of training.
- 23. <u>Lesson Designator</u>. All syllabus events have a five-character lesson designator in the following format:

Char	Meaning	Remarks		
1 st	Stage	G-Ground C-Contact S-Shipboard/ SAR	N-Navigation I-Instrument V-Night Vision Device	F-Formation T-Tactical
2 nd	Media	0 or 1—Ground Training	2-CPT 3-Simulator	4-Aircraft
3 rd	Block	Sequential, ind	dicating block wi	thin stage.
4 th & 5 th	Event/Check Identifier		dicating event wi Des as shown belo 87-Extra I 88-Initial	w: raining
		85-Practice Simulator 86-Warmup	Check 89-Final E 90-Check F	Progress Check

- 24. <u>Maneuver Item File</u>. A listing of required maneuvers and associated proficiency levels for each block of training.
- 25. <u>Master Syllabus</u>. Chapters I-VIII list all training syllabus activities, prerequisites, and desired training flow for MPTS.

- 26. <u>Outcomes</u>. Potential courses of action following a Progress Check:
 - a. Pass Return to training.
 - b. Fail Proceed with the elimination process/eliminate.
- 27. Phase of Training. A major division in the course of training. MPTS consists of two phases: Primary and Advanced.
- 28. Pink ATF. A standard ATF that is printed on pink paper. The pink ATF is used to denote an unsatisfactory event generating a progress check.
- 29. <u>Progress Check Pilot</u>. An instructor pilot authorized to administer initial or final progress checks.
- 30. Ready Room Unsatisfactory. An unsatisfactory grade given for inadequate knowledge of flight procedures, systems, discuss items, emergency procedures, deficient preflight planning, or unofficer-like qualities.
- 31. <u>Special Syllabus Requirement</u>. One-time, ungraded demonstration item.
- 32. Stage of Training. All training of a particular type (Ground, Contact, Instruments, Navigation, Formation, Tactical) within a phase. The first character in the lesson designator identifies the stage of each lesson (Example: F4101 is in the Formation stage).
- 33. <u>Standardization Instructor</u>. The squadron commander will designate Standardization Instructors (SIs) for each stage.
- 34. <u>Student Monitoring Status</u>. Squadron-initiated status to address substandard pilot performance.
- 35. <u>Supplemental ATF</u>. A form inserted into an IUT's ITJ that contains non-syllabus information. Also referred to as a "writeup" in TIMS.
- 36. <u>Training Media</u>. MPTS media includes aircraft, simulator, cockpit procedures trainer, ground training, and CAI. The second character in the lesson identifier designates the training media.

- 37. <u>Training Review Board</u>. A fact-finding board appointed to conduct an administrative review of circumstances and procedures relative to a failed FPC.
- 38. <u>Warmup Event (SXX86)</u>. Additional events given to allow a student to regain a level of proficiency previously demonstrated which has diminished due to an extended break in training.
- 39. Yellow ATF. A standard ATF that is printed on yellow paper. The yellow ATF is used to denote an unsatisfactory event that does not generate a progress check.

BLANK PAGE

Chapter I

General Instructions

1. Syllabus Management

- a. Distribution. Participating squadron personnel.
- b. <u>Interpretation</u>. The syllabus is directive. Should circumstances create situations not covered within the scope of this syllabus, or specific course of action appears to conflict with other directives, consult CNATRA (N71).
 - c. Deviations. Document all deviations on the event's ITF.
- d. <u>Changes</u>. Recommended changes shall be submitted in accordance with CNATRAINST 1550.6E.
- e. Execution. IUTs will execute all the curriculum events through $\overline{\text{G1101}}$ before designation as an IP. All instructor upgrades beyond $\overline{\text{G1101}}$ will be conducted using squadron selection criteria.
- f. Syllabus Description. The Advanced Helicopter Instructor Under Training MPTS phase of flight training is designed to teach the fundamental skills of flying rotary-wing aircraft. All training is flown in either the TH-57B or the TH-57C aircraft. This syllabus is divided into stages. Stages are grouped by like flight training regimes: Contact, Instrument, Navigation, Tactical, and Formation. Each stage is subdivided into training blocks. The training blocks consist of a specified number of flights. Maneuver item files identify the acceptable level of performance that must be achieved at the completion of each training block.

2. Training Management

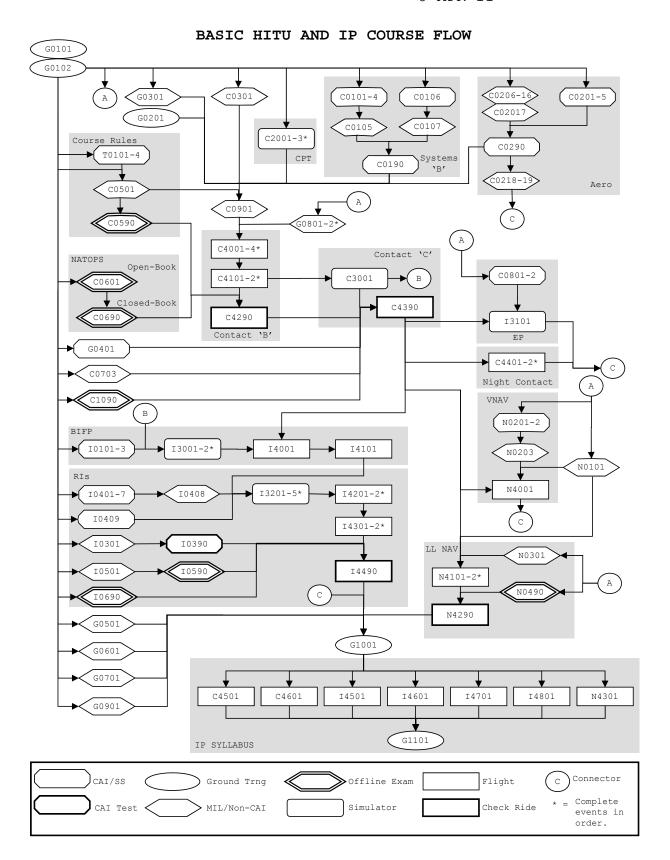
a. Syllabus Progression. Fly syllabus events within each stage sequentially, except as noted. Do not start a block without all prerequisites. IUTs may be in different stages or blocks simultaneously. Where applicable, IUTs will be eligible for, and shall be prepared for, more than one syllabus event. IUTs must complete all events. The flowcharts on pages I-4 and I-5 delineate the sequence of flying/device events and their ground training prerequisites. Any block of training may be

interrupted to facilitate continued progress during inclement weather or to facilitate cross-country training. System training management is designed to facilitate three graded events (flight, simulator, or exam) per IUT per day. No more than two flight or simulator events per day.

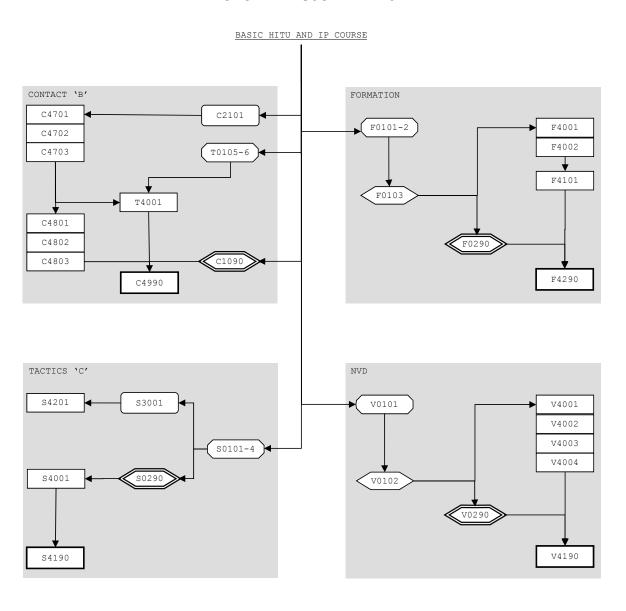
- b. <u>Accelerated Progression</u>. Under exceptional circumstances, an IUT's previous flight experience or demonstrated proficiency may warrant accelerated progression. Refer to CNATRAINST 3710.13F for additional information.
- c. $\underline{\text{Maneuver Continuity}}$. IUTs shall accomplish previously introduced maneuvers frequently enough to ensure maintaining required proficiency.
- d. $\underline{\text{Hours/X}}$. SIs shall plan and execute missions to meet H/X as closely as practical. If actual event length varies from H/X by more than 0.3 hours, annotate reason(s) in ITF's general comments section.
- e. <u>Special Syllabus Requirements</u>. SSRs are allocated to flights. Unless noted otherwise, SIs may accomplish SSRs on any flight within the block. SSRs shall be completed in the specified block. Annotate completed SSRs in the ITF's SSR comments section. Assign NG/1 as the SSR maneuver grade.
- f. <u>Instructor Training Jacket Reviews</u>. A jacket review shall be conducted during the Radio Instruments block in conjunction with I4301.
- g. <u>Instructor Pilot Flights</u>. IP flights can be flown by HITU instructors, but are intended to be flown by destination squadron ADDU SIs. In the course of the ADDU SIs' instruction, they shall observe HITU standardization and provide feedback to the HITU as required. These flights also serve as an opportunity for ADDU SIs to assimilate the IUTs into their destination squadron and to acquaint them with squadron operating methods.


CNATRAINST 1542.91H CH-1 8 APR 11

h. Flight Instructor Designation. On completion of the IUT syllabus and an interview with the IUT's designation squadron Commanding Officer, the IUT shall be designated in writing as a flight instructor in the appropriate categories. Designation letters will be filed in the pilot's NATOPS Flight Personnel Training and Qualification Jacket (OPNAVINST 3710.7U Form OPNAV 3760/32C or D).



UPGRADE COURSE FLOW





Note: These events are also completed as needed annually to maintain required currencies.

C4390	I0690
G0801	C4290
I3101	C0601
I4490	C0690
I0501	N0490
I0590	

3. Ground Training and Briefing Requirements

a. Mission Preparation

- (1) $\underline{\text{EOB Events}}$. The SI shall carefully review the ATS in planning the EOB event to ensure the profile includes opportunities to reach MIF on all critical items and optional items attempted in the block.
- (2) <u>Preparation</u>. IUTs shall arrive for each flight with:
 - (a) Thorough knowledge of:
- $\underline{\mathbf{1}}$. The flight's discuss items, as listed in Chapters III-VIII.
- $\underline{2}$. Procedural knowledge of the critical items for the event's training block.
- (b) A flight profile tailored to training requirements, weak areas, and continuity.
 - (c) The latest ATS for the stage.
- b. $\underline{\text{Briefing}}$. During the brief, the SI shall thoroughly cover the mission's:
 - (1) Event discuss items, as listed in Chapters III-VIII.
 - (2) Specific objectives.
- (3) Techniques and required procedures for accomplishing those objectives.
 - (4) Planned profile and contingencies.

c. <u>Debriefing</u>

- (1) After each event, the SI shall critique the IUT's performance using cause/effect analysis, particularly with respect to the CTSs.
- (2) The mission's complexity and IUT's progress will govern the time required for the debrief.
- (3) The SI shall input grades onto the ITF in a timely manner to allow the IUT sufficient opportunity to review and access a copy of his/her ATS prior to the next scheduled brief.

4. Mission Grading Procedures and Evaluation Policies

a. <u>General Grading and Evaluation Policy</u>. Maneuver Item Files listed in the MPTS are minimum stage/phase completion standards per maneuver.

b. Grading Procedures (Aircraft and Training Devices)

(1) Overall Grading

- (a) The overall grade for all flights and devices, with the exception of the NATOPS Check Ride, will be pass/fail.
- (b) The overall grade for the NATOPS Check Ride will be UQ, CQ, or Q as described below:
- $\underline{1}$. Unqualified (UQ Level) Fails to meet minimum acceptable criteria and needs supervised instruction.
- $\underline{2}$. Conditionally Qualified (CQ Level) Meets minimum acceptable criteria and is safe to fly as the pilot in command.
- $\underline{3}$. Qualified (Q Level) Displays good knowledge of operational procedures and a thorough understanding of the aircraft.

- (2) <u>Standard Maneuver Grading</u>. Use the following grading scale to document the IUT's characteristic performance on maneuvers attempted during each dual event, with the exception of maneuvers done during the NATOPS phase of training. This is an absolute grading scale. Judge the IUT's proficiency **only** against the item's course training standard.
- (a) Demonstrated (NG/1 Level). Enter "No Grade (NG)":
- $\underline{1}$. When the SI demonstrates the maneuver and the IUT does not subsequently perform it during the event.
- $\underline{2}$. To indicate accomplishing SSRs for that event. Specify completed SSRs in the ITF's comments section.
- (b) <u>Unable (U/2 Level)</u>. Performance is unsafe or lacks sufficient knowledge, skill, or ability. Deviations greatly exceed CTS, significantly disrupting performance. Corrections significantly lag deviations or aggravate the deviation.
- (c) $\underline{\text{Fair (F/3 Level)}}$. Performance is safe, but with limited proficiency. Deviations exceed CTS, detracting from performance. Corrections noticeably lag deviations, and may not be appropriate.
- (d) $\underline{\text{Good }(\text{G}/\text{4 Level})}$. Characteristic performance is within CTS. Deviations outside CTS are allowed, provided they are brief, minor, and do not affect safety of flight. Corrections must be appropriate and timely.
- (e) Excellent (E/5 Level). Greatly surpasses CTS. Performance is correct, efficient, and skillful. Deviations are very minor. Corrections, if required, are initiated by the IUT and are appropriate, smooth, and rapid.

CNATRAINST 1542.91H 8 SEP 09

(3) NATOPS Maneuver Grading. During the NATOPS phase of training, grading will be IAW NATOPS standards. This applies to the following syllabus training events:

C2001-C2003 C4001-C4004 C4101-C4102 C4290

Judge the IUT's proficiency only against the item's CTS and/or NATOPS grading criteria. The grading scale will be as per the NATOPS as listed below:

5 = Not applicable to NATOPS Block Training

4 = Q

3 = CQ

2 = UQ

1 = Demonstrate

c. Progression Rule. Performance must meet MIF by EOB. IUT shall maintain or exceed MIF performance from one block, stage, or media to the next. In all cases of overall unsatisfactory performance on an EOB flight or check ride, IUT training shall be suspended pending action by the TRAWING FIVE HITU officer in charge (OIC). The OIC shall direct an appropriate course of action, and upon satisfactory completion of such action, shall release the IUT for further training. Refer to CNATRAINST 3710.13F for additional information.

d. Maneuver Requirements. For each block:

- (1) <u>Mandatory Items</u>. Items with a number and a plus (+) are mandatory, and the IUT must meet the required proficiency by EOB. When a maneuver is performed multiple times in a block of training, the last grade assigned for the maneuver will determine if the IUT meets EOB MIF.
- (2) Optional Items. Items with a number, but without a plus (+), are optional. However, if flown, the IUT must meet the required proficiency by EOB.
- e. <u>Incomplete Events</u>. In general, SIs should consider an event complete if able to accomplish the requirements in paragraph (1) below. This is particularly true when weather precludes accomplishing certain maneuver items, but the SI is

able to emphasize training on other maneuver items. Subsequent events in the block, when available, can reverse this emphasis, hence achieving overall training balance. If an IUT has ample opportunity to learn a task and subsequently flies a short event, do not incomplete the event solely to provide unwarranted extra training.

(1) Assessment. Assess the event complete if:

- (a) Seventy-five percent of the event's ${\rm H/X}$ was used for training, and
- (b) Sufficient events remain in the block to redress the imbalance, and
- (c) Individual maneuvers can still be accomplished within the block.
 - (d) Otherwise, assess the event incomplete.
- (2) $\underline{\text{Completion Events}}$. An event may both complete a previous event and count as an advancing X.
- (3) <u>Simulator Event Completion</u>. Assess a simulator event complete if the IUT has received a full training period.

f. Policies for Evaluation Flights and Ground Evaluations

- (1) Check Rides (SXX90). Check rides amount to single event training blocks. Therefore, all rules regarding progressing out of a block apply, except as noted below:
- (a) Should fly a representative cross section of optional maneuvers.
- (b) Up to two optional maneuvers may be graded F/3 where G/4 is required without requiring an overall unsatisfactory.
- (c) The entire event should be devoted to assessing the IUT's ability and readiness to progress to the next stage of training. All maneuvers indicated with a plus (+) are check ride critical and must be accomplished to MIF.

- (d) The IUT should be able to demonstrate required levels of proficiency without instructor assistance. However, instruction is allowed on check rides and IUTs may reattempt maneuvers at the SI's discretion.
- (2) <u>Incomplete Check Ride</u>. The check ride shall be incomplete when:
 - (a) Any critical (+) item was not flown, or
- (b) The SI was unable to sample sufficient examples of a given maneuver to assess the IUT's overall performance.

NOTE: The subsequent flight need only include maneuvers required to complete the check ride.

- (c) <u>Exceptions</u>. The check ride is complete and the overall grade is unsatisfactory if:
 - 1. Any critical item is below MIF, or
- $\underline{2}$. More than two noncritical items were graded F/3 where G/4 is required, or
 - 3. Any maneuver is U/2.

5. Special Instructions and Restrictions

a. Flight Hour/Event Requirements and Restrictions

- (1) <u>Programmed Hours and Events</u>. Syllabus-programmed flight hours are listed on pages x-xii. Event lengths, SXX86, 87, 88, and 89 events will cause variation. Accomplish all syllabus events.
- (2) Minimum Night Hours. 5.0 hours by G1101. This includes all night hours flown in the Basic HITU and IP course as well as on the C4601 IP flight.
- (3) Maximum Daily IUT Activities (Aircraft, Simulator, or Academic). IUTs shall not exceed three graded activities during one duty day (no more than two flight or simulator events per day). An exception is made for IUTs completing cross-country navigation flights. For airways and day/night navigation events, IUTs may complete three graded activities and

not exceed 6.5 flight hours. These events may be completed in a round-robin cross-country event that originates and terminates after three legs at the same field.

- (4) Minimum IUT Turn-Times. There is no minimum IUT turn time between events. This is to ensure maximum flexibility for scheduling IUTs. However, the SI shall ensure that sufficient time is allocated towards effectively debriefing all maneuvers completed on the event as necessary prior to initiating the next event.
- (5) <u>Crew Day</u>. The period from the beginning of the IUT's first event or official duty of the day until the completion of the last event of the day, including associated debrief and paperwork. Crew day shall not exceed 12 hours. Maximum IUT crew day for cross-country flights is 12 hours provided total flight time for SIs does not exceed 8 hours and IUT flight time does not exceed 6.5 hours.
- (6) $\underline{\text{Crew Rest}}$. The period from the end of one crew day until the start of the next shall be no less than 12 hours for IUTs. After six consecutive scheduled days, IUTs shall receive one day off.
- (7) <u>Pre-Maneuver Requirements</u>. The IUT shall not perform a maneuver for the first time until the SI discusses, briefs, or demonstrates the maneuver, unless previous training adequately fulfills this requirement.
- (8) $\underline{\text{IUT Flights}}$. All IUT flights will be conducted in accordance with the applicable FTI, TH-57 NATOPS, and RWOP. No deviations from standard maneuvers are authorized except in cases of emergency.
- (a) Completion of C4290 meets the NATOPS qualification requirements for the TH-57 aircraft.
- (b) Completion of I4490 meets the OPNAVINST 3710.7U Instrument Rating requirements.
- b. <u>Aircraft/Simulator Interchangeability</u>. Simulator events may be substituted in the aircraft when the simulator is unavailable for extended periods of time.

- c. <u>Simulated Boost Off Approaches</u>. Simulated boost off approaches terminating in a sliding landing shall be made to a designated paved surface.
- d. <u>COMM/NAV Checklist</u>. The COMM/NAV checklist shall be completed on all events flown in the TH-57C. This requirement may be waived at the discretion of the SI if the IUT has demonstrated thorough proficiency to the SI previously in stage or during an out-and-in/cross-county profile.
- e. <u>Cold Starts</u>. At least four cold starts (two Bs and two Cs) are required prior to completion of the HITU.

BLANK PAGE

Chapter II

Ground Training

NOTE: Block numbering of Ground Training events matches the student syllabus except where noted.

Blo	ock	Ме	dia	Title	Events	Hrs	Category
G	01	_	dn/ sue	Indoctrination	2	1.5	ASI
1.	Event	S					
	G010	1	Sqdn	Check-In		1.0	
	G010	2	Issue	Materials Issue		0.5	
2.	Sylla	bus	Notes.	Complete G0101 bef	Fore G0102	•	
3	Discu	100	Ttoms	None			

CNATRAINST 1542.91H CH-1 8 APR 11

Block	Media	Title	Events	Hrs	Category
G02	Lecture/ Pool	Helicopter Aircrew Breathing Device	1	4.0	ASI
1 Eve	nts				

1. <u>Events</u>

G0201 Lecture/ Helicopter Aircrew 4.0
Pool Breathing Device Training

- a. G0201 completed as applicable per directive (OPNAVINST 3710.7U).
 - b. G0201 can be completed prior to starting IUT syllabus.
- 3. Discuss Items. None.

CNATRAINST 1542.91H 8 SEP 09

Bl	.ock	Media	Title	Events	Hrs	Category
G	303	MIL	Safety	1	1.0	ASI
1.	<u>Even</u>	ts_				
	G030	1 MIL	Aviation Safety		1.0	
2.	Syll	abus Note.	Complete G0102 prio	r to G030	1.	
3.	Disc	uss Items.	None.			

CNATRAINST 1542.91H 8 SEP 09

Bl	ock N	Media	Title	Events	Hrs	Category
С		I/MIL/ Test	Systems 'B'	8	9.5	SYS
1.	Events					
	C0101	CAI	Power Plant		0.5	
	C0102	CAI	Fuel Supply System		0.5	
	C0103	CAI	Transmission and Drive	e Train	0.5	
	C0104	CAI	Rotor and Flight Contr Systems	col	0.5	
	C0105	MIL	Allison 250 Turboshaft Fuel Supply System Power Train System	Engine	3.0	
	C0106	CAI	Hydraulic System		0.5	
	C0107	MIL	Rotor System Hydraulic System 'B' Electrical System		3.0	
	C0190	CAI Test	Systems Exam		1.0	

- a. Complete G0102 prior to block.
- b. Complete C0101-C0104 in any order prior to C0105.
- c. Complete C0106 prior to C0107.
- d. Complete C0105 and C0107 prior to C0190.

3. <u>Discuss Items</u>. None.

CNATRAINST 1542.91H 8 SEP 09

Bl	ock	Media	a Title	E	Events	Hrs	Category
С	02	CAI/MI Test	-		20	25.0	AERO
1.	Ever	nts					
	C020)1 CAI	The Atmosphere			1.0	
	C020)2 CAI	I Rotor Blade Aei	rodynamics		1.0	
	C020)3 CAI	I Powered Flight	Analysis		1.0	
	C020	04 CAI	I Autorotation			1.0	
	C020)5 CAI	I Flight Phenomer	na		1.0	
	C020)6 MII	L Atmospherics/Ov	verview		1.5	
	C020)7 MII	L Aerodynamic The	eories		1.0	
	C020	08 MII	L Rotor System Dy	ynamics		1.0	
	C020)9 MII	L Rotor System De	esign		0.5	
	C021	LO MII	Tail Rotor Des: Performance	ign and		1.0	
	C021	L1 MII	Stability and (Control		1.5	
	C021	L2 MII	L Power and Perfo	ormance		1.5	
	C021	L3 MII	L Hovering Flight	5		1.0	
	C021	L4 MII	Forward and Cl	imbing Fli	ght	1.5	
	C021	L5 MII	Descending Flig Autorotations	ght and		1.5	
	C021	L6 MII	Hazards			2.0	
	C021	L7 MII	L Aerodynamics Re	eview		2.0	
	C029	00 CAI Tes	-	kam		1.0	
	C021	L8 MII	C Special Mission Considerations			2.0	
	C021	L9 MII	L Special Mission Considerations			1.0	

- a. Complete G0102 prior to block.
- b. Complete C0201-05 and C0217 in any order prior to C0290.
- c. Complete C0206-16 in any order prior to C0217.
- d. Complete C0290 prior to C0218-19.
- e. C0218-19 can be done in any order prior to G1001.
- f. Complete the Aerodynamics block in accordance with the current syllabus. This includes readings and homework from the Aero textbook.
- 3. Discuss Items. None.

Bl	ock	Medi	.a	Title		Events	Hrs	Category
С	03	MIL	Pre	eflight Procedures	' B '	1	2.0	DCONFP
1.	Eve	nts						
	C03	801	MIL	Preflight and Coo Procedures 'B'	ckpit		2.0	

- a. Complete G0102 prior to C0301.
- b. The brief should include a visit to preflight planning, Aircraft Issue, squadron briefing spaces, and maintenance hangars.

3. Discuss Items

C0301

Weight and balance computation, aircraft issue operations (to include discrepancy reporting), aircraft interior/exterior inspection, emergency egress procedures, FTI/NATOPS manual use (verify changes posted), local operations, flight schedule, safety/standardization programs, weight and balance, fuel requirements, performance charts, go/no-go criteria, training time out policy, personal and emergency equipment, egress procedures, carbon lock/frozen turbine, NOTAMs, and weather briefing.

Block	Media	Title	Events	Hrs	Category
C05	MIL/ Exam	Course Rules Flight Procedures	2	3.0	CR
1. Even	ts				
C0501	1 MIL	Course Rules Flight Procedures		2.0	
C0590	P/P Exam	Course Rules Exam		1.0	

- a. Complete G0102 prior to C0501.
- b. Complete T0101-04 prior to C0501; complete C0501 prior to C0590.
- c. The IUT version of the ${\rm C0590}$ differs from the SNA version. It is an open-book exam administered by the HITU NATOPS Officer or designated representative.
- 3. Discuss Items. None.

Blo	ck	Media	Title	Events	Hrs	Category
C0	9	Sqdn	Contact 'B' Flight Preparation Brief	1	3.0	DCONFP
1. <u>H</u>	Events					
C	0901	Sqdn	Contact 'B' Flight Preparation Brief		3.0	

- a. Complete G0201, G0301, C0190, C0290, C0301, C0501, and C2003 prior to C0901.
- b. IUT shall complete a weight and balance form during the event and perform a full preflight.

3. Discuss Items

C0901

ORM Checklist, NATOPS brief, weight and balance computation, preflight procedures, emergency egress procedures, helicopter hover height trainer, local training area, flight line operations, hot refueling and maintenance troubleshooting, entering and exiting the rotor arc, VFR integrated scan, trim techniques, height-velocity diagram, CNATRAINST 3710.13F (FIST), TRAWINGFIVEINST 3740.5M (TW-5 FIST), OPNAVINST 3710.7U, NATOPS, TW-5 SOP (RWOP), TW-5 Flight Instructor Guide (FIG), squadron SOP, HITU SOP, aircraft discrepancy book, and IUT briefing preparation and standards

CNATRAINST 1542.91H 8 SEP 09

Bl	ock	Media	Title	Events	Hrs	Category
С	06	Exam	NATOPS Examinations	2	6.0	NATOPS
1.	Event	<u>cs</u>				
	C0601	P/P Exam	NATOPS Open-Book Ex	am	3.0	
	C0690	P/P Exam	NATOPS Closed-Book	Exam	3.0	

- a. Complete G0102 prior to C0601.
- b. Complete C0601 within five working days prior to C0690.
- c. Complete C0601 prior to C0690.
- 3. Discuss Items. None.

Block	Media	Title	Events	Hrs	Category
C10	Exam	Contact Stage Exam	1	1.5	DCONFP
1. Even	ts_				
C1090	P/P Exam	Contact Stage Exam		1.5	

- a. Complete G0102 prior to C1090.
- b. Complete C1090 prior to C4390 in the Basic HITU and IP course, and C4990 in the upgrade course.
- 3. Discuss Items. None.

Block	Media	Title	Events	Hrs	Category
G04	CAI	Global Positioning System	1	1.0	GPSFP

1. Events

G0401 CAI Global Positioning System 1.0

- 2. Syllabus Note. Complete G0102 prior to G0401.
- 3. <u>Discuss Items</u>. None.

Block	Media	Title	Events	Hrs	Category
C07	MIL	Systems 'C'	1	2.0	SYS

1. $\underline{\text{Events}}$. C0701 and C0702 are student syllabus events (not required for IUTs).

C0703 MIL TH-57C Helicopter Systems 2.0
TH-57C Electrical System
TH-57C Ministab System
TH-57C Avionics

- 2. Syllabus Note. Complete G0102 prior to C0703.
- 3. Discuss Items. None.

Block	Media	Title	Events	Hrs	Category
N01	Lect	Mission	1	2.0	VNAVFP
		Planning System			
1. Ever	nts				

N0101 Lect MPS Overview/Lab 2.0

- a. Complete G0102 prior to N0101.
- b. Portable Flight Planning Software (PFPS) or Joint Mission Planning System (JMPS) meets the requirement for this lecture.
- 3. Discuss Items. None.

CNATRAINST 1542.91H 8 SEP 09

Bl	ock	Media	Title	Events	Hrs	Category
Т	01	CAI	Tactics Flight Procedures	6	1.50	See Below
1.	Event	ts				
	T0101	l CAI	Site 8 Course Rules		0.25	CR
	T0102	2 CAI	Santa Rosa Course Rule	es	0.25	CR
	T0103	3 CAI	Harold Course Rules		0.25	CR
	T0104	4 CAI	Duke Night Course Rule	es	0.25	CR
	T0105	5 CAI	Confined Area Landing and External Load Ope:		0.25	TFP
	T0106	6 CAI	Tactical Maneuvers		0.25	TFP

- a. Complete G0102 prior to T0101-4.
- b. Complete T0101-4 in any order prior to C0501.
- c. Complete Basic HITU and IP course prior to T0105-6.
- d. Complete T0105-6 in any order.
- 3. Discuss Items. None.

В1	.ock	Media	Title	Events	Hrs	Category
C	08	CAI	Emergency Procedures	2	1.5	EMFP
1.	Event	ts_				
	C0801	L CAI	In-Flight Emergencie	es	0.75	
	C0802	2 CAI	Tail Rotor Emergenci	.es	0.75	

- a. Complete G0102 prior to block.
- b. Complete C0801 and C0802 in any order.
- 3. <u>Discuss Items</u>. None.

CNATRAINST 1542.91H 8 SEP 09

Bl	ock	Media	Title	Events	Hrs	Category
I	01	CAI	Basic Instrument Flight Procedures	3	1.5	BIFP
1.	Event	<u>s</u>				
	I0101	CAI	Departure and Arrival Procedures		0.5	
	I0102	CAI	Basic Instrument Fligh Maneuvers	nt	0.5	
	I0103	CAI	Advanced Instrument Fl Maneuvers	ight	0.5	

- a. Complete G0102 prior to block.
- b. Complete the events in any order.
- 3. <u>Discuss Items</u>. None.

Block	Media	Title	Events	Hrs	Category
103	MIL/CAI Test	Instrument Navigation	2	9.0	INAV
1. <u>Eve</u>	<u>nts</u>				
103	01 MIL	Instrument Flight Ru	les	6.0	
103	90 CAI Test	Instrument Navigatio	n Exam	3.0	

- a. Complete G0102 prior to I0301.
- b. Complete I0301 prior to I0390.
- c. I0302 (Instrument Navigation Self-Study) and I0303 (HELO MET Review) are student syllabus events. These are not required for IUTs.
- 3. Discuss Items. None.

CNATRAINST 1542.91H CH-1 8 APR 11

Block	Media	Title	Events	Hrs	Category
I04	CAI/MI	Radio Instruments	9	6.0	RIFP
1. Ever	nts				
IO4	401 CA	Introduction to NAVA		0.4	
I04	402 CA	Fundamentals of RI I Procedures	Flight	0.5	
IO4	403 CA	TACAN and VOR Approa	aches	0.4	
IO4	404 CA	ADF Approaches		0.4	
IO4	405 CA	VOR/TACAN with Faile Directional Gyro	ed	0.4	
104	406 CA	ADF Procedures with Directional Gyro	a Failed	0.4	
IO4	407 CA	Radar and ILS Approa	aches	0.5	
104	408 MI	Radio Instrument Fla Procedures	ight	2.0	
I04	409 CA	Helicopter Radio Ins Review (HRIR)	strument	1.0	

- a. Complete G0102 prior to I0401-7 and I0409.
- b. Complete I0401-I0407 in any order prior to I0408.
- 3. <u>Discuss Items</u>. None.

Block	Media	Title	Events	Hrs	Category
I05	Lect/ Exam	Instrument Ground School	2	7.0	IFR
1. Even	ts_				
I0501	L Lect	Instrument Ground So Lecture	chool	5.0	
I0590) P/P Exam	Instrument Ground So Exam	chool	2.0	

- a. Complete G0102 prior to I0501.
- b. Complete I0501 prior to I0590 AND within 60 days of I4490.
 - c. Complete I0590 prior to AND within 60 days of I4490.
- 3. Discuss Items. None.

Block	Media	Title	Events	Hrs	Category
106	Exam	Instrument Stage Exam	1	1.5	IFR
1. Even	nts				
I069	00 P/P Exam	Instrument Stage Exam		1.5	

- a. Complete G0102 prior to I0690.
- b. This is an open-book exam administered by the ${\tt HITU}$ Standardization Officer or designated representative.
- 3. <u>Discuss Items</u>. None.

CNATRAINST 1542.91H 8 SEP 09

Bl	ock	Med	lia	Title		Events	Hrs	Category
N	02	CAI/	MIL	Visual Flight Navigation		3	2.5	VNAVFP
1.	Ever	nts						
	N020	1	CAI	Day Navigation Deprocedures	Flight		1.0	
	N020)2	CAI	Night Navigation Procedures	n Fligh	t	0.5	
	N020	13	MIL	VFR Navigation I	Review		1.0	

- a. Complete G0102 prior to block.
- b. Complete N0201 and N0202 in any order prior to N0203.
- 3. Discuss Items. None.

CNATRAINST 1542.91H 8 SEP 09

Bl	ock	Media	Title	Events	Hrs	Category
N	N03 MIL		Low-Level Navigation	1	2.5	LLNAV
1.	Event	CS_				
	N0301	MIL	Map Interpretation		2.5	
2.	Sylla	abus Note	. Complete G0102 prio:	r to N030	1.	
3.	Disc	ıss Items	. None.			

Block	Media	Title	Events	Hrs	Category
NO4	Exam	Visual Flight Rules Navigation Stage Exam	1	1.5	VNAVFP

1. Events

N0490 P/P VFR Navigation Stage Exam 1.5 Exam

- a. Complete G0102 prior to N0490.
- b. This is an open-book exam administered by the HITU Standardization Officer or designated representative.
- 3. Discuss Items. None.

CNATRAINST 1542.91H 8 SEP 09

Bl	ock	Media	Title	Events	Hrs	Category			
G	05	Lect	Flight Instructor Training Course	1	26.0	ASI			
1.	1. <u>Events</u>								
	G050	1 Lect	Flight Instructor Tr Course	raining	26.0				
2.	Syllabus Note.		Complete G0102 prior to G0501.						
3.	Disc	uss Items.	None.						

CNATRAINST 1542.91H 8 SEP 09

Bl	.ock	Media	Title	Events	Hrs	Category	
G	606	Lect	Commodore In-Brief	1	0.5	ASI	
1.	<u>Events</u>						
	G0601	Lect	Commodore In-Brief		0.5		
2.	Sylla	abus Note.	Complete G0102 prior to G0601.				
3.	Discu	ıss Items.	None.				

Block	Media	Title	Events	Hrs	Category
G07	Lect	Cross-Country	1	0.5	ASI
		Procedures			

1. Events

G0701 Lect Cross-Country Procedures 0.5

- 2. Syllabus Note. Complete G0102 prior to G0701.
- 3. <u>Discuss Items</u>. None.

CNATRAINST 1542.91H CH-1 8 APR 11

Ε	Block	Media	Title	Events	Hrs	Category
	G08	MIL	Instructor CRM	2	1.5	CRM
1.	. <u>Even</u>	ts				
	G080	1 MIL	Instructor CRM		0.75	
	G080	2 MIL	CRM Facilitator		0.75	
2.	. Syll	abus Note	e. Complete G0102 pri	ior to G080	1.	
3.	. Disc	uss Items	s. None.			

CNATRAINST 1542.91H 8 SEP 09

Block	Media	Title	Events	Hrs	Category
G09	MIL	MPTS/TIMS Training	1	2.5	ASI

1. Events

G0901 MIL MPTS/TIMS Training 2.5

- 2. Syllabus Note. Complete G0102 prior to G0901.
- 3. <u>Discuss Items</u>. None.

CNATRAINST 1542.91H CH-1 8 APR 11

Bloc	k Me	edia	Title	Events	Hrs	Category		
G10	S	qdn	Checkout HITU/	1	2.0	ASI		
			Check-In Squadron					
1. <u>E</u>	1. <u>Events</u>							
G1	1001	Sqdn	Checkout HITU/Check-In Squadron		2.0			

- 2. Syllabus Note. Complete G0501, G0601, G0701, G0901, I3101, I4490, N4001, N4290, C4402, and C0218-19 prior to G1001.
- 3. <u>Discuss Items</u>. None.

Blo	ock	Media	Title	Events	Hrs	Category	
G.	11	Sqdn	Standardization Officer Debrief	1	2.0	ASI	
1.	1. <u>Events</u>						
	G1101	Sqdn	Standardization Office Debrief	cer	2.0		

- 2. Syllabus Note. Complete IP flights (C4501, C4601, I4501, I4601, I4701, I4801, and N4301) prior to G1101.
- 3. Discuss Items. None.

CNATRAINST 1542.91H 8 SEP 09

В	lock	Media	Title	Events	Hrs	Category
:	S01	CAI	Shipboard Operations/ Search and Rescue	4	1.0	SFP
1.	Events	3				
	S0101	CAI	General Shipboard Operation	ions	0.25	
	S0102	CAI	Shipboard Qualification Procedures		0.25	
	S0103	CAI	SAR Organization and Plan	nning	0.25	
	S0104	CAI	SAR Flight Procedures		0.25	

- a. Complete the Basic HITU and IP course prior to block.
- b. Complete S0101-4 in any order.
- 3. <u>Discuss Items</u>. None.

CNATRAINST 1542.91H 8 SEP 09

Block	Media	Title	Events	Hrs	Category		
S02	Exam	Tactics 'C' Stage Exam	1	1.5	SFP		
1. Events							

S0290 P/P Tactics 'C' Stage Exam 1.5 Exam

- 2. Syllabus Note. Complete S0101-4 prior to S0290.
- 3. <u>Discuss Items</u>. None.

CNATRAINST 1542.91H 8 SEP 09

Bl	Block Med		edia	Title	Events	Hrs	Category
F	01	CAI	/MIL	Formation	3	3.5	FORMFP
1.	Ever	nts_					
	F010	1	CAI	Formation Flying		0.5	
	F010	2	CAI	NATOPS and Mission Brie	ef	0.5	
	F010	3	MIL	Formation Lecture		2.5	

- a. Complete the Basic HITU and IP course prior to block.
- b. Complete F0101 and F0102 in any order prior to F0103.
- 3. Discuss Items. None.

CNATRAINST 1542.91H 8 SEP 09

Bl	Block Media		Title	Events	Hrs	Category
F	02	Exam	Formation Stage Exam	1	1.5	LLNAV
1.	Even	ts_				
	F0290	P/P Exam	Formation Stage Exam	ı	1.5	
2.	Sylla	abus Note	. Complete F0103 prior	r to F029	0.	
3.	Disc	uss Items	. None.			

В1	Block Medi		dia	Title	Events	Hrs	Category	
V	V01		/Lab	Night Vision Device Training	2	8.5	NVD	
1.	1. <u>Events</u>							
	V0101		CAI	NVD Training		0.5		
	V010)2	Lab	NVD Lab		8.0		

- a. Complete the Basic HITU and IP course prior to this block.
 - b. Complete V0101 prior to V0102.
- 3. <u>Discuss Items</u>. None.

CNATRAINST 1542.91H 8 SEP 09

Bloc	k Med	dia	Title	Events	Hrs	Category	
V02	Ex	am	Night Vision Device Stage Exam	1	1.5	NVD	
1. <u>E</u>	. <u>Events</u>						
V	0290	P/P	NVD Stage Exam		1.5		

- 2. Syllabus Note. Complete V0102 prior to V0290.
- 3. <u>Discuss Items</u>. None.

Exam

BLANK PAGE

Chapter III

NATOPS Training

1. <u>Matrices</u>. The following matrix is an overview of the entire NATOPS stage. The purpose of this matrix is to provide the IUT and SI the easiest way to track progress, regression, and overall status in relation to the MIF. In addition, there is a single matrix following each block description throughout this chapter.

2. Stage MIF

Simulator Event Check Ride Event

	NATOPS STAGE MANEUVER ITEM FILE				
CTS REF	MANEUVER	C2003	C4004	C4102	C4290
1	General Knowledge/Procedures	3+	4+	4+	4+
2	Emergency Procedures/System Failures	3+	3+	4+	4+
3	Headwork/Situational Awareness	3+	4+	4+	4+
4	Basic Air Work		4+	4+	4+
5	Flight Planning		4+	4+	4+
7	Ground Operations	3	4+	4+	4+
8	CRM	3+	4+	4+	4+
9	Cockpit Management	3+	4+	4+	4+
10	Blindfold Cockpit Check	3+			
11	Radio Procedures	3+	4+	4+	4+
13	Vertical Takeoff		4+		
14	Simulated Engine Failure on Takeoff			3+	3+
16	No-Hover Takeoff		3+	4	4
18	Transition to Forward Flight		4+	4+	4+
20	Course Rules		4+	4+	4+
22	Hover		4+		

	NATOPS STAGE MANEUVER ITEM FILE					
CTS REF	MANEUVER	C2003	C4004	C4102	C4290	
23	Simulated Loss of Tail Rotor Thrust in a Hover			3+	3+	
24	Simulated Fixed Pitch Tail Rotor Malfunction in a Hover			3+	3+	
25	Simulated Fixed Pitch Tail Rotor Malfunction in Flight			3+	3+	
26	Turn on the Spot/Clearing Turn		4+			
27	Low Work			4+	4+	
29	Hover Taxi		4+			
30	Max Load Takeoff		3+	4	4	
33	Normal Approach		4+	4+	4+	
34	Steep Approach		4+	4+	4	
35	Hydraulic Boost Off Approach		3+	4+	4+	
40	Sliding Landing		4+	4+	4+	
41	No-Hover Landing		4+	4	4	
43	Waveoff (Power On)		4	4+	4+	
44	Waveoff (Power Off)		4	4+	4+	
45	Power Recovery Autorotations		3+	4+	4+	
46	Full Autorotation		3+	3+	4+	
47	Maximum Glide Autorotation			3+	3	
49	Low RPM Recovery		3	3+	3+	
51	Square Patterns		4+			
52	Simulated Engine Failure at Altitude		3+	4+	4+	
53	Simulated Engine Failure in a Hover		4+	4+	4+	
54	Simulated Engine Failure in a Hover Taxi		4+	4+	4+	
55	Quick Stop From a Hover		3+	4	4	
101	Vertical Landing		4+			
	Special Syllabus Requirement	1	1			

Block	Media	Title	Events	Hrs	H/X
C20	2C67	Cockpit Procedures Trainer	3	3.9	1.3

- 1. Prerequisite. G0102 (Materials Issue).
- 2. <u>Syllabus Notes</u>. The IUT shall perform the following procedures on the indicated event.

C2001

Blindfold cockpit check, cockpit management, radio procedures, ground operations, emergency procedures, Contact stage checklists and voice reports, RPM beep control, normal start/shutdown procedures, abnormal starts (including engine fire on start), anti-ice operation, postshutdown fire (internal), and emergency engine shutdown.

C2002

Cockpit management, radio procedures, ground operations, emergency procedures, Contact stage checklists and voice reports, normal start procedures, abnormal starts, emergency engine shutdown, engine oil system malfunctions, transmission oil system malfunctions, tach/gen malfunctions, TOT malfunctions, overtorque/overtemp/overspeed, torque malfunctions, generator failure/electrical malfunctions, hydraulic system malfunctions, chip lights, fuel system malfunctions, and postshutdown fire (internal).

C2003

Cockpit management, radio procedures, ground operations, emergency procedures, Contact stage checklists and voice reports, normal start procedures, abnormal starts, overspeed/high $N_{\rm r}$, underspeed/low $N_{\rm r}$, compressor stall, engine failure, electrical fire, smoke and fume elimination, suspected fuel leakage, main drive shaft failure, engine restart in flight, and normal shutdown procedures.

3. Special Syllabus Requirement

C2001

Demonstrate CPT console operation.

4. Discuss Items

C2001

IUT responsibilities for block C20; curriculum introduction and general information; cockpit management; radio procedures; use of checklists/voice reports; limitations; cold weather limitations; APU start; location, function, power source, and operation of cockpit gauges, radios, switches, and engine/rotor controls; RPM beep control; use of lights; abnormal starts; postshutdown fire (internal); and CRM (aircraft start and shutdown, flight control check/dual concurrence, and ground emergencies).

C2002

In-flight malfunctions, single instrument indications, caution system, PAN/MAYDAY reports, hydraulic system, sprag clutch malfunctions, main drive shaft failure, autorotation into the trees, and CRM (in-flight emergencies).

C2003

Ditching, engine restart in flight, mast bumping, dynamic rollover, vibration identification, rotor blade stall, vortex ring state, and power required exceeds power available.

CTS REF	MANEUVER	C2003
1	General Knowledge/Procedures	3+
2	Emergency Procedures/System Failures	3+
3	Headwork/Situational Awareness	3+
7	Ground Operations	3
8	CRM	3+
9	Cockpit Management	3+
10	Blindfold Cockpit Check	3+
11	Radio Procedures	3+
	Special Syllabus Requirement	1

Block	Media	Title	Events	Hrs	H/X
C40	TH-57B	Contact 'B'	4	8.0	2.0

1. Prerequisites.

- a. C0901 (Contact 'B' Flight Preparation Brief).
- b. G0802 (CRM Facilitator).

2. Syllabus Notes

- a. C4001 and C4002 should use Site 8 OLF.
- b. C4003 and C4004 should use Spencer OLF or Santa Rosa OLF.
 - c. Emphasize 90/180-degree autorotations.

3. Special Syllabus Requirements

C4001

Conduct emergency egress drill. Utilize helicopter hover height trainer.

4. Discuss Items

C4001

Flight control system, phase lag, jammed flight controls, abort start, abnormal starts (hot start, hung start, engine fire on start), emergency shutdown, postshutdown fire (internal), dynamic rollover, blowback/pendulum effect, CRM (in-flight emergencies, simulated emergencies, practice autorotations), contact maneuvers, course rules (NDZ and Site 8), and high wind operations.

C4002

Electrical system, generator failure, DC loadmeter and voltmeter, battery TEMP/HOT caution lights, electrical fire, smoke and fume elimination, fuselage fire, on-scene commander's checklist, aircraft limitations, caution system and associated responses, single instrument indications, landing criteria for emergencies/definitions, and CRM (waveoff, mission analysis, and decision making).

C4003

Engine system, engine failures (NATOPS, FTI), engine restart in flight, engine and transmission chip clearing procedures, autorotation into the trees, compressor stall, vortex ring state, power required exceeds power available, blade element diagram, autorotative aerodynamics, and CRM (assertiveness and communications).

C4004

Transmission system, sprag clutch slippage, sprag clutch seizure, main drive shaft failure, overtorque, icing, ground vortex, hydraulic system, hydraulic system failure, hydraulic power cylinder malfunction, mast bumping, special VFR course rules, and CRM (leadership and adaptability/flexibility).

5. Block MIF

CTS REF	MANEUVER	C4004
1	General Knowledge/Procedures	4+
2	Emergency Procedures/System Failures	3+
3	Headwork/Situational Awareness	4+
4	Basic Air Work	4+
5	Flight Planning	4+
7	Ground Operations	4+
8	CRM	4+
9	Cockpit Management	4+
11	Radio Procedures	4+
13	Vertical Takeoff	4+
16	No-Hover Takeoff	3+
18	Transition to Forward Flight	4+
20	Course Rules	4+
22	Hover	4+
26	Turn on the Spot/Clearing Turn	4+
29	Hover Taxi	4+
30	Max Load Takeoff	3+

CNATRAINST 1542.91H 8 SEP 09

CTS REF	MANEUVER	C4004
33	Normal Approach	4+
34	Steep Approach	4+
35	Hydraulic Boost Off Approach	3+
40	Sliding Landing	4+
41	No-Hover Landing	4+
43	Waveoff (Power On)	4
4 4	Waveoff (Power Off)	4
45	Power Recovery Autorotations	3+
46	Full Autorotation	3+
49	Low RPM Recovery	3
51	Square Patterns	4+
52	Simulated Engine Failure at Altitude	3+
53	Simulated Engine Failure in a Hover	4+
54	Simulated Engine Failure in a Hover Taxi	4+
55	Quick Stop From a Hover	3+
101	Vertical Landing	4+
	Special Syllabus Requirement	1

Block	Media	Title	Events	Hrs	H/X
C41	TH-57B	Contact 'B'	2	4.6	2.3

1. Prerequisite. C4004.

2. Syllabus Notes

- a. C41 should use Spencer OLF or Santa Rosa OLF.
- b. Emphasize 90/180-degree autorotations.
- 3. <u>Special Syllabus Requirements</u>. None.

4. Discuss Items

C4101

Control feedback, vibrations, simulated loss of tail rotor thrust in a hover, simulated fixed pitch tail rotor malfunctions in a hover and in flight, rotor RPM droop, mechanical versus virtual axis, dissymmetry of lift, geometric imbalance, retreating blade stall, uncommanded right roll during flight below 1 G, and CRM (situational awareness).

C4102

Fuel system, fuel boost pump failure, airframe fuel filter, fuel contamination, fuel control failure, suspected fuel leakage, engine fire in flight, engine overspeed (N_f) rotor RPM (N_r), underspeeding N_f/N_r, and procedure versus pilot technique.

5. Block MIF

CTS REF	MANEUVER	C4102
1	General Knowledge/Procedures	4+
2	Emergency Procedures/System Failures	4+
3	Headwork/Situational Awareness	4+
4	Basic Air Work	4+
5	Flight Planning	4+

CTS REF	MANEUVER	C4102
7	Ground Operations	4+
8	CRM	4+
9	Cockpit Management	4+
11	Radio Procedures	4+
14	Simulated Engine Failure on Takeoff	3+
16	No-Hover Takeoff	4
18	Transition to Forward Flight	4+
20	Course Rules	4+
23	Simulated Loss of Tail Rotor Thrust in a Hover	3+
24	Simulated Fixed Pitch Tail Rotor Malfunction in a Hover	3+
25	Simulated Fixed Pitch Tail Rotor Malfunction in Flight	3+
27	Low Work	4+
30	Max Load Takeoff	4
33	Normal Approach	4+
34	Steep Approach	4+
35	Hydraulic Boost Off Approach	4+
40	Sliding Landing	4+
41	No-Hover Landing	4
43	Waveoff (Power On)	4+
44	Waveoff (Power Off)	4+
45	Power Recovery Autorotations	4+
46	Full Autorotation	3+
47	Maximum Glide Autorotation	3+
49	Low RPM Recovery	3+
52	Simulated Engine Failure at Altitude	4+
53	Simulated Engine Failure in a Hover	4+
54	Simulated Engine Failure in a Hover Taxi	4+
55	Quick Stop From a Hover	4

Block	Media	Title	Events	Hrs	H/X
C42	TH-57B	NATOPS Check Ride	1	2.0	2.0

1. Prerequisites

- a. C0590 (Course Rules Exam).
- b. C0690 (NATOPS Closed Book Exam).
- c. C4102.

- a. C4290 should use Spencer OLF or Santa Rosa OLF.
- b. Fly C4290 with a qualified NATOPS instructor (ANI or NI).
 - c. Emphasize 90/180-degree autorotations.
- d. The NATOPS oral examination is also part of the ground evaluation, but may be conducted as part of the flight evaluation. Complete the NATOPS evaluation report OPNAV 3710.7 (3-95) IAW OPNAVINST 3710.7U.
- 3. Special Syllabus Requirements. None.
- 4. <u>Discuss Items</u>. Any previously briefed emergency procedure or aircraft limitation, any aircraft system, and course rules.

5. Block MIF

CTS REF	MANEUVER	C4290
1	General Knowledge/Procedures	4+
2	Emergency Procedures	4+
3	Headwork/Situational Awareness	4+
4	Basic Air Work	4+
5	Flight Planning	4+
7	Ground Operations	4+
8	CRM	4+
9	Cockpit Management	4+
11	Radio Procedures	4+
14	Simulated Engine Failure on Takeoff	3+
16	No-Hover Takeoff	4
18	Transition to Forward Flight	4+
20	Course Rules	4+
23	Simulated Loss of Tail Rotor Thrust in a Hover	3+
24	Simulated Fixed Pitch Tail Rotor Malfunction in a Hover	3+
25	Simulated Fixed Pitch Tail Rotor Malfunction in Flight	3+
27	Low Work	4+
30	Max Load Takeoff	4
33	Normal Approach	4+
34	Steep Approach	4
35	Hydraulic Boost Off Approach	4+
40	Sliding Landing	4+
41	No-Hover Landing	4
43	Waveoff (Power On)	4+
44	Waveoff (Power Off)	4+
45	Power Recovery Autorotations	4+
46	Full Autorotation	4+

CNATRAINST 1542.91H 8 SEP 09

CTS REF	MANEUVER	C4290
47	Maximum Glide Autorotation	3
49	Low RPM Recovery	3+
52	Simulated Engine Failure at Altitude	4+
53	Simulated Engine Failure in a Hover	4+
54	Simulated Engine Failure in a Hover Taxi	4+
55	Quick Stop From a Hover	4

Chapter IV

Contact Training

1. <u>Matrices</u>. The following matrix is an overview of the entire Contact stage. The purpose of this matrix is to provide the IUT and SI the easiest way to track progress, regression, and overall status in relation to the MIF. In addition, there is a single matrix following each block description throughout this chapter.

2. Stage MIF

Simulator Event Check Ride Event

	CONTACT STAGE MANEUVER ITEM FILE									
CTS REF	MANEUVER	C3001	C4390	C4402	C4501	C4601	C2101	C4703	C4803	C4990
1	General Knowledge/Procedures	4+	4+	4+	4+	4+	4+	4+	4+	4+
2	Emergency Procedures/System Failures	4+	4+	4+	4+	4+	4+	4+	4+	4+
3	Headwork/Situational Awareness	4+	4+	4+	4+	4+	4+	4+	4+	4+
4	Basic Air Work		4+	4+	4+	4+		4+	4+	4+
5	Flight Planning		4+	4+	4+	4+		4+	4+	4+
7	Ground Operations		4+	4+	4+	4+	4+	4+	4+	4+
8	CRM	4+	4+	4+	4+	4+	4+	4+	4+	4+
9	Cockpit Management		4+	4+	4+	4+	4+	4+	4+	4+
9	COMM/NAV Checklist	3+								
10	Blindfold Cockpit Check	3+								
11	Radio Procedures	3+	4+	4+	4+	4+	4+	4+	4+	4+
13	Vertical Takeoff							4+		
14	Simulated Engine Failure on Takeoff							4	4	4
16	No-Hover Takeoff		4+					4	4	4
18	Transition to Forward Flight		4+	4+				4+	4+	4+

CNATRAINST 1542.91H 8 SEP 09

CTS REF	MANEUVER	C3001	C4390	C4402	C4501	C4601	C2101	C4703	C4803	C4990
20	Course Rules		4+	4+	4+	4+		4+	4+	4+
22	Hover							4+		
23	Simulated Loss of Tail Rotor Thrust in a Hover								4+	4+
24	Simulated Fixed Pitch Tail Rotor Malfunction in a Hover								4+	4+
25	Simulated Fixed Pitch Tail Rotor Malfunction in Flight								4+	4+
26	Turn on the Spot/Clearing Turn							4+		
27	Low Work		4+	4+					4+	4+
29	Hover Taxi							4+		
30	Max Load Takeoff		4+					4		4+
33	Normal Approach		4+	4+				4+	4+	4+
33 42	Normal Approach, Stab-Off Flight		4+							
34	Steep Approach		4+	3+				4+	4+	4+
35	Hydraulic Boost Off Approach		4+					4		4+
40	Sliding Landing		4+					4	4+	4+
41	No-Hover Landing		4+	3+				4	4+	4+
43	Waveoff (Power On)		4	4				4	4+	4
44	Waveoff (Power Off)		4+	4				4+	4+	4+
45	Power Recovery Autorotations		4+	4+				4+	4+	4+
46	Full Autorotation							3+	4+	4+
47	Maximum Glide Autorotation								4	
51	Square Patterns							4		
52	Simulated Engine Failure at Altitude		4+					4+	4+	4+
53	Simulated Engine Failure in a Hover		4+					4+		4+
54	Simulated Engine Failure in a Hover Taxi		4+					4+		4+
55	Quick Stop From a Hover							4+	4+	4

CNATRAINST 1542.91H 8 SEP 09

CTS REF	MANEUVER	C3001	C4390	C4402	C4501	C4601	C2101	C4703	C4803	C4990
57	LSC/Contact							4		
60	Turn Pattern/Contact							4		
101	Vertical Landing							4+		
105	Error Detection, Analysis, Correction				3+	3+		3+	3+	4+
106	Defensive Posturing				3+	3+		3+	3+	4+
107	Instructional Technique				3+	3+		3+	3+	4+
108	Maneuver Explanation/ Demonstration				3+	3+		3+	3+	4+
109	Conduct of Flight				3+	3+		3+	3+	4+

Block	Media	Title	Events	Hrs	H/X
C30	2B42A	Contact Simulator	1	1.3	1.3
		'C' Model Transition			

1. Prerequisite. C4102.

2. Syllabus Notes

- a. The purpose of this block is to introduce the IUT to the 'C' model aircraft and the differences in cockpit configuration.
- b. All TH-57C ground checklists and voice reports will be accomplished with special emphasis on the COMM/NAV checklist. IUT shall execute a blind cockpit check.
- 3. Special Syllabus Requirements. None.
- 4. <u>Discuss Items</u>. Checklists (prestart, start, instrument takeoff (ITO), shutdown, hot refuel, hot seat), COMM/NAV checklist, cockpit crew coordination brief.

CTS REF	MANEUVER	C3001
1	General Knowledge/Procedures	4+
2	Emergency Procedures/System Failures	4+
3	Headwork/Situational Awareness	4+
8	CRM	4+
9	COMM/NAV Checklist	3+
10	Blindfold Cockpit Check	3+
11	Radio Procedures	3+

Block	Media	Title	Events	Hrs	H/X
C43	TH-57C	Contact 'C' Model	1	1.5	1.5
		Transition/Check Ride			

1. Prerequisites

- a. G0401 (Global Positioning System).
- b. C0703 (Systems 'C' MIL).
- c. C1090 (Contact Stage Exam).
- d. C3001.
- e. C4290.

- a. Emphasize checklists and new requirements/variations during start, operation, emergencies, and shutdown.
- b. Accomplish all TH-57C ground checklists and voice reports with special emphasis on the COMM/NAV checklist.
 - c. Emphasize 90/180-degree autorotations.
- 3. Special Syllabus Requirements. None.
- 4. <u>Discuss Items</u>. Cockpit management (COMM/NAV checklist), ministab flight control system 'C', TH-57C electrical system/malfunctions, flight maneuvers in the TH-57C, preflight differences between 'C' and 'B' model aircraft, and maneuver explanation/demonstration.

ОШО		
CTS REF	MANEUVER	C4390
1	General Knowledge/Procedures	4+
2	Emergency Procedures/System Failures	4+
3	Headwork/Situational Awareness	4+
4	Basic Air Work	4+
5	Flight Planning	4+
7	Ground Operations	4+
8	CRM	4+
9	Cockpit Management	4+
11	Radio Procedures	4+
16	No-Hover Takeoff	4+
18	Transition to Forward Flight	4+
20	Course Rules	4+
27	Low Work	4+
30	Max Load Takeoff	4+
33	Normal Approach	4+
33 42	Normal Approach, Stab-Off Flight	4+
34	Steep Approach	4+
35	Hydraulic Boost Off Approach	4+
40	Sliding Landing	4+
41	No-Hover Landing	4+
43	Waveoff (Power On)	4
44	Waveoff (Power Off)	4+
45	Power Recovery Autorotations	4+
52	Simulated Engine Failure at Altitude	4+
53	Simulated Engine Failure in a Hover	4+
54	Simulated Engine Failure in a Hover Taxi	4+

Block	Media	Title	Events	Hrs	H/X
C44	TH-57C	Night Contact 'C'	2	3.6	1.8

1. Prerequisite. C4390.

2. Syllabus Notes

- a. The purpose of this block is to develop air work skills during basic maneuvers and autorotation in the TH-57C model aircraft at night.
 - b. Emphasize straight-in/90-degree autorotations.
- 3. Special Syllabus Requirements. None.

4. Discuss Items

C4401

Discuss items for SNA Night Contact stage (dark adaptation, night hover scan, helicopter procedures at night, vertigo, emergency procedures at night, landing site evaluation at night, night visual flight techniques), night course rules (NDZ, Santa Rosa, Choctaw, and Duke Field), use of low work areas at night, use of lights, and organization of SNA night flights.

C4402

Discuss items for SNA Night Contact stage (VASI/PAPI, landing zone lighting, inadvertent IMC at night), required equipment for night flight, hospital route, and common student errors at night.

CTS REF	MANEUVER	C4402
1	General Knowledge/Procedures	4+
2	Emergency Procedures/System Failures	4+
3	Headwork/Situational Awareness	4+
4	Basic Air Work	4+
5	Flight Planning	4+
7	Ground Operations	4+
8	CRM	4+
9	Cockpit Management	4+
11	Radio Procedures	4+
18	Transition to Forward Flight	4+
20	Course Rules	4+
27	Low Work	4+
33	Normal Approach	4+
34	Steep Approach	3+
41	No-Hover Landing	3+
43	Waveoff (Power On)	4
44	Waveoff (Power Off)	4
45	Power Recovery Autorotations	4+

Block	Media	Title	Events	Hrs	H/X
C45	TH-57C	Instructor Pilot Contact 'C'	1	2.0	2.0

1. Prerequisite. G1001 (Checkout HITU/Check-In Squadron).

- a. Emphasize error detection, analysis, and correction; defensive posturing; and instructional technique.
 - b. IP flights can be flown in any sequence.
- 3. Special Syllabus Requirements. None.
- 4. <u>Discuss Items</u>. SOP, ORM brief items, common SNA errors on TH-57C contact flights, defensive posturing, grading ATFs, maintenance recovery procedures, and FDO check-in/out procedures.

CTS REF	MANEUVER	C4501
1	General Knowledge/Procedures	4+
2	Emergency Procedures/System Failures	4+
3	Headwork/Situational Awareness	4+
4	Basic Air Work	4+
5	Flight Planning	4+
7	Ground Operations	4+
8	CRM	4+
9	Cockpit Management	4+
11	Radio Procedures	4+
20	Course Rules	4+
105	Error Detection, Analysis, Correction	3+
106	Defensive Posturing	3+
107	Instructional Technique	3+
108	Maneuver Explanation/Demonstration	3+
109	Conduct of Flight	3+

Block	Media	Title	Events	Hrs	H/X
C46	TH-57C	Instructor Pilot Night Contact 'C'	1	2.2	2.2

1. Prerequisite. G1001 (Checkout HITU/Check-In Squadron).

- a. Emphasize error detection, analysis, and correction; defensive posturing; and instructional technique.
 - b. IP flights can be flown in any sequence.
- 3. Special Syllabus Requirements. None.
- 4. <u>Discuss Items</u>. Night course rules (Santa Rosa, Duke, and Choctaw), night weather considerations, night hazards, common SNA errors at night, defensive posturing, and ORM brief items.

CTS REF	MANEUVER	C4601
1	General Knowledge/Procedures	4+
2	Emergency Procedures/System Failures	4+
3	Headwork/Situational Awareness	4+
4	Basic Air Work	4+
5	Flight Planning	4+
7	Ground Operations	4+
8	CRM	4+
9	Cockpit Management	4+
11	Radio Procedures	4+
20	Course Rules	4+
105	Error Detection, Analysis, Correction	3+
106	Defensive Posturing	3+
107	Instructional Technique	3+
108	Maneuver Explanation/Demonstration	3+
109	Conduct of Flight	3+

Block	Media	Title	Events	Hrs	H/X
C21	2C67 Advanced Transition Contact 'B'		1	1.3	1.3

- 1. Prerequisite. Complete the Basic HITU and IP course prior to C2101.
- 2. Syllabus Notes. None.
- 3. Special Syllabus Requirements. None.
- 4. <u>Discuss Items</u>. Any aircraft limitation, emergency shutdown, abnormal starts (hot start, hung start, starter failure, igniter failure, and abort start), engine fire, and emergency egress.

CTS REF	MANEUVER	C2101
1	General Knowledge/Procedures	4+
2	Emergency Procedures/System Failures	4+
3	Headwork/Situational Awareness	4+
7	Ground Operations	4+
8	CRM	4+
9	Cockpit Management	4+
11	Radio Procedures	4+

Block	Media	Title	Events	Hrs	H/X
C47	TH-57B	Advanced Transition Contact 'B'	3	6.0	2.0

- 1. Prerequisite. C2101.
- 2. Syllabus Note. Emphasize 90/180-degree autorotations.
- 3. <u>Special Syllabus Requirements</u>. None.
- 4. Discuss Items

C4701

Scheduling considerations (on-wing), Spencer/Pace/Santa Rosa/Site 8 course rules, vortex ring state, power required exceeds power available, height-velocity diagram, hover versus air taxi, verbal presentation, conduct of SNA Contact 'B' flights, hot/hung start student errors, and introduction of simulated emergencies to SNAs.

C4702

Simulated engine failures at altitude, simulated engine failure on takeoff demonstration, hot seating solos, language barrier, site solo watch duties, checklist errors, briefing standards for on-wing students, trend analysis and use of ATFs, and squadron SOP.

C4703

Tail rotor malfunction demonstrations.

CTS REF	MANEUVER	C4703
1	General Knowledge/Procedures	4+
2	Emergency Procedures/System Failures	4+
3	Headwork/Situational Awareness	4+
4	Basic Air Work	4+
5	Flight Planning	4+
7	Ground Operations	4+
8	CRM	4+
9	Cockpit Management	4+
11	Radio Procedures	4+
13	Vertical Takeoff	4+
14	Simulated Engine Failure on Takeoff	4
16	No-Hover Takeoff	4
18	Transition to Forward Flight	4+
20	Course Rules	4+
22	Hover	4+
26	Turn on the Spot/Clearing Turn	4+
29	Hover Taxi	4+
30	Max Load Takeoff	4
33	Normal Approach	4+
34	Steep Approach	4+
35	Hydraulic Boost Off Approach	4
40	Sliding Landing	4
41	No-Hover Landing	4
43	Waveoff (Power On)	4
44	Waveoff (Power Off)	4+
45	Power Recovery Autorotations	4+
46	Full Autorotation	3+
51	Square Patterns	4

CNATRAINST 1542.91H 8 SEP 09

CTS REF	MANEUVER	C4703
52	Simulated Engine Failure at Altitude	4+
53	Simulated Engine Failure in a Hover	4+
54	Simulated Engine Failure in a Hover Taxi	4+
55	Quick Stop From a Hover	4+
57	LSC/Contact	4
60	Turn Pattern/Contact	4
101	Vertical Landing	4+
105	Error Detection, Analysis, Correction	3+
106	Defensive Posturing	3+
107	Instructional Technique	3+
108	Maneuver Explanation/Demonstration	3+
109	Conduct of Flight	3+

Block	Media	Title	Events	Hrs	H/X
C48	TH-57B Advanced Transition Contact 'B'		3	6.0	2.0

- 1. Prerequisite. C4703.
- 2. <u>Syllabus Notes</u>. Emphasize on C48 flights: common student errors; error detection, analysis, and correction; defensive posturing; instructional technique; maneuver explanation/demonstration; conduct of flight; verbal procedures; and 90/180-degree autorotations.
- 3. Special Syllabus Requirements. None.

4. Discuss Items

C4801

Max glide autorotation demonstration; error detection, analysis, and correction; defensive posturing; instructional technique; and conduct of error detection flights.

C4802

Common low-stage student errors on C4001-C4004, maneuver explanation/demonstration, role of on-wing, and procedure versus technique.

C4803

Common midstage errors on C4101-C4203; correlation of aircraft systems, limitations, and EPs; and SNA safe-for-solo check ride profile and criteria.

CTS REF	MANEUVER	C4803
1	General Knowledge/Procedures	4+
2	Emergency Procedures/System Failures	4+
3	Headwork/Situational Awareness	4+
4	Basic Air Work	4+
5	Flight Planning	4+
7	Ground Operations	4+
8	CRM	4+
9	Cockpit Management	4+
11	Radio Procedures	4+
14	Simulated Engine Failure on Takeoff	4
16	No-Hover Takeoff	4
18	Transition to Forward Flight	4+
20	Course Rules	4+
23	Simulated Loss of Tail Rotor Thrust in a Hover	4+
24	Simulated Fixed Pitch Tail Rotor Malfunction in a Hover	4+
25	Simulated Fixed Pitch Tail Rotor Malfunction in Flight	4+
27	Low Work	4+
33	Normal Approach	4+
34	Steep Approach	4+
40	Sliding Landing	4+
41	No-Hover Landing	4+
43	Waveoff (Power On)	4+
44	Waveoff (Power Off)	4+
45	Power Recovery Autorotations	4+
46	Full Autorotation	4+
47	Maximum Glide Autorotation	4

CNATRAINST 1542.91H 8 SEP 09

CTS REF	MANEUVER	C4803
52	Simulated Engine Failure at Altitude	4+
55	Quick Stop From a Hover	4+
105	Error Detection, Analysis, Correction	3+
106	Defensive Posturing	3+
107	Instructional Technique	3+
108	Maneuver Explanation/Demonstration	3+
109	Conduct of Flight	3+

Block	Media	Title	Events	Hrs	H/X
C49	TH-57B	Contact 'B' Advanced Stage Check Ride	1	1.8	1.8

1. Prerequisites

- a. C1090 (Contact Stage Exam).
- b. C4803.
- c. T4001.

2. Syllabus Notes

- a. Emphasize the IUT's ability to present maneuvers while simultaneously executing the maneuvers within CTS.
- b. Additionally emphasize the IUT's ability to detect and correct errors before they become hazardous to the aircraft, crew, and/or others.
 - c. Emphasize 90/180-degree autorotations.
- 3. Special Syllabus Requirements. None.
- 4. <u>Discuss Items</u>. Any aircraft system, limitation, or emergency procedure; course rules; special VFR course rules; solo weather minimums for student C4401; squadron SOP; hot seat procedures; and lost plane procedures.

CTS REF	MANEUVER	C4990
1	General Knowledge/Procedures	4+
2	Emergency Procedures/System Failures	4+
3	Headwork/Situational Awareness	4+
4	Basic Air Work	4+
5	Flight Planning	4+
7	Ground Operations	4+
8	CRM	4+
9	Cockpit Management	4+
11	Radio Procedures	4+
14	Simulated Engine Failure on Takeoff	4
16	No-Hover Takeoff	4
18	Transition to Forward Flight	4+
20	Course Rules	4+
23	Simulated Loss of Tail Rotor Thrust in a Hover	4+
24	Simulated Fixed Pitch Tail Rotor Malfunction in a Hover	4+
25	Simulated Fixed Pitch Tail Rotor Malfunction in Flight	4+
27	Low Work	4+
30	Max Load Takeoff	4+
33	Normal Approach	4+
34	Steep Approach	4+
35	Hydraulic Boost Off Approach	4+
40	Sliding Landing	4+
41	No-Hover Landing	4+
43	Waveoff (Power On)	4
44	Waveoff (Power Off)	4+
45	Power Recovery Autorotations	4+
46	Full Autorotation	4+

CNATRAINST 1542.91H 8 SEP 09

CTS REF	MANEUVER	C4990
52	Simulated Engine Failure at Altitude	4+
53	Simulated Engine Failure in a Hover	4+
54	Simulated Engine Failure in a Hover Taxi	4+
55	Quick Stop From a Hover	4
105	Error Detection, Analysis, Correction	4+
106	Defensive Posturing	4+
107	Instructional Technique	4+
108	Maneuver Explanation/Demonstration	4+
109	Conduct of Flight	4+

Chapter V

Instrument Training

1. Matrices. The following matrix is an overview of the entire Instrument stage. The purpose of this matrix is to provide the IUT and SI the easiest way to track progress, regression, and overall status in relation to the MIF. In addition, there is a single matrix following each block description throughout this chapter.

2. Stage MIF

Simulator Event Check Ride Event

	INSTRUMEN	T SI	AGE	MAN	EUVE	R I	CEM :	FILE					
CTS REF	MANEUVER	13002	I4001	14101	13101	13205	14202	I4302	14490	14501	14601	14701	14801
1	General Knowledge/ Procedures	4+	4+	4+	4+	4+	4+	4+	4+	4+			4+
2	Emergency Procedures/ System Failures	4+	4+	4+	3+	4+	4+	4+	4+	4+			4+
2	Abnormal Starts				3+								
2	Engine Overspeed				3+								
2	Underspeeding				3+								
2	Sprag Clutch Slippage				3+								
2	Main Driveshaft Failure				3+								
2	Hydraulic System Failure				3+								
2	Hydraulic Power Cylinder Malfunction				3+								
2	Engine Failure				3+								
2	Engine Restart in Flight				3+								
2	Compressor Stall				3+								

CNATRAINST 1542.91H 8 SEP 09

	INSTRUMEN	T Sl	AGE	MAN	EUVE	R I	rem 1	FILE					
CTS REF	MANEUVER	13002	I4001	I4101	13101	13205	14202	I4302	I4490	I4501	I4601	14701	14801
2	Torquemeter Malfunction				3+								
2	Loss of Tail Rotor Thrust in Flight				3+								
2	Vibration Analysis				3+								
2	Tachometer Generator Failures				3+								
3	Headwork/Situational Awareness	4+	4+	4+	4+	4+	4+	4+	4+	4+			4+
4	Basic Air Work	3+	4+	4+	3+	4+	4+	4+	4+	4+			4+
4	Straight and Level	3+	4+	4+						4			4
4	Level Standard Rate Turns	3+	4+	4+						4			4
4	Standard Rate Climbs and Descents	3+											
5	Flight Planning		4+	4+				4+	4+	4+			4+
7 21	Filing/Closing Flight Plans							4+	4+				
8	CRM	4+	4+	4+	4+	4+	4+	4+	4+	4+	4+	4+	4+
8	Copilot Duties						4+	4+	4+	4+			4+
9	Cockpit Management	3+	3+	3+	4+	4+	4+	4+	4+	4+			4+
9	ITO Checklist	4+	4+	4+						4+			4+
9	Level-Off Checklist	4+	4+	4+						4+			4+
11	Radio Procedures	4	4+	4+	3+	4+	4+	4+	4+	4+			4
15	Instrument Takeoff	3+	4+	4+			4+	4	4				4
19	Departure Procedures	4	4+	4+			4+	4+	4+	4+			4
21	Enroute Procedures							4+	4+	4+			4
21	Groundspeed/Fuel Checks	4+	4+	4+				4+	4+	4			4
21	Tracking					4+	4	4					4

CNATRAINST 1542.91H 8 SEP 09

	INSTRUMEN	T SI	TAGE	MAN	EUVE	R II	EM 1	FILE					
CTS REF	MANEUVER	13002	I4001	I4101	13101	13205	I4202	I4302	I4490	I4501	I4601	14701	14801
42	Stab-Off Flight			4+						4			4
42	Stab-Off Flight (Partial Panel)			4+						4			4
56	LSC	3+	4+	4+						4			
58	Vertical S-1 Pattern	3+	4+	4+						4			
59	Turn Pattern	3+	4+	4+						4			
61	Oscar Pattern	3+	4+	4+						4			
63	Unusual Attitude Recovery (Full Panel)	3+	4+	4+						4			
63 66	Unusual Attitude Recovery (Partial Panel)			4+						4			
64	Instrument Autorotation	3+	4+	4+	4+				4	4			4
65	Magnetic Compass Turns	3+	4+	4+						4			4
66	Partial Panel Air Work, Straight and Level	3+	4+	4+						4			4
66	Partial Panel Air Work, Climbs/ Descents		4+	4+						4			4
66	Partial Panel Air Work, Turns	3+	4+	4+						4			4
67	Radial/Bearing Intercepts					4+	4+						4
68	TACAN Point-to-Point Navigation			4		4+	4+	4	4				4

CNATRAINST 1542.91H 8 SEP 09

	INSTRUMEN	T SI	TAGE	MAN	EUVE	R II	EM :	FILE					
CTS REF	MANEUVER	13002	I4001	14101	13101	13205	14202	I4302	I4490	14501	14601	14701	14801
69	Terminal Procedures			4+			4+	4+	4+	4			4
69	Option Approach						4+		4				
70	TACAN/VOR/NDB Approach	3+	4+	4+		4+	4+	4+	4	4			4
70	Localizer Approach					4+	4	4+	4				4
70	ASR Approach					4+	4+	4	4				4
70	RNAV/GPS Approach					4+	4	4+	4				4
71	PAR Approach					4+	4+	4	4				4
71	ILS Approach					4+	4	4+	4				4
72	TACAN/VOR/NDB Failed Dir Gyro Approach					4+	4+	4	4				4
72	PAR/ASR Failed Dir Gyro Approach					4+	4+	4	4				4
73	Holding					4+	4+	4	4				4
73	Intersection Holding						4	4+	4				4
74	Missed Approach					4+	4+	4+	4				4
105	Error Detection, Analysis, Correction									4+			4+
106	Defensive Posturing									4+			4+
107	Instructional Technique									4+			4+
108	Maneuver Explanation/ Demonstration									4			4
109	Conduct of Flight									4			4
	Special Syllabus Requirements			1				1					

Block	Media	Title	Events	Hrs	H/X
I30	2B42A	Basic Instruments	2	2.6	1.3

1. Prerequisites

- a. C3001.
- b. I0101-3 (Basic Instrument Flight Procedures).

2. Syllabus Notes

- a. IUTs shall fly a minimum of two instrument takeoffs, two departures, and one approach.
 - b. Practice COMM/NAV checklist items.
- 3. Special Syllabus Requirements. None.

4. Discuss Items

I3001

Conduct and organization of SNA Basic Instrument simulator events, attitude instrument flight/trim/scan, approximate power settings, AFCS/force trim, crew coordination, communication procedures, ITO checklist, and level-off checklist.

I3002

VOR receiver checks (airborne, ground, dual NAV), magnetic compass turns, electrical fire during IMC flight, engine fire during IMC, fuselage fire during IMC, and pitot-static instruments/failure.

CTS REF	MANEUVER	13002
1	General Knowledge/Procedures	4+
2	Emergency Procedures/System Failures	4+
3	Headwork/Situational Awareness	4+
4	Basic Air Work	3+
4	Straight and Level	3+
4	Level Standard Rate Turns	3+
4	Standard Rate Climbs and Descents	3+
8	CRM	4+
9	Cockpit Management	3+
9	ITO Checklist	4+
9	Level-Off Checklist	4+
11	Radio Procedures	4
15	Instrument Takeoff	3+
19	Departure Procedures	4
21	Groundspeed/Fuel Checks	4+
56	LSC	3+
58	Vertical S-1 Pattern	3+
59	Turn Pattern	3+
61	Oscar Pattern	3+
63	Unusual Attitude Recovery (Full Panel)	3+
64	Instrument Autorotation	3+
65	Magnetic Compass Turns	3+
66	Partial Panel Air Work, Straight and Level	3+
66	Partial Panel Air Work, Turns	3+
70	TACAN/VOR/NDB Approach	3+

Block	Media	Title	Events	Hrs	H/X
I40	TH-57C	Basic Instruments	1	2.0	2.0

1. Prerequisites

- a. C4390.
- b. I3002.
- 2. <u>Syllabus Note</u>. SI shall conduct an area familiarization in one of the two designated BI instrument working areas (preferably in the Western area) on this flight.
- 3. Special Syllabus Requirements. None.
- 4. <u>Discuss Items</u>. Attitude instrument flight/trim/scan, NATOPS instrument brief, approach brief, CRM (instrument approach responsibilities PNAC), publications carried on instrument flights, ministab operation, weather requirements for BI flights, NDZ "on top" weather briefing, NDZ pre-filed flight plans, vertigo parameters, VFR orientation in the instrument working areas, organization of an SNA basic instrument flight, and preparing for an instrument approach.

CTS REF	MANEUVER	I4001
1	General Knowledge/Procedures	4+
2	Emergency Procedures/System Failures	4+
3	Headwork/Situational Awareness	4+
4	Basic Air Work	4+
4	Straight and Level	4+
4	Level Standard Rate Turns	4+
5	Flight Planning	4+
8	CRM	4+
9	Cockpit Management	3+
9	ITO Checklist	4+
9	Level-Off Checklist	4+
11	Radio Procedures	4+
15	Instrument Takeoff	4+
19	Departure Procedures	4+
21	Groundspeed/Fuel Checks	4+
56	LSC	4+
58	Vertical S-1 Pattern	4+
59	Turn Pattern	4+
61	Oscar Pattern	4+
63	Unusual Attitude Recovery (Full Panel)	4+
64	Instrument Autorotation	4+
65	Magnetic Compass Turns	4+
66	Partial Panel Air Work, Straight and Level	4+
66	Partial Panel Air Work, Climbs/ Descents	4+
66	Partial Panel Air Work, Turns	4+
70	TACAN/VOR/NDB Approach	4+

Block	Media	Title	Events	Hrs	H/X
I41	TH-57C	Basic Instruments	1	1.5	1.5

- 1. Prerequisite. I4001.
- 2. <u>Syllabus Note</u>. This flight shall be conducted in the opposite instrument area conducted on I4001.
- 3. <u>Special Syllabus Requirement</u>. The SI shall conduct an area familiarization of the selected instrument area.
- 4. <u>Discuss Items</u>. Required equipment for IMC, battery relay light, types of NOTAMS, TFRs, FIH, lost communications NDZ on top, WW/CAWW/convective SIGMET/AIRMET, sources of weather information, altimeter error, attitude gyro malfunction (IMC), VFR orientation in instrument area, backup NAVAIDs, and standby generator operation/airspeed limitations.

CTS REF	MANEUVER	14101
1	General Knowledge/Procedures	4+
2	Emergency Procedures/System Failures	4+
3	Headwork/Situational Awareness	4+
4	Basic Air Work	4+
4	Straight and Level	4+
4	Level Standard Rate Turns	4+
5	Flight Planning	4+
8	CRM	4+
9	Cockpit Management	3+
9	ITO Checklist	4+
9	Level-Off Checklist	4+
11	Radio Procedures	4+
15	Instrument Takeoff	4+
19	Departure Procedures	4+
21	Groundspeed/Fuel Checks	4+
42	Stab-Off Flight	4+
42	Stab-Off Flight (Partial Panel)	4+
56	LSC	4+
58	Vertical S-1 Pattern	4+
59	Turn Pattern	4+
61	Oscar Pattern	4+
63	Unusual Attitude Recovery (Full Panel)	4+
63	Unusual Attitude Recovery (Partial	4+
66	Panel)	'
64	Instrument Autorotation	4+
65	Magnetic Compass Turns	4+
66	Partial Panel Air Work, Straight and Level	4+
66	Partial Panel Air Work, Climbs/Descents	4+

CNATRAINST 1542.91H 8 SEP 09

CTS REF	MANEUVER	I4101
66	Partial Panel Air Work, Turns	4+
68	TACAN Point-to-Point Navigation	4
69	Terminal Procedures	4+
70	TACAN/VOR/NDB Approach	4+
	Special Syllabus Requirements	1

Block	Media	Title	Events	Hrs	H/X
I31	2B42A	Emergency Procedures	1	1.3	1.3

1. Prerequisites

- a. C0801-C0802 (Emergency Procedures).
- b. C4390.
- 2. Syllabus Note. Execute the following emergency procedures: abnormal starts, engine overspeed $(N_{\rm f})$ rotor RPM $(N_{\rm r})$, underspeeding $N_{\rm f}$ or $N_{\rm g}$ (low $N_{\rm r})$, sprag clutch slippage, main driveshaft failure, hydraulic system failure, hydraulic power cylinder malfunction, engine failure, engine restart in flight, compressor stall, torquemeter malfunction, loss of tail rotor thrust in flight, vibration analysis, and tachometer generator failures.
- 3. Special Syllabus Requirements. None.
- 4. <u>Discuss Items</u>. Land as soon as possible, land as soon as practicable, emergency reports, single instrument indications, in-flight malfunctions when IMC, crew coordination during an emergency, in the Radio Instrument stage.

5. Block MIF

CTS REF	MANEUVER	I3101
1	General Knowledge/Procedures	4+
2	Emergency Procedures/System Failures	3+
2	Abnormal Starts	3+
2	Engine Overspeed	3+
2	Underspeeding	3+
2	Sprag Clutch Slippage	3+
2	Main Driveshaft Failure	3+
2	Hydraulic System Failure	3+
2	Hydraulic Power Cylinder Malfunction	3+

CNATRAINST 1542.91H 8 SEP 09

CTS REF	MANEUVER	I3101
2	Engine Failure	3+
2	Engine Restart in Flight	3+
2	Compressor Stall	3+
2	Torquemeter Malfunction	3+
2	Loss of Tail Rotor Thrust in Flight	3+
2	Vibration Analysis	3+
2	Tachometer Generator Failures	3+
3	Headwork/Situational Awareness	4+
4	Basic Air Work	3+
8	CRM	4+
9	Cockpit Management	4+
11	Radio Procedures	3+
64	Instrument Autorotation	4+

Block	Media	Title	Events	Hrs	H/X
I32	2B42A	Radio Instruments	5	6.5	1.3

1. Prerequisites

- a. I0408 (RIFP).
- b. I0409 (HRIR).
- c. I4101.

2. Syllabus Notes

- a. IUTs shall fly both station and non-station side holding.
 - b. IUTs shall fly approaches both with and without DME.
- c. During I3205, IUTs shall fly a minimum of three GPS approaches with at least one being a full procedure approach.
- 3. Special Syllabus Requirements. None.

4. Discuss Items

I3201

TACAN procedures, use of CDI and HIS, 40-degree lock-off, cone of confusion, cockpit setup, cockpit/COMM/NAV organization, initial radio contact with ATC, required voice reports, expected further clearance, groundspeed check, and instrument autorotation to touchdown.

I3202

VOR procedures; ADF procedures, characteristics, and limitations; cockpit setup; backup NAVAIDs; NDB tracking versus homing; approach plate symbols; computing timing from FAF to MAP; VOR ground and airborne checkpoint; NAVAID voice capability; sprag clutch seizure; sprag clutch slippage; compressor stall; engine underspeed; and engine overspeed.

I3203

Failed directional gyro TACAN procedures, failed directional gyro NDB procedures, lost communication while being radar vectored, Flight Information Handbook, fuel control malfunctions, and engine restart in flight.

I3204

Localizer procedures, back course localizer procedures, ILS procedures, marker beacons, compass locator, reverse sensing (CDI and HSI), AFCS requirements for IMC flight, low fuel state during IMC, hydraulic system malfunctions, and main drive shaft failure.

I3205

GPS procedures, GPS flight plans, enroute procedures, GPS approach (OBS/leg, arm/active), overlay approach, and GPS missed approach.

CTS REF	MANEUVER	I3205
1	General Knowledge/Procedures	4+
2	Emergency Procedures/System Failures	4+
3	Headwork/Situational Awareness	4+
4	Basic Air Work	4+
8	CRM	4+
9	Cockpit Management	4+
11	Radio Procedures	4+
21	Tracking	4+
67	Radial/Bearing Intercepts	4+
68	TACAN Point-to-Point Navigation	4+
70	TACAN/VOR/NDB Approach	4+
70	Localizer Approach	4+
70	ASR Approach	4+
70	RNAV/GPS Approach	4+
71	PAR Approach	4+
71	ILS Approach	4+
72	TACAN/VOR/NDB Failed Dir Gyro Approach	4+
72	PAR/ASR Failed Dir Gyro Approach	4+
73	Holding	4+
74	Missed Approach	4+

Block	Media	Title	Events	Hrs	H/X
I42	TH-57C	Radio Instruments	2	4.0	2.0

1. Prerequisite. I3205.

2. Syllabus Notes

- a. Each flight in this block should consist of a minimum of four approaches and holding.
- b. I4202 should focus on no-gyro approaches. The following is the minimum number of no-gyro approaches to be completed on this event:
 - 2 VOR/TACAN failed directional gyro approaches.
 - 1 GCA failed directional gyro approach.
- 3. Special Syllabus Requirements. None.

4. Discuss Items

I4201

TACAN procedures, VOR procedures, NDB procedures, cockpit management - COMM/NAV organization, NDZ pre-filed flight plans, weather requirements for RI flights (RWOP, OPNAVINST 3710.7U), organization of SNA TACAN/VOR/NDB flights, eastern RI training area, altitude restrictions when cleared for the approach, terminal procedures, and common student errors on TACAN/VOR/NDB flights.

I4202

Failed directional gyro VOR/TACAN procedures, HSI or CDI failure, GCA lost communications, organization of SNA failed directional gyro flights, western RI area, and common student errors on failed directional gyro flights.

CTS REF	MANEUVER	I4202
1	General Knowledge/Procedures	4+
2	Emergency Procedures/System Failures	4+
3	Headwork/Situational Awareness	4+
4	Basic Air Work	4+
8	CRM	4+
8	Copilot Duties	4+
9	Cockpit Management	4+
11	Radio Procedures	4+
15	Instrument Takeoff	4+
19	Departure Procedures	4+
21	Tracking	4
67	Radial/Bearing Intercepts	4+
68	TACAN Point-to-Point Navigation	4+
69	Terminal Procedures	4+
69	Option Approach	4+
70	TACAN/VOR/NDB Approach	4+
70	Localizer Approach	4
70	ASR Approach	4+
70	RNAV/GPS Approach	4
71	PAR Approach	4+
71	ILS Approach	4
72	TACAN/VOR/NDB Failed Dir Gyro Approach	4+
72	PAR/ASR Failed Dir Gyro Approach	4+
73	Holding	4+
73	Intersection Holding	4
74	Missed Approach	4+

Block	Media	Title	Events	Hrs	H/X
143	TH-57C	Radio Instruments	2	4.6	2.3

1. Prerequisite. I4202.

2. Syllabus Notes

- a. Each flight in this block should consist of a minimum of three approaches and holding.
- b. When scheduled for an out-and-in profile, the IUT shall call the SI the night prior for route of flight details, not to interfere with crew rest requirements.
- c. I4302 is intended to leave the local area. Therefore, it should originate or terminate at an airfield other than South Whiting to the maximum extent possible.
- d. Either I4302 or I4490 should be flown in conjunction with N4001 to emphasize cross-country procedures to the maximum extent possible.
- e. IUT shall notify SI of approaches needed to satisfy OPNAVINST 3710.7U instrument check approach requirements.

3. Special Syllabus Requirements

I4301

Conduct a jacket review to verify IUT is tracking to meet OPNAVINST 3710.7U instrument check approach requirements and to identify any negative trends during the instrument stages.

4. Discuss Items

I4301

ILS/localizer procedures, glideslope failure, course receiver failure, CAT II ILS, GPS procedures, GPS/ILS/localizer local training areas, organization of SNA GPS/ILS/localizer flights, and common student errors on GPS/ILS/localizer flights.

I4302

Organization of SNA I4401-I4404 flights, SNA I4690 brief, weather briefs (DD 175-1), equipment lost with essential No. 2 bus failure, and emergency operation procedures for audio control panel.

5. Block MIF

CTS REF	MANEUVER	14302
1	General Knowledge/Procedures	4+
2	Emergency Procedures/System Failures	4+
3	Headwork/Situational Awareness	4+
4	Basic Air Work	4+
5	Flight Planning	4+
7 21	Filing/Closing Flight Plans	4+
8	CRM	4+
8	Copilot Duties	4+
9	Cockpit Management	4+
11	Radio Procedures	4+
15	Instrument Takeoff	4
19	Departure Procedures	4+
21	Enroute Procedures	4+
21	Groundspeed/Fuel Checks	4+
21	Tracking	4
68	TACAN Point-to-Point Navigation	4
69	Terminal Procedures	4+
70	TACAN/VOR/NDB Approach	4+
70	Localizer Approach	4+
70	ASR Approach	4
70	RNAV/GPS Approach	4+
71	PAR Approach	4
71	ILS Approach	4+
72	TACAN/VOR/NDB Failed Dir Gyro Approach	4

CNATRAINST 1542.91H 8 SEP 09

CTS	MANEUVER	I4302
REF		
72	PAR/ASR Failed Dir Gyro Approach	4
73	Holding	4
73	Intersection Holding	4+
74	Missed Approach	4+
	Special Syllabus Requirement	1

Block	Media	Title	Events	Hrs	H/X
I44	TH-57C	Instrument Check Ride	1	2.0	2.0

1. Prerequisites

- a. I0390 (Instrument Navigation Exam).
- b. I0590 (Instrument Ground School Exam).
- c. I0690 (Instrument Stage Exam).
- d. I4302.

2. Syllabus Notes

- a. This event will be an evaluation of IFR procedural execution and abilities involving a representative cross section of maneuvers previously presented and/or discussed in the Instrument stage. Completion of I4490 warrants issuing the IUT an Instrument Rating.
- b. Event shall consist of a minimum of two non-precision approaches and one precision approach.
- c. If N4001 was not flown in conjunction with I4302, it should be flown in conjunction with I4490 to emphasize cross-country procedures to the maximum extent possible.
- d. The Instrument Ground School Exam (I0590) must be completed no more than sixty (60) days **PRIOR** to flight.
- 3. Special Syllabus Requirements. None.
- 4. <u>Discuss Items</u>. Any previously briefed item in the Instrument stage with a heavy emphasis on FAR/AIM/OPNAVINST 3710.7U knowledge and emergency procedures.

CTS REF	MANEUVER	I4490	
1	General Knowledge/Procedures		
2	Emergency Procedures/System Failures	4+	
3	Headwork/Situational Awareness	4+	
4	Basic Air Work	4+	
5	Flight Planning	4+	
7 21	Filing/Closing Flight Plans	4+	
8	CRM	4+	
8	Copilot Duties	4+	
9	Cockpit Management	4+	
11	Radio Procedures	4+	
15	Instrument Takeoff	4	
19	Departure Procedures	4+	
21	Enroute Procedures	4+	
21	Groundspeed/Fuel Checks	4+	
64	Instrument Autorotation	4	
68	TACAN Point-to-Point Navigation	4	
69	Terminal Procedures	4+	
69	Option Approach	4	
70	TACAN/VOR/NDB Approach	4	
70	Localizer Approach	4	
70	ASR Approach	4	
70	RNAV/GPS Approach	4	
71	PAR Approach	4	
71	ILS Approach	4	
72	TACAN/VOR/NDB Failed Dir Gyro Approach	4	
72	PAR/ASR Failed Dir Gyro Approach	4	
73	Holding	4	
73	Intersection Holding	4	
74	Missed Approach	4	

Block	Media	Title	Events	Hrs	H/X
I45	TH-57C	Instructor Pilot	1	2.0	2.0
		Basic Instruments			

1. Prerequisite. G1001 (Checkout HITU/Check-In Squadron).

2. Syllabus Notes

- a. Emphasize common student errors; error detection, analysis, and correction; defensive posturing; instructional technique; maneuver explanation/demonstration; and conduct of flight.
 - b. IP flights can be flown in any sequence.
- 3. Special Syllabus Requirements. None.
- 4. <u>Discuss Items</u>. Eastern and western operating areas, organization of BI flights, common BI student errors, defensive posturing, BI ORM briefing items, and use of common area frequencies.

5. Block MIF

CTS REF	MANEUVER	I4501
1	General Knowledge/Procedures	4+
2	Emergency Procedures/System Failures	4+
3	Headwork/Situational Awareness	4+
4	Basic Air Work	4+
4	Straight and Level	4
4	Level Standard Rate Turns	4
5	Flight Planning	4+
8	CRM	4+
8	Copilot Duties	4+
9	Cockpit Management	4+

CTS REF	MANEUVER		
9	ITO Checklist		
9	Level-Off Checklist		
11	Radio Procedures		
19	Departure Procedures		
21	Enroute Procedures		
21	Groundspeed/Fuel Checks		
42	Stab-Off Flight		
42	Stab-Off Flight (Partial Panel)		
56	LSC		
58	Vertical S-1 Pattern		
59	Turn Pattern	4	
61	Oscar Pattern	4	
63	Unusual Attitude Recovery (Full Panel)	4	
63	Unusual Attitude Recovery (Partial	4	
66	Panel)	4	
64	Instrument Autorotation		
65	Magnetic Compass Turns	4	
66	Partial Panel Air Work, Straight and Level	4	
66	Partial Panel Air Work, Climbs/ Descents		
66	Partial Panel Air Work, Turns	4	
69	Terminal Procedures	4	
70	TACAN/VOR/NDB Approach	4	
105	Error Detection, Analysis, Correction	4+	
106	Defensive Posturing	4+	
107	Instructional Technique		
108	Maneuver Explanation/Demonstration		
109	Conduct of Flight	4	

Block	Media	Title	Events	Hrs	H/X
I46	TH-57C	Instructor Pilot	1	2.0	2.0
		Observe Radio Instruments			

- 1. Prerequisite. G1001 (Checkout HITU/Check-In Squadron).
- 2. Syllabus Notes
 - a. IUT will observe an SNA I4690 event.
 - b. IP flights can be flown in any sequence.
- 3. Special Syllabus Requirements. None.
- 4. <u>Discuss Item</u>. Observer responsibilities and potential hazards/risks during RI stage flights.

CTS REF	MANEUVER	I4601
8	CRM	4+

Block	Media	Title	Events	Hrs	H/X
I47	TH-57C	Instructor Pilot	1	1.7	1.7
		Observe Basic Instruments			

- 1. Prerequisite. G1001 (Checkout HITU/Check-In Squadron).
- 2. Syllabus Notes
 - a. IUT will observe an SNA I4001 event.
 - b. IP flights can be flown in any sequence.
- 3. Special Syllabus Requirements. None.
- 4. <u>Discuss Item</u>. Observer responsibilities and potential hazards/risks during BI stage flights.

CTS REF	MANEUVER	I4701
8	CRM	4+

Block	Media	Title	Events	Hrs	H/X
I48	TH-57C	Instructor Pilot	1	2.0	2.0
		Radio Instruments			

1. Prerequisite. G1001 (Checkout HITU/Check-In Squadron).

2. Syllabus Notes

- a. Emphasize common student errors; error detection, analysis, and correction; defensive posturing; instructional technique; maneuver explanation/demonstration; and conduct of flight.
 - b. IP flights can be flown in any sequence.
- 3. Special Syllabus Requirements. None.
- 4. <u>Discuss Items</u>. Eastern and western operating areas, organization of RI flights, common RI student errors, defensive posturing, RI ORM briefing items, and proper radio terminology and procedures.

5. Block MIF

CTS REF	MANEUVER	I4801
1	General Knowledge/Procedures	4+
2	Emergency Procedures/System Failures	4+
3	Headwork/Situational Awareness	4+
4	Basic Air Work	4+
4	Straight and Level	4
4	Level Standard Rate Turns	4
5	Flight Planning	4+
8	CRM	4+
8	Copilot Duties	4+
9	Cockpit Management	4+
9	ITO Checklist	4+
9	Level-Off Checklist	4+

CTS REF	MANEUVER	I4801
11	Radio Procedures	4
15	Instrument Takeoff	4
19	Departure Procedures	4
21	Enroute Procedures	4
21	Groundspeed/Fuel Checks	4
21	Tracking	4
42	Stab-Off Flight	4
42	Stab-Off Flight (Partial Panel)	4
64	Instrument Autorotation	4
65	Magnetic Compass Turns	4
66	Partial Panel Air Work, Straight and Level	4
66	Partial Panel Air Work, Climbs/ Descents	4
66	Partial Panel Air Work, Turns	4
67	Radial/Bearing Intercepts	4
68	TACAN Point-to-Point Navigation	4
69	Terminal Procedures	4
70	TACAN/VOR/NDB Approach	4
70	Localizer Approach	4
70	ASR Approach	4
70	RNAV/GPS Approach	4
71	PAR Approach	4
71	ILS Approach	4
72	TACAN/VOR/NDB Failed Dir Gyro Approach	4
72	PAR/ASR Failed Dir Gyro Approach	4
73	Holding	4
73	Intersection Holding	4
74	Missed Approach	4
105	Error Detection, Analysis, Correction	4+
106	Defensive Posturing	4+

CNATRAINST 1542.91H 8 SEP 09

CTS	MANEUVER	I4801
REF	MANEOVER	14001
107	Instructional Technique	4+
108	Maneuver Explanation/Demonstration	4
109	Conduct of Flight	4

Chapter VI

Navigation Training

- 1. Aircraft. Events in this stage may be flown in the TH-57B only when the TH-57C is not available.
- 2. <u>Matrices</u>. The following matrix is an overview of the entire Navigation stage. The purpose of this matrix is to provide the IUT and SI the easiest way to track progress, regression, and overall status in relation to the MIF. In addition, there is a single matrix following each block description throughout this chapter.

3. Stage MIF

Check Ride Event

NAVIGATION STAGE MANEUVER ITEM FILE						
CTS REF	MANEUVER	N4001	N4102	N4290	N4301	
1	General Knowledge/Procedures	4+	4+	4+	4+	
2	Emergency Procedures/System Failures	4+	4+	4+	4+	
2 21	Lost Aircraft Procedures	4+				
3	Headwork/Situational Awareness	4+	4+	4+	4+	
4	Basic Air Work	4+	4+	4+	4+	
5	Flight Planning	4+	4+	4+	4+	
7	Ground Operations	4+	4+	4+	4+	
7 21	Filing/Closing Flight Plans	4+				
8	CRM	4+	4+	4+	4+	
9	Cockpit Management	4+	4+	4+	4+	
11	Radio Procedures	4+	4+	4+	4+	
16	No-Hover Takeoff		4+	4+	4+	
19	Departure Procedures	4+				

NAVIGATION STAGE MANEUVER ITEM FILE						
CTS REF	MANEUVER	N4001	N4102	N4290	N4301	
21	Enroute Procedures	4+			4+	
21	Groundspeed/Fuel Checks	4+	4+	4+		
21	Use of Flight Watch/Metro/FSS	4+				
33	Normal Approach	4+	4+	4+		
37	360-Degree Overhead Approach		4+	4+	4+	
38	180-Degree Offset Approach		4+	4+	4+	
39	90-Degree Offset Approach		4+	4+	4+	
69	Terminal Procedures	4+				
84	VFR Navigation	4+				
84	Flight Rules and Regulations	4+				
84	Sectional Symbology	4+				
85	Low-Level Navigation		4+	4+	4+	
86	Timing		3+	4+	4+	
105	Error Detection, Analysis, Correction				4+	
106	Defensive Posturing				4+	
107	Instructional Technique				4+	
108	Maneuver Explanation/Demonstration				4+	
109	Conduct of Flight				4+	
	Special Syllabus Requirements		1		_	

Block	Media	Title	Events	Hrs	H/X
N40	TH-57C/B	Visual Navigation	1	1.7	1.7

1. Prerequisites

- a. N0101 (MPS).
- b. N0203 (VFR Navigation Review).
- c. C4390.

- a. Fly N4001 in conjunction with I4302 or I4490 to emphasize cross-country procedures.
- b. IUT shall call the SI before the flight to obtain route for planning purposes.
- c. IUT prepares VFR sectional chart for assigned route, including course line, waypoints, and "doghouse" with heading, distance, and zero wind time at 100 knots.
 - d. IUT shall also create a jet log. (MPS may be utilized.)
- 3. Special Syllabus Requirements. None.
- 4. <u>Discuss Items</u>. VFR filing and flight procedures, special visual flight rules (SVFR) course rules, sectional/aeronautical charts, airspace (A, B, C, D, E, G, controlled, uncontrolled, special use, etc.), fuel planning/computation, lost aircraft procedures, use of GPS, wake turbulence, LAHSO, air versus hover taxi, airport operations with and without control tower, night navigation techniques, night emergency landing site evaluation, airport lighting, and CRM.

CTS REF	MANEUVER	N4001
1	General Knowledge/Procedures	4+
2	Emergency Procedures/System Failures	4+
2 21	Lost Aircraft Procedures	4+
3	Headwork/Situational Awareness	4+
4	Basic Air Work	4+
5	Flight Planning	4+
7	Ground Operations	4+
7 21	Filing/Closing Flight Plans	4+
8	CRM	4+
9	Cockpit Management	4+
11	Radio Procedures	4+
19	Departure Procedures	4+
21	Enroute Procedures	4+
21	Groundspeed/Fuel Checks	4+
21	Use of Flight Watch/Metro/FSS	4+
33	Normal Approach	4+
69	Terminal Procedures	4+
84	VFR Navigation	4+
84 1	Flight Rules and Regulations	4+
84 1	Sectional Symbology	4+

Block	Media	Title	Events	Hrs	H/X
N41	TH-57C/B	Low-Level Navigation	2	3.6	1.8

1. Prerequisites

- a. N0101 (MPS)
- b. N0301 (Map Interpretation).
- c. C4390.

2. Syllabus Notes

- a. Fly routes using 1:250,000 or 1:50,000 maps.
- b. Plan routes using 90 knots groundspeed and fly using $60-100 \, \text{KIAS.}$
- c. IUT shall use the Green route for N4101 and the Orange route for N4102. Routes will be flown in both directions.
 - d. Fly N41 block flights no lower than 500 feet AGL.
- e. After SI demonstrates low-level brief (SSR N4101), the IUT will navigate the route in the opposite direction.

3. Special Syllabus Requirements

N4101

SI shall demonstrate the first low-level navigation brief and navigate an entire route in one direction.

4. Discuss Items

N4101

CRM for low-level navigation, TERF profiles, timing, use of GPS, checkpoints, hazards, low-level navigation areas, map types and preparation, route cards, map interpretation, map changeover point, route selection, use of barriers, effects of wind during navigation, TLA approaches, wind evaluation for TLA landings, waveoffs, and common student errors during low-level navigation.

N4102

Precision navigation using the GPS, crew comfort levels, emergency at low altitude, effects of adverse weather on mission planning, 360/180/90-degree offset to final TLA approaches, error detection, and common student errors during TLA approaches.

CTS REF	MANEUVER	N4102
1	General Knowledge/Procedures	4+
2	Emergency Procedures/System Failures	4+
3	Headwork/Situational Awareness	4+
4	Basic Air Work	4+
5	Flight Planning	4+
7	Ground Operations	4+
8	CRM	4+
9	Cockpit Management	4+
11	Radio Procedures	4+
16	No-Hover Takeoff	4+
21	Groundspeed/Fuel Checks	4+
33	Normal Approach	4+
37	360-Degree Overhead Approach	4+
38	180-Degree Offset Approach	4+
39	90-Degree Offset Approach	4+
85	Low-Level Navigation	4+
86	Timing	3+
	Special Syllabus Requirements	1

Block	Media	Title	Events	Hrs	H/X
N42	TH-57C/B	Low-Level Navigation Check Ride	1	2.2	2.2

1. Prerequisites

- a. N0490 (VFR Navigation Stage Exam).
- b. N4102.

- a. Fly route using 1:50,000.
- b. Plan route using 90 knots groundspeed and fly using $60-100 \, \text{KIAS}$.
- c. IUT shall use Purple route. Route will be flown in both directions.
 - d. Fly N4290 no lower than 200 feet AGL.
- 3. Special Syllabus Requirements. None.
- 4. <u>Discuss Items</u>. Disorientation procedures, bingo fuel, any N41 block discussion item, and any emergency procedure or aircraft limitation.

CTS REF	MANEUVER	N4290
1	General Knowledge/Procedures	4+
2	Emergency Procedures/System Failures	4+
3	Headwork/Situational Awareness	4+
4	Basic Air Work	4+
5	Flight Planning	4+
7	Ground Operations	4+
8	CRM	4+
9	Cockpit Management	4+
11	Radio Procedures	4+
16	No-Hover Takeoff	4+
21	Groundspeed/Fuel Checks	4+
33	Normal Approach	4+
37	360-Degree Overhead Approach	4+
38	180-Degree Offset Approach	4+
39	90-Degree Offset Approach	4+
85	Low-Level Navigation	4+
86	Timing	4+

Block	Media	Title	Events	Hrs	H/X
N43	TH-57C/B	Instructor Pilot Low-Level Navigation	1	2.0	2.0

1. Prerequisite. G1001 (Checkout HITU/Check-In Squadron).

- a. Emphasize common student errors; error detection, analysis, and correction; defensive posturing; instructional technique; maneuver explanation/demonstration; and conduct of flight.
 - b. IP flights can be flown in any sequence.
- 3. Special Syllabus Requirements. None.
- 4. <u>Discuss Items</u>. Low-level navigation areas, conduct of SNA low-level flights, common SNA errors on low-level flights, defensive posturing, and low-level ORM brief items.

CTS REF	MANEUVER	N4301
1	General Knowledge/Procedures	4+
2	Emergency Procedures/System Failures	4+
3	Headwork/Situational Awareness	4+
4	Basic Air Work	4+
5	Flight Planning	4+
7	Ground Operations	4+
8	CRM	4+
9	Cockpit Management	4+
11	Radio Procedures	4+
16	No-Hover Takeoff	4+
21	Enroute Procedures	4+
37	360-Degree Overhead Approach	4+
38	180-Degree Offset Approach	4+
39	90-Degree Offset Approach	4+
85	Low-Level Navigation	4+
86	Timing	4+
105	Error Detection, Analysis, Correction	4+
106	Defensive Posturing	4+
107	Instructional Technique	4+
108	Maneuver Explanation/Demonstration	4+
109	Conduct of Flight	4+

Chapter VII

Formation Training

1. <u>Matrices</u>. The following matrix is an overview of the entire Formation stage. The purpose of this matrix is to provide the IUT and SI the easiest way to track progress, regression, and overall status in relation to the MIF. In addition, there is a single matrix following each block description throughout this chapter.

2. Stage MIF

Check Ride Event

	FORMATION STAGE MANEUVER ITEM FILE				
CTS REF	MANEUVER	F4002	F4101	F4290	
1	General Knowledge/Procedures	4+	4+	4+	
2	Emergency Procedures/System Failures	4+	4+	4+	
3	Headwork/Situational Awareness	4+	4+	4+	
4	Basic Air Work	4+	4+	4+	
6	Formation NATOPS/Mission Brief	4+	4+	4+	
8	CRM	4+	4+	4+	
9	Cockpit Management	4+	4+	4+	
17	Section Takeoffs	4+		4+	
75	Crossover	4+		4+	
76	Cruise Turns	4+		4+	
77	Cruise Climbs and Descents	4+		4+	
78	Breakup and Rendezvous	4+		4+	
79	Overrun	4+		4+	
80	Lead Change	4+		4+	
81	Section Cruise	4+		4+	
82	Section Landings	4+		4+	
83	Combat Cruise Flight		4+	4+	
86	Timing		4+	4+	
90	Section Low-Level Flight/Navigation		4+	4+	
93	Section High-Speed Approaches	4+		4+	
97	Section Waveoff	4+		4+	
105	Error Detection, Analysis, Correction	1	1	1	
106	Defensive Posturing	1	1	1	
107	Instructional Technique	1	1	1	
108	Maneuver Explanation/Demonstration	1	1	1	
109	Conduct of Flight	1	1	1	
	Special Syllabus Requirements	1			

Block	Media	Title	Events	Hrs	H/X
F40	TH-57C	Formation	2	4.0	2.0

1. Prerequisite. F0103 (Formation Lecture).

2. Syllabus Notes

- a. Emphasize CRM during all flights.
- b. Complete section waveoffs on F4002.
- c. Emphasize common student errors; error detection, analysis, and correction; defensive posturing; instructional technique; maneuver explanation/demonstration; and conduct of flight.

3. Special Syllabus Requirements

F4001

Demonstrate section parade and home-field break.

F4002

Demonstrate inadvertent IMC and lost communication items.

4. Discuss Items

F4001

NATOPS/conduct of flight brief for formation flights, relative motion and radius of turn relationships, Lead and Wing aircraft responsibilities and considerations, cruise position/cruise maneuvers/brevity codes, overtorque, formation course rules/local formation areas, Wing awareness/lookout doctrine, down plane procedures, and CRM (inter-aircraft communication, formation maneuvers, Lead change, and formation waveoff).

F4002

Any emergency/limitation, course rules, effects of adverse weather on mission planning, inadvertent IMC at low level, JOG AIR preparation, and checkpoint selection criteria.

CTS REF	MANEUVER	F4002
1	General Knowledge/Procedures	4+
2	Emergency Procedures/System Failures	4+
3	Headwork/Situational Awareness	4+
4	Basic Air Work	4+
6	Formation NATOPS/Mission Brief	4+
8	CRM	4+
9	Cockpit Management	4+
17	Section Takeoffs	4+
75	Crossover	4+
76	Cruise Turns	4+
77	Cruise Climbs and Descents	4+
78	Breakup and Rendezvous	4+
79	Overrun	4+
80	Lead Change	4+
81	Section Cruise	4+
82	Section Landings	4+
93	Section High-Speed Approaches	4+
97	Section Waveoff	4+
105	Error Detection, Analysis, Correction	1
106	Defensive Posturing	1
107	Instructional Technique	1
108	Maneuver Explanation/Demonstration	1
109	Conduct of Flight	1
	Special Syllabus Requirements	1

Block	Media	Title	Events	Hrs	H/X
F41	TH-57C	Combat Cruise Formation	1	2.0	2.0

1. Prerequisite. F4002.

- a. Emphasize CRM during all flights.
- b. Emphasize common student errors; error detection, analysis, and correction; defensive posturing; instructional technique; maneuver explanation/demonstration; and conduct of flight.
- 3. Special Syllabus Requirements. None.
- 4. <u>Discuss Items</u>. Combat cruise; effects of adverse weather on mission planning; inadvertent IMC at low level; JOG AIR preparation; checkpoint selection criteria; and any previous discuss item, aircraft emergency procedure, or limitations.

CTS REF	MANEUVER	F4101
1	General Knowledge/Procedures	4+
2	Emergency Procedures/System Failures	4+
3	Headwork/Situational Awareness	4+
4	Basic Air Work	4+
6	Formation NATOPS/Mission Brief	4+
8	CRM	4+
9	Cockpit Management	4+
83	Combat Cruise Flight	4+
86	Timing	4+
90	Section Low-Level Flight/Navigation	4+
105	Error Detection, Analysis, Correction	1
106	Defensive Posturing	1
107	Instructional Technique	1
108	Maneuver Explanation/Demonstration	1
109	Conduct of Flight	1

Block	Media	Title	Events	Hrs	H/X
F42	TH-57C	Formation Check Ride	1	2.0	2.0

1. Prerequisites

- a. F0290 (Formation Stage Exam).
- b. F4101.

- a. Prepare low-level navigation charts for designated routes.
 - b. Emphasize CRM during all flights.
- c. Emphasize common student errors; error detection, analysis, and correction; defensive posturing; instructional technique; maneuver explanation/demonstration; and conduct of flight.
- 3. Special Syllabus Requirements. None.
- 4. <u>Discuss Items</u>. Common SNA errors in formation flights and any previous discuss item, aircraft emergency procedure, or limitation.

CTS REF	MANEUVER	F4290
1	General Knowledge/Procedures	4+
2	Emergency Procedures/System Failures	4+
3	Headwork/Situational Awareness	4+
4	Basic Air Work	4+
6	Formation NATOPS/Mission Brief	4+
8	CRM	4+
9	Cockpit Management	4+
17	Section Takeoffs	4+
75	Crossover	4+
76	Cruise Turns	4+
77	Cruise Climbs and Descents	4+
78	Breakup and Rendezvous	4+
79	Overrun	4+
80	Lead Change	4+
81	Section Cruise	4+
82	Section Landings	4+
83	Combat Cruise Flight	4+
86	Timing	4+
90	Section Low-Level Flight/Navigation	4+
93	Section High-Speed Approaches	4+
97	Section Waveoff	4+
105	Error Detection, Analysis, Correction	1
106	Defensive Posturing	1
107	Instructional Technique	1
108	Maneuver Explanation/Demonstration	1
109	Conduct of Flight	1

Chapter VIII

Tactical Training

1. <u>Matrices</u>. The following matrix is an overview of the entire Tactical stage. The purpose of this matrix is to provide the IUT and SI the easiest way to track progress, regression, and overall status in relation to the MIF. In addition, there is a single matrix following each block description throughout this chapter.

2. <u>Tactics Stage MIF</u>

	TACTICS STAGE MANEUVER ITEM FILE	
CTS REF	MANEUVER	T4001
1	General Knowledge/Procedures	4+
2	Emergency Procedures/System Failures	4+
3	Headwork/Situational Awareness	4+
4	Basic Air Work	4+
8	CRM	4+
9	Cockpit Management	4+
16	No-Hover Takeoff	4+
18	Transition to Forward Flight	4+
28	Power Checks	4+
31	Confined Area Operations	4+
32	Pinnacle Operations	4+
33	Normal Approach	4+
34	Steep Approach	4+
36	High-Speed Approach	4+
41	No-Hover Landing	4+
45	Power Recovery Autorotations	4+
46	Full Autorotation	4
48	High-Speed/Low-Level Autorotation	4+
50	External Load Operations	4+
62	Quick Stop	4+
105	Error Detection, Analysis, Correction	1
106	Defensive Posturing	1
107	Instructional Technique	1
108	Maneuver Explanation/Demonstration	1
109	Conduct of Flight	1

3. Shipboard/Search and Rescue Stage MIF

Simulator Event
Check Ride Event

SHIPBOARD/SEARCH AND RESCUE STAGE MANEUVER ITEM FILE					
CTS REF	MANEUVER	84001	84190	83001	S4201
1	General Knowledge/Procedures	4+	4+	4+	4+
2	Emergency Procedures/System Failures	4+	4+	4+	4+
3	Headwork/Situational Awareness	4+	4+	4+	4+
4	Basic Air Work	4+	4+	4+	4+
8	CRM	4+	4+	4+	4+
9	Cockpit Management	4+	4+	4+	4+
12	Shipboard Radio Procedures	4+	4+		
87	LLBI				4+
88	Stab-Off LLBI				4+
89	Partial Panel LLBI				4+
91	SAR Patterns/Scenarios			4+	4+
92	Windline Rescue Pattern			4+	4+
94	ELVA			4+	4+
95	Shipboard TACAN/NDB Approach			4+	4+
96	Field Deck Landing Practice (Takeoff/Landing)	4+			
98	Field Deck Landing Practice Waveoff	4+			
99	Response to LSE	4+	4+		
100	Ship Deck Landing Qualification (Takeoff/Landing)		4+		
105	Error Detection, Analysis, Correction	1	1		1
106	Defensive Posturing	1	1		1
107	Instructional Technique	1	1		1
108	Maneuver Explanation/Demonstration	1	1		1
109	Conduct of Flight	1	1		1

4. Night Vision Device Stage MIF

Check Ride Event

NIGHT VISION DEVICE STAGE MANEUVER ITEM FILE				
CTS REF	MANEUVER	V4004	V4190	
1	General Knowledge/Procedures	4+	4+	
2	Emergency Procedures/System Failures	4+	4+	
3	Headwork/Situational Awareness	4+	4+	
4	Basic Air Work	4+	4+	
5	Flight Planning	4+	4+	
7	Ground Operations	4+	4+	
8	CRM	4+	4+	
9	Cockpit Management	4+	4+	
11	Radio Procedures	4+	4+	
13	Vertical Takeoff	4+	4+	
16	No-Hover Takeoff	4+	4+	
18	Transition to Forward Flight	4+	4+	
19	Departure Procedures	4+	4+	
22	Hover	4+	4+	
26	Turn on the Spot/Clearing Turn	4+	4+	
29	Hover Taxi	4+	4+	
33	Normal Approach	4+	4+	
34	Steep Approach	4+	4+	
41	No-Hover Landing	4+	4+	
43	Waveoff (Power On)	4+	4+	
44	Waveoff (Power Off)	4+	4+	
45	Power Recovery Autorotations	4+	4+	
69	Terminal Procedures	4+	4+	
84	VFR Navigation	4+	4+	
101	Vertical Landing	4+	4+	

NIGHT VISION DEVICE STAGE MANEUVER ITEM FILE					
CTS REF	MANEUVER	V4004	V4190		
102	NVD Knowledge	4+	4+		
103	Goggle/De-goggle Procedures	4+	4+		
104	NVD Emergency Procedures	4+	4+		
105	Error Detection, Analysis, Correction		4+		
106	Defensive Posturing		4+		
107	Instructional Technique		4+		
108	Maneuver Explanation/Demonstration		4+		
109	Conduct of Flight		4+		
	Special Syllabus Requirements	1			

Block	Media	Title	Events	Hrs	H/X
T40	TH-57B	Tactics	1	2.0	2.0

1. Prerequisites

- a. C4703.
- b. T0105 (Confined Area Landing and External Load Operations).
 - c. T0106 (Tactical Maneuvers).

- a. Emphasize CRM during all flights.
- b. Fly the T40 block flight in TH-57B model aircraft.
- 3. Special Syllabus Requirements. None.
- 4. <u>Discuss Items</u>. Dynamic rollover; mast bumping; use of radar altimeter; Harold course rules; low-level lookout doctrine; crew coordination; aircrew brief; weight and balance; power checks; procedures/waveoffs/CRM for confined area/pinnacle/and external load operations; torque considerations; airspeed restrictions with doors removed; engine failures at high-speed, low-level; high-speed, low-level autorotation demonstration; power required exceeds power available; vortex ring state; engine failure with external load and common student errors on SNA T40 flights.

CTS REF	MANEUVER	T4001
1	General Knowledge/Procedures	4+
2	Emergency Procedures/System Failures	4+
3	Headwork/Situational Awareness	4+
4	Basic Air Work	4+
8	CRM	4+
9	Cockpit Management	4+
16	No-Hover Takeoff	4+
18	Transition to Forward Flight	4+
28	Power Checks	4+
31	Confined Area Operations	4+
32	Pinnacle Operations	4+
33	Normal Approach	4+
34	Steep Approach	4+
36	High-Speed Approach	4+
41	No-Hover Landing	4+
45	Power Recovery Autorotations	4+
46	Full Autorotation	4
48	High-Speed/Low-Level Autorotation	4+
50	External Load Operations	4+
62	Quick Stop	4+
105	Error Detection, Analysis, Correction	1
106	Defensive Posturing	1
107	Instructional Technique	1
108	Maneuver Explanation/Demonstration	1
109	Conduct of Flight	1

Block	Media	Title	Events	Hrs	H/X
S40	TH-57C	Field Deck Landing Practice	1	0.5	0.5

1. Prerequisite. S0290 (Tactics 'C' Stage Exam).

- a. Schedule S4001 with S4190.
- b. Emphasize CRM during the flight.
- c. Complete field deck landing practice (FDLP) requirements IAW TH-57 NATOPS.
- 3. Special Syllabus Requirements. None.
- 4. <u>Discuss Items</u>. FDLP pattern and airspeeds, LSE signals, shipboard terminology/signals, lost communication procedures, NAVAIR 00-80T-122, HOSTAC, shipboard aviation facilities resume, OLF/HLT course rules, flight leader responsibilities, and CRM FDLP.

CTS REF	MANEUVER	S4001
1	General Knowledge/Procedures	4+
2	Emergency Procedures/System Failures	4+
3	Headwork/Situational Awareness	4+
4	Basic Air Work	4+
8	CRM	4+
9	Cockpit Management	4+
12	Shipboard Radio Procedures	4+
96	Field Deck Landing Practice (Takeoff/Landing)	4+
98	Field Deck Landing Practice Waveoff	4+
99	Response to LSE	4+
105	Error Detection, Analysis, Correction	1
106	Defensive Posturing	1
107	Instructional Technique	1
108	Maneuver Explanation/Demonstration	1
109	Conduct of Flight	1

Block	Media	Title	Events	Hrs	H/X
S41	TH-57C	Ship Deck Landing/ Tactics 'C' Check Ride	1	0.5	0.5

- 1. Prerequisite. S4001.
- 2. Syllabus Notes
 - a. Emphasize CRM during the flight.
 - b. Schedule S4190 with S4001.
- 3. Special Syllabus Requirements. None.
- 4. <u>Discuss Items</u>. Ship's communication, NAVAID frequencies and identification, CHARLIE and DELTA patterns, overhead time, deck spotting, ship's heading (Foxtrot Corpen) and base recovery course (BRC), wind direction and speed, and radio discipline.

CTS REF	MANEUVER	S4190
1	General Knowledge/Procedures	4+
2	Emergency Procedures/System Failures	4+
3	Headwork/Situational Awareness	4+
4	Basic Air Work	4+
8	CRM	4+
9	Cockpit Management	4+
12	Shipboard Radio Procedures	4+
99	Response to LSE	4+
100	Ship Deck Landing Qualification (Takeoff/Landing)	4+
105	Error Detection, Analysis, Correction	1
106	Defensive Posturing	1
107	Instructional Technique	1
108	Maneuver Explanation/Demonstration	1
109	Conduct of Flight	1

Block	Media	Title	Events	Hrs	H/X
S30	2B42A	Shipboard Operations	1	1.3	1.3

1. Prerequisite. S0101-04 (Shipboard Operations/SAR).

2. Syllabus Notes

- a. IUTs will fly up to two TACAN or NDB Shipboard Instrument Approaches (CV, LHA/LHD, or Air-Capable Ships), one ELVA, and two SAR patterns (Expanding Square, Creeping Line, or Sector Search) with the Windline Rescue Pattern.
 - b. S3001 requires a visual simulator.
- 3. Special Syllabus Requirements. None.
- 4. <u>Discuss Items</u>. Shipboard terminology, SAR patterns, Windline Rescue pattern, low-level scan using radar altimeter, shipboard aviation facilities resume, BRC/wind direction and speed, and radio discipline.

CTS REF	MANEUVER	S3001
1	General Knowledge/Procedures	4+
2	Emergency Procedures/System Failures	4+
3	Headwork/Situational Awareness	4+
4	Basic Air Work	4+
8	CRM	4+
9	Cockpit Management	4+
91	SAR Patterns/Scenarios	4+
92	Windline Rescue Pattern	4+
94	ELVA	4+
95	Shipboard TACAN/NDB Approach	4+

Block	Media	Title	Events	Hrs	H/X
S42	TH-57C	Shipboard Operations/ Search and Rescue	1	1.5	1.5

1. Prerequisite. S3001.

- a. Emphasize CRM during the flight.
- b. Emphasize error detection, analysis, and correction; defensive posturing; instructional technique; maneuver explanation/demonstration; and conduct of flight.
- 3. Special Syllabus Requirements. None.
- 4. <u>Discuss Items</u>. Ditching, shipboard approaches, lost plane procedures, stab/force trim failure at low altitude, use of GPS during SAR, flight in restricted visibility over water, radar altimeter failure, inadvertent IMC at low level over water, ELVA approach, SAR patterns, SAR TACAID, and organization of SNA low-level BI flights.

CTS REF	MANEUVER	S4201
1	General Knowledge/Procedures	4+
2	Emergency Procedures/System Failures	4+
3	Headwork/Situational Awareness	4+
4	Basic Air Work	4+
8	CRM	4+
9	Cockpit Management	4+
87	LLBI	4+
88	Stab-Off LLBI	4+
89	Partial Panel LLBI	4+
91	SAR Patterns/Scenarios	4+
92	Windline Rescue Pattern	4+
94	ELVA	4+
95	Shipboard TACAN/NDB Approach	4+
105	Error Detection, Analysis, Correction	1
106	Defensive Posturing	1
107	Instructional Technique	1
108	Maneuver Explanation/Demonstration	1
109	Conduct of Flight	1

Block	Media	Title	Events	Hrs	H/X
V40	TH-57C	Night Vision Device Flight	4	7.2	1.8

1. Prerequisite. V0102 (NVD Lab).

2. Syllabus Notes

- a. Instructor pilots shall have logged a minimum of 100 NVD hours prior to undergoing the NVD upgrade. No differentiation will be made between pilot-in-command NVD time, copilot NVD time, high-light/low-light level NVD time, or fleet versus training command NVD time. This requirement may be waived on a case-by-case basis by the commanding officer for those instructor pilots, with less than the required hours, who demonstrate advanced ability.
- b. This block is broken down into two sections, each consisting of two flights. The first two flights should concentrate on basic familiarization maneuvers using NVDs. The second two flights should concentrate on navigation routes and procedures while using NVDs.
- c. At the end of the block, the total hours shall equal no less than 7.2 hours NVD time.
- d. The V4001 and V4002 must be flown separately and may not be combined.
 - e. Simulated emergencies will not be practiced on V4001.
 - f. Navigation route will not be flown on V4001 or V4002.

3. Special Syllabus Requirements

V4002

Simulated emergencies, power recovery autorotations (90-degree entry), and no-hover takeoffs will be introduced.

4. Discuss Items

V4001

Preflight NVDs, dark adaptation, light-level chart, light effects, lighting phenomenon, scan pattern, CRM (pilot and copilot duties), interior and exterior lighting, NVD battery failure, NVD tube failure, goggle/de-goggle procedures, and low work and scan.

V4002

Emergency procedures utilizing NVDs, capabilities of NVDs, closure rates, depth perception, and engine failure at night.

V4003

Inadvertent IMC, emergencies at low altitude at night, light-level chart, sun/moon position chart, map interpretation, low-level hazard in flight, and navigation utilizing NVDs.

V4004

Any previously discussed item and tactical application of NVDs (Marine Corps/Navy).

5. Block MIF

CTS REF	MANEUVER	V4004
1	General Knowledge/Procedures	4+
2	Emergency Procedures/System Failures	4+
3	Headwork/Situational Awareness	4+
4	Basic Air Work	4+
5	Flight Planning	4+
7	Ground Operations	4+
8	CRM	4+
9	Cockpit Management	4+
11	Radio Procedures	4+
13	Vertical Takeoff	4+
16	No-Hover Takeoff	4+
18	Transition to Forward Flight	4+
19	Departure Procedures	4+
22	Hover	4+
26	Turn on the Spot/Clearing Turn	
29	Hover Taxi	
33	Normal Approach	
34	Steep Approach	4+
41	No-Hover Landing	4+
43	Waveoff (Power On)	4+
44	Waveoff (Power Off)	4+
45	Power Recovery Autorotations	4+
69	Terminal Procedures	4+
84	VFR Navigation	4+
101	Vertical Landing	4+
102	NVD Knowledge	4+
103	Goggle/De-goggle Procedures	4+
104	NVD Emergency Procedures	4+
	Special Syllabus Requirements	1

Block	Media	Title	Events	Hrs	H/X
V41	TH-57C	Night Vision Device Check Ride	1	2.0	2.0

1. Prerequisites

- a. V4004.
- b. V0290 (NVD Stage Exam).
- 2. <u>Syllabus Note</u>. Must log a minimum of 1.8 NVD hours on this flight.
- 3. Special Syllabus Requirements. None.
- 4. Discuss Items. Any previously discussed item.

5. Block MIF

CTS REF	MANEUVER	V4190
1	General Knowledge/Procedures	4+
2	Emergency Procedures/System Failures	4+
3	Headwork/Situational Awareness	4+
4	Basic Air Work	4+
5	Flight Planning	4+
7	Ground Operations	4+
8	CRM	4+
9	Cockpit Management	4+
11	Radio Procedures	4+
13	Vertical Takeoff	4+
16	No-Hover Takeoff	4+
18	Transition to Forward Flight	4+
19	Departure Procedures	4+
22	Hover	4+
26	Turn on the Spot/Clearing Turn	4+

MIF continued on next page.

CNATRAINST 1542.91H 8 SEP 09

CTS REF	MANEUVER	
29	Hover Taxi	4+
33	Normal Approach	4+
34	Steep Approach	4+
41	No-Hover Landing	4+
43	Waveoff (Power On)	4+
44	Waveoff (Power Off)	4+
45	Power Recovery Autorotations	4+
69	Terminal Procedures	
84	VFR Navigation	
101	Vertical Landing	4+
102	NVD Knowledge	4+
103	Goggle/De-goggle Procedures	4+
104	NVD Emergency Procedures	4+
105	Error Detection, Analysis, Correction	4+
106	Defensive Posturing	
107	Instructional Technique	4+
108	Maneuver Explanation/Demonstration	4+
109	Conduct of Flight	4+

BLANK PAGE

Chapter IX

Course Training Standards

1. <u>Purpose</u>. These standards outline the tasks and proficiency required of IUTs during the initial and upgrade training.

2. IUT Duties and Responsibilities

- a. Plan the mission.
- b. Ensure the aircraft is preflighted, inspected, and equipped for the assigned mission.
- c. Operate the aircraft to accomplish the mission using sound judgment and airmanship.

3. General Standards

- a. Achieve training standards for VMC maneuvers in conjunction with visual clearing.
- b. Unless otherwise specified, use **BAW** standards for all items with altitude, airspeed, or heading parameters.
 - c. "Standard" equates to good (G/4).
- d. Aircraft control must be smooth and positive. Performance may be within CTS and still not warrant a grade of **good** if control inputs are delayed, erratic, imprecise, or inappropriate. Slight deviations in establishing or maintaining the proper or desired aircraft attitude or position may occur during the maneuver being performed.
- e. Momentary deviations outside CTS that do not compromise flight safety are acceptable if subsequent corrections are timely.
- f. Procedural knowledge and application must comply with applicable directives and allow efficient mission accomplishment. If individual tasks require pre-mission planning, the standards from **Mission Planning** apply.
- 4. <u>Execution</u>. The MIF regulates IUT progression to meet required standards prior to phase completion. Standardization

Instructors shall evaluate IUT performance against these standards.

5. <u>Job Tasks</u>. Specific performance and standards required are described as follows:

BEHAVIOR STATEMENT	STANDARDS
GRADED ITEM	
• A brief description of the behavior, required action, and/or conditions.	• The specific standards for the action. May be read as "The IUT"

6. <u>Graded Items</u>. The MIF for specific graded items varies for each stage. Several items are graded on all complete syllabus events. The standards for these universally graded items are listed first.

7. <u>Course Training Standards</u>

BEHAVIOR STATEMENT	STANDARDS
1. General Knowledge/Prod	cedures
 Maintain working knowledge of all appropriate flight training instructions and directives. 	• Recites, discusses, and/or performs all applicable items essential to the operation of the aircraft.
2. Emergency Procedures/S	System Failures
 Maintain in-depth knowledge of NATOPS and appropriate directives. Begin with the introduction of the emergency by the SI. End when SI announces simulation complete. 	 Maintains positive control of the aircraft. Properly identifies the simulated emergency or system failure, and calls for the appropriate procedure. Executes/directs MEMORY items in proper order and in a timely manner. Calls for appropriate checklist following execution of MEMORY items or when no MEMORY items apply. Applies appropriate landing criteria for simulation.
3. Headwork/Situational A	Awareness
• Comply with the FTI and NATOPS while maintaining situational awareness sufficient for flight safety.	 Understands instructions, demonstrations, and explanations. Foresees and avoids possible difficulties. Remains alert and spatially oriented.
4. Basic Air Work	
• Establish and maintain desired altitude, airspeed, and heading during flight.	 Maintains aircraft in balanced flight and within 100 feet, 10 KIAS, 10° of heading. Appropriately uses power, attitude, and trim. Levels off within 100 feet of desired altitude. Accomplishes within ±10 seconds of correct time as applicable.

BEHAVIOR STATEMENT	STANDARDS	
5. Flight Planning		
• Complete appropriate items required for specific flight prior to scheduled brief time.	 Plans the flight in a timely manner utilizing real time weather and all appropriate FLIP publications to meet all FTI/flight requirements. Acquires a current weather brief for route of flight. Plans and prepares a DD 175 IAW current GP publication and jet log IAW INAV class standards and/or Instrument Ground School. Ensures that flight plan meets all IFR OPNAV requirements. Screens all NOTAMS for the route of flight. Completes Weight and Balance and verifies within limits. 	
6. Formation NATOPS/Mission Brief		
 Present modified NATOPS/mission brief concerning multiplane operations. 	• Executes procedures IAW current FTI with minimal errors.	

BEHAVIOR STATEMENT	STANDARDS
7. Ground Operations	
 Begin when departing flight planning room or base operations for the aircraft. End when transitioning to forward flight. Begin again when aircraft clears the runway and continue until transitioning to forward flight for a subsequent takeoff or when the aircrew is clear of the aircraft and postflight duties are complete. 	 Complies with OPNAVINST 3710.7U, NATOPS, FTI, RWOP, Squadron SOP, and training directives. Determines aircraft status. Properly preflights and starts the aircraft. Properly operates aircraft systems on ground. Ensures clearance of line personnel, ground equipment, and other aircraft using appropriate signals. Taxies aircraft at speeds commensurate with safety based on location, weather conditions, and pilot skills. Maintains taxiway boundaries (including hold short) and gives way to other aircraft as appropriate. Properly shuts down the aircraft, postflights, and secures the aircraft.

BEHAVIOR STATEMENT	STANDARDS
8. Crew Resource Manageme	ent
 Decision Making. Assertiveness. Mission Analysis. Communications. Leadership. Adaptability. Situational Awareness. 	 Gathers available data before arriving at final decision, clearly states decisions to the crew, and provides rationale for decisions. Displays assertive behavior when necessary and accepts assertive behavior from other crewmembers. Assesses requirements, risks, and makes decisions; identifies probable contingencies and alternatives. Ensures effective communication. Recognizes and eliminates hazardous attitudes in self and other crewmembers, and resolves conflict in a positive manner. Provides positive leadership to the crew, and encourages crew participation in the decision making process. Adapts to meet new situational demands. Demonstrates the ability to maintain awareness of what is happening on the ground, in the air, and with other crewmembers; copes with any subsequent mission impact as a result of these happenings. As a copilot, performs duties IAW NATOPS, FTI, and checklist. Performs all duties in a timely manner.

BEHAVIOR STATEMENT	STANDARDS	
9. Cockpit Management		
 Prioritize and manage crew tasks during mission profile. Ensure complete checklist discipline and the following of all standard operating procedures. 	 Correctly prioritizes multiple tasks, and uses all available resources to manage workload. Accomplishes all required normal and emergency checklists for each phase of flight, and completes checklists in a timely manner with all items addressed. 	
10. Blindfold Cockpit Che	eck	
• Conduct in CPTs and the simulator as a cockpit orientation drill.	 Without aid of visual cues, IUT is expected to positively identify all items in the cockpit requested by the SI. 	
11. Radio Procedures		
Perform verbal communications during mission profile.	 Uses precise, properly formatted radio calls with standard terminology. Acknowledges all communications. Understands and prioritizes transmissions in a multiple communications environment. Asks for and provides clarification when necessary. 	
12. Shipboard Radio Proce	edures	
• Perform normal shipboard communication procedures.	• Executes procedures IAW current FTI.	
13. Vertical Takeoff		
 Begin when adding power for takeoff. End when aircraft is safely established in a hover. 	 Executes maneuver IAW NATOPS and FTI. Ascends at a rate commensurate with conditions and skill. 	

BEHAVIOR STATEMENT	STANDARDS	
14. Simulated Engine Fail	lure on Takeoff	
 Begin during a normal transition to forward flight when aircraft is at minimum 50 feet AGL and in position for a safe landing on the runway or otherwise suitable landing site. End with either a full or power recovery autorotation. 	 Clears intended point of landing, checks windspeed and direction, and ensures crew is set for maneuver. Executes maneuver IAW FTI. 	
15. Instrument Takeoff		
 Begin when increasing power for takeoff. End when aircraft is safely airborne, and climb power and airspeed are established. 	 Checks aircraft performance and executes procedures IAW NATOPS and FTI. Maintains takeoff torque ±5 percent. Smoothly accelerates to appropriate climb speed. Climbs at 70 KIAS ±5 knots. 	
16. No-Hover Takeoff		
• Transition to forward flight while avoiding environmental hazards.	• Executes procedures IAW FTI.	
17. Section Takeoffs		
 Begin from takeoff. End on arrival at initial cruising altitude or commencement of next maneuver. 	 Executes procedures IAW current FTI. Wing maintains step-up +10/-5 feet through initial climb. Lead maintains normal takeoff parameters. 	

BEHAVIOR STATEMENT	STANDARDS
18. Transition to Forward	d Flight
 Begin with forward cyclic input. End when established on desired altitude and airspeed. 	 Checks aircraft performance prior to commencing transition. Clears aircraft prior to commencing transition. Considers wind direction and speed prior to transition. Executes maneuver IAW NATOPS and FTI.
19. Departure Procedures	
 Begin when climb is established. End when established on desired altitude with desired heading and airspeed or instrument departure is complete. 	• Complies with ATC/DP/flight plan clearance or VFR course rules, as appropriate.
20. Course Rules	
Begin from takeoff.End when flight event is complete.	• Executes procedures IAW RWOP.
21. Enroute/Fuel Procedu	ces
 Begin when established at assigned altitude. End with initial power reduction for descent into terminal environment or entering holding. 	 Updates/validates planned time and fuel computations as required to safely and efficiently accomplish the mission IAW FAR, NATOPS, and OPNAVINST 3710.7U. Effectively uses ATC, FSS, PMSV, and ATIS as required. Maintains course orientation and alignment with minor deviations (if VFR). Maintains course centerline between all NAVAIDs and fixes with minor deviations (if IFR). Effectively plans for next phase, i.e., terminal environment.

BEHAVIOR STATEMENT	STANDARDS
22. Hover	
Begin when established over desired spot.	 Checks power required IAW NATOPS. Maintains 5 feet ±1 foot of skid height. Maintains heading ±10°. Maintains aircraft position directly over desired location. Maintains situational awareness.
23. Simulated Loss of Ta:	il Rotor Thrust in a Hover
 Begin with pedal application. End when aircraft has landed and collective is full down. 	• Executes maneuver IAW NATOPS and FTI.
24. Simulated Fixed Pitch	n Tail Rotor Malfunction in a Hover
 Begin with pedal application. End when aircraft has landed and collective is full down. 	• Executes maneuver IAW NATOPS and FTI.
25. Simulated Fixed Pitch	n Tail Rotor Malfunction in Flight
 Begin while in the crosswind/downwind. End in a hover taxi (for demo) or when aircraft is landed and collective is full down. 	• Executes maneuver IAW NATOPS and FTI.
26. Turn on the Spot/Clearing Turn	
 Begin with pedal application to affect rate of turn. End when stabilized on desired heading. 	 Considers wind direction and speed prior to commencing turn. Executes maneuver IAW NATOPS and FTI. Maintains constant rate of turn. Maintains skid height ±2 feet.

BEHAVIOR STATEMENT	STANDARDS
27. Low Work	
• Governs the handling of the aircraft under conditions in close proximity to the ground when not specifically covered by another CTS.	 Operates the aircraft IAW OPNAVINST 3710.7U, NATOPS, CTW-5 and squadron SOP, FTI, FLIP, and NOTAMS. Aircraft control is smooth and positive. Hover and hover taxi at altitude of 5 feet ±2 feet, heading ±10°, alignment ±3 feet of aircraft centerline and speed commensurate with safety and skills. Vertical takeoff and landing: Ascends and descends at rate commensurate with safety and skills. Turns/clearing turns/turns on the spot: Rates of turn are consistent and commensurate with safety, skills, and ambient conditions.
28. Power Checks	
 Begin in a hover. End in a hover or in transition-to-forward flight. 	 Calculates expected power requirements prior to flight. Rechecks power expectation for current observed ambient conditions and load. Checks actual power requirement. Utilizes aircrew for greater situational awareness.

BEHAVIOR STATEMENT	STANDARDS
29. Hover Taxi	
 Begin from a hover with cyclic displacement. End when established in a hover or transition-to-forward flight. 	 Considers wind direction and speed prior to commencing taxi. Executes maneuver IAW NATOPS and FTI. Maintains skid height ±2 feet, heading ±10°, alignment ±3 feet of aircraft centerline and safe speed. Smoothly stops in a hover over desired spot or accelerates into a transition-to-forward flight.
30. Maximum Load Takeoff	
 Begin in a hover when checking N_g power for simulated maximum allowable power. End when established in transition-to-forward flight after obtaining 40 KIAS at or below 20 feet. 	 Clears area before takeoff. Considers wind direction and speed prior to transition. Executes maneuver IAW NATOPS and FTI. After completion of FTI procedures, intercepts normal transition-to-forward flight profile, and parameters.
31. Confined Area Operati	Lons
 Takeoff begins from a hover in the confined area. Takeoff ends when established in a normal climb. Landing begins when aircraft is in position for a safe landing in the landing area. Landing ends when established in a hover. 	 Executes maneuver IAW NATOPS and FTI. Utilizes aircrew for greater situational awareness.

BEHAVIOR STATEMENT	STANDARDS
32. Pinnacle Operations	
 Takeoff begins from a hover on the pinnacle area. Takeoff ends when established in a normal climb. Approach begins when aircraft is in position for a safe landing in the landing area. Approach ends transitioning to a hover or no hover landing. 	 Executes maneuver IAW NATOPS and FTI. Utilizes aircrew for greater situational awareness.
33. Normal Approach	
 Begin with initial power reduction at 500 feet AGL at 70 KIAS. End when stable in a hover or transitioning to affect a no-hover or sliding landing. 	 Executes maneuver IAW NATOPS and FTI. Maintains desired profile ±50 feet, ±10 KIAS, and 10-20° glideslope. Executes profile with minimal corrections to power and near constant angle of bank in turns and glideslope on final.
34. Steep Approach	
 Begin with initial power reduction at 500 feet AGL at 70 KIAS. End when stable in a hover or transitioning to affect a landing. 	 Executes maneuver IAW NATOPS and FTI. Maintains desired profile ±50 feet, ±10 KIAS, and 25-45 glideslope. Executes profile with minimal corrections to power and near constant angle of bank in turns and glideslope on final.

BEHAVIOR STATEMENT	STANDARDS
35. Hydraulic Boost Off	Approach
 Begin when hydraulic system is secured. End when the aircraft is safely landed and collective is full down or SNA profile option. 	 Executes maneuver IAW NATOPS and FTI to effect an approach with a shallow approach angle. Lands the aircraft on an improved surface with positive control. ▶ Sliding landing is recommended but not required. ▶ (SNA profile option) Identifies safe landing speed and stabilizes in a hover taxi.
36. High-Speed Approach	
 Begin when accelerating from normal pattern downwind to 100 KIAS. End in a hover or no- hover landing. 	• Executes maneuver IAW NATOPS and FTI.
37. 360-Degree Overhead	Approach
 Begin at 200 feet AGL and 80 KIAS over the intended point of landing. End in a hover or no-hover landing. 	• Executes maneuver IAW NATOPS and FTI.
38. 180-Degree Offset A	pproach
• Tactical approach utilizing key terrain feature prior to entry from 180° position. 39. 90-Degree Offset Approach	Executes procedures IAW current FTI. Maintains altitude ±25 feet and airspeed ±10 KIAS. Droach
3 11	• Executes procedures IAW current
• Tactical approach utilizing key terrain feature prior to entry from 90° position.	• Executes procedures TAW current FTI. • Maintains altitude ±25 feet and airspeed ±10 KIAS.

BEHAVIOR STATEMENT	STANDARDS
40. Sliding Landing	
 Begin when on final approach. End when stopped and collective is fully down. 	 Executes maneuver IAW NATOPS and FTI. Lands with groundspeed commensurate with power available, landing surface, and atmospheric conditions. Touches down with skids in a level attitude, aligned with direction of travel.
41. No-Hover Landing	
 Begin when on final approach. End when stopped and collective is full down. 	 Executes maneuver IAW NATOPS and FTI. Lands aircraft with little to no forward movement and not vertically from a hover. Touches down with skids in a level attitude.
42. Stab-Off Flight	
 Begin when automatic flight control system is secured. End at landing or when AFCS is engaged. 	 Complies with NATOPS and FTI procedures. Maintains ±15° from assigned heading while partial panel in simulated instrument conditions. Can terminate in either a vertical landing or a no-hover landing.
43. Waveoff (Power On)	
 Begin when called for by Tower or SI, or announced by PAC. End when stable at desired altitude, heading, and airspeed. 	 Executes maneuver IAW NATOPS, RWOP, and FTI. Adds power smoothly without exceeding continuous operation limitations.

BEHAVIOR STATEMENT	STANDARDS
44. Waveoff (Power Off)	
 Begin when called for by Tower or SI, or announced by PAC. End when stable at desired altitude, heading, and airspeed. 	 Executes maneuver IAW NATOPS, RWOP, and FTI. Adds power smoothly without exceeding continuous operation limitations.
45. Power Recovery Autor	otations
 Begin at 600 feet AGL and in position for a safe landing on the runway or otherwise suitable landing site. End in a hover taxi. 	 Clears intended point of landing, checks windspeed and direction, and ensures crew is set prior to initiating maneuver. Executes maneuver IAW NATOPS and FTI.
46. Full Autorotation	
 Begin at 600 feet AGL and in position for a safe landing on the runway or otherwise suitable landing site. End when aircraft is stopped and collective is full down. 	 Clears intended point of landing, checks windspeed and direction, and ensures crew is set prior to initiating maneuver. Executes maneuver IAW NATOPS and FTI.
47. Maximum Glide Autoro	tation
 Begin when in position for a safe landing on the runway or otherwise suitable landing site. End with either a full or power recovery autorotation. 	 Clears intended point of landing, checks windspeed and direction, and ensures crew is set for maneuver. Executes maneuver IAW NATOPS and FTI.

BEHAVIOR STATEMENT	STANDARDS
48. High-Speed Low-Level	Autorotation
 Begin at 100 feet AGL, 100 KIAS, and in position for a safe landing on the runway or otherwise suitable landing site. End with either a full or power recovery autorotation. 	 Clears intended point of landing, checks windspeed and direction, and ensures crew is set for maneuver. Executes maneuver IAW NATOPS and FTI.
49. Low RPM Recovery	
 Begin at bottom of autorotation between 15-20 feet. End in either a 5-foot, 5-10 knot hover taxi or when aircraft has landed and collective is full down. 	• Executes maneuver IAW NATOPS and FTI.
50. External Load Operat	ions
 Begin with the attachment of an external load. End when load is placed and released on intended point of delivery. 	 Executes maneuver IAW NATOPS and FTI. Utilizes aircrew for greater situational awareness.
51. Square Patterns	
 Begin with aircraft in a hover at the starting point. End after one full transition around the square. 	 Considers wind direction and speed prior to commencing. Executes maneuver IAW FTI. Maintains skid height ±2 feet, heading ±10°, and alignment ±3 feet of centerline of the aircraft.

BEHAVIOR STATEMENT	STANDARDS	
52. Simulated Engine Fair	lure at Altitude	
 Begin with the introduction of the engine failure by the SI. End when SI calls for waveoff or with a power recovery autorotation (at the site). 	 Maintains positive control of the aircraft. Executes maneuver IAW NATOPS and FTI. 	
53. Simulated Engine Fair	lure in a Hover (Hover Cut Gun)	
 Begin when the SI rotates the twist grip to flight idle. End when the aircraft is safely on deck and collective is full down. 	 SI ensures aircraft is in a stable 5-foot hover into the wind and over a suitable landing surface. Executes maneuver IAW NATOPS and FTI. Lands with no drift and skids level. 	
54. Simulated Engine Fail	lure in a Hover Taxi (Taxi Cut Gun)	
 Begin when SI rotates the twist grip to flight idle. End when the aircraft is safely on deck and collective is full down. 	 SI ensures aircraft is in a stable 5-foot/5-knot forward hover taxi into the wind and over suitable landing surface. Executes maneuver IAW NATOPS and FTI. Lands with no lateral drift and skids aligned with direction of travel. 	
55. Quick Stop From a Ho	55. Quick Stop From a Hover	
 Begin when transitioning from a hover. End when reestablished on normal climb parameters. 	 Executes maneuver IAW NATOPS and FTI. Maintains altitude -10/+15 feet. Maintains desired ground track. 	

BEHAVIOR STATEMENT	STANDARDS
56. Level Speed Change	
 Begin with initial power change or turn. End when aircraft is stabilized in straight-and-level flight in position for the next maneuver. 	 Executes all maneuvers IAW NATOPS and FTI. Maintains ±75 feet. Maintains ±5°.
57. Level Speed Change/Co	ontact
 Begin when established at assigned altitude, heading, and airspeed. End with return to that airspeed and heading. 	 Clears area before commencing. Executes maneuver IAW FTI. Maintains ±50 feet and ±10° of heading.
58. Vertical S-1 Pattern	
 Begin with initial power change or turn. End when aircraft is stabilized in straight-and-level flight in position for the next maneuver. 	 Executes all maneuvers IAW NATOPS and FTI. Maintains VSI at 500 FPM ±200 FPM. Completes maneuver ±5 KIAS, ±75 feet and ±5°.
59. Turn Pattern	
 Begin with initial power change or turn. End when aircraft is stabilized in straight-and-level flight in position for the next maneuver. 	 Executes all maneuvers IAW NATOPS and FTI. Maintains ±5° angle of bank, ±75 feet, and rolls out ±5° from desired heading.
60. Turn Pattern/Contact	
 Begin when established at assigned altitude, heading, and airspeed. End with return to that heading. 	Clears area before commencing.Executes maneuver IAW FTI.

BEHAVIOR STATEMENT	STANDARDS
61. Oscar Pattern	
 Begin with initial power change or turn. End when aircraft is stabilized in straight-and-level flight in position for the next maneuver. 	 Executes all maneuvers IAW NATOPS and FTI. Maintains VSI at 500 FPM ±200 FPM. Makes smooth inputs and timely corrections in relation to standard rate turns. Completes maneuver ±10 KIAS, ±75 feet, and ±15° heading.
62. Quick Stop	
 Begin when accelerating from normal pattern downwind to 100 KIAS. End when established in a normal climb. 	• Executes maneuver IAW NATOPS and FTI.
63. Unusual Attitude Reco	overy
 Begin when unusual attitude is recognized. End when aircraft is stable on recovery airspeed, altitude, and heading. 	 Recovers aircraft IAW FTI. Recognizes deviations from normal parameters. Maintains smooth and positive aircraft control.
64. Instrument Autorotat:	ion
 Begin when twist grip is reduced to flight idle. End when at recovery altitude at maneuvering airspeed. 	 Completes maneuver IAW FTI and NATOPS. Maintains airspeed IAW FTI ±10 knots. Recovers at ±50 feet of FTI requirements.
65. Magnetic Compass Turr	ns
• Apply during all failed directional gyro scenarios.	 Executes procedures IAW current FTI. Constantly updates headings and air work.

BEHAVIOR STATEMENT	STANDARDS	
66. Partial Panel Air Work		
• Governs the handling of the aircraft under partial panel conditions.	 Operates the aircraft IAW NATOPS Manual and FTI. Maintains: Smooth and positive aircraft control. ±15° of assigned heading. ±150 feet of assigned altitude. ±15 knots of assigned/briefed airspeed. Does not exceed standard rate turns. 	
67. Radial/Bearing Interd	cepts	
 Begin when given an assigned radial/bearing by the SI. End once established on that radial/bearing. 	• Executes procedure and intercepts assigned radial/bearing IAW the FTI.	
68. TACAN Point-to-Point	Navigation	
• Navigation from one TACAN fix to another TACAN fix.	 Has a general understanding of TACAN capabilities and procedures. Demonstrates the ability to navigate IAW the FTI to an assigned TACAN/VORTAC fix within ±5 radials and ±0.5 DME concurrently. 	

BEHAVIOR STATEMENT	STANDARDS	
69. Terminal Procedures		
 IFR: Begin when departing the MDA or DH on a visual glidepath to the landing environment. End with commencement of ground operations. VFR: Begin at termination of VFR navigation. End with commencement of ground operations. 	 Establishes proper communication and complies with appropriate ATC in a timely manner. Once VMC, maintains a safe visual glidepath to the landing environment, allowing for safe visual maneuvering to a landing. Follows visual approach guidance as appropriate, i.e., VASI, PAPI, etc. If VASI/PAPI does not apply, then helicopter maintains a safe profile to either the runway threshold or short final for an appropriate helipad. 	
70. Non-Precision Approac	ch	
 Begin when established on a published portion of approach or cleared for the approach, or on radar vectors to final. End at transition to landing environment or applying power to execute a missed approach/climbout. 	 Performs IAW the FTI/INAV procedures and the applicable FAR/AIM. FAF to MAP: Begins timing within ±5 seconds if appropriate, ±5 KIAS of approach airspeed, final approach course (FAC) ±5° and/or ±¾ deflection (±3 dot width). Arrives at the MDA prior to MAP in a safe position to make a normal visual descent to land. Maintains MDA +50/-0 feet. Executes the missed approach procedure when applicable for the intended runway. NDB final approach: Maintains ±10° bearing. ASR approach: Does not exceed "well left/right of course" and complies with the controller's instructions in a timely manner. GPS approach: Executes IAW current FTI. 	

BEHAVIOR STATEMENT	EMENT STANDARDS	
71. Precision Approach		
 Begin when established on a published portion of approach or cleared for the approach, or on radar vectors to final. End at transition to landing environment or applying power to execute a missed approach/climbout. 	 Performs IAW the FTI/INAV procedures and the applicable FAR/AIM. ILS final: Maintains within deflection (±3 dot width) of localizer and glideslope; maintains airspeed ±10 KIAS. PAR approach: Does not exceed "well above/below glidepath" or "well left/right of course" and complies with the controller's instructions in a timely manner. Immediately initiates the missed approach procedure at DH, if applicable. 	
72. Failed Directional Gy	yro Approaches	
 Begin when established on a published portion of approach or cleared for the approach, or on radar vectors to final. End at transition to landing environment or applying power to execute a missed approach/climbout. IP initiates the failed directional gyro situation by pulling the HSI circuit breaker. 	 Executes the maneuver IAW current FTI and NATOPS procedures in a timely manner. TACAN/VOR failed card: IAF to MAP, begins timing within ±5 seconds if appropriate, ±10 KIAS of approach airspeed, FAC ±5° and/or ±¾ deflection (±3 dot width). Arrives at the MDA prior to MAP in a safe position to make a normal visual descent to land. Maintains MDA +100/-0 feet. Executes the missed approach procedure when applicable for the intended runway. Radar Approaches: Does not exceed "well left/right of course" and complies with the controller's instructions in a timely manner. Does not exceed full SRT or half SRT as appropriate for the segment of the approach. 	

BEHAVIOR STATEMENT	STANDARDS		
73. Holding			
 Begin when crossing the holding fix. End when departing the holding pattern for a subsequent fix or the approach. 	 Enters and maintains holding IAW the FTI/INAV procedures and the applicable FAR/AIM. While in holding, plans ahead for follow-on navigation. 		
74. Missed Approach			
• Execute procedures when aircraft arrives at the DH or the MAP, and power is added to execute either published missed approach instructions or to comply with ATC instructions.	 Accomplishes IAW FTI and NATOPS. Complies with FLIP missed approach procedures or climbout instructions, as appropriate. Requests, if appropriate, ATC clearance to an alternate airport or a new clearance limit. 		
75. Crossover			
• Begin when Wing moves from the normal cruise position on one side of Lead to the normal cruise position on the other side.	 Executes procedures IAW current FTI and NATOPS. Lead maintains stable platform. Wing maintains step-up +10/-5 feet. 		
76. Cruise Turns			
• Begin when Wing maneuvers about Lead using radius of turn to maintain cruise position in a turn without adjusting power.	 Executes procedures IAW current FTI. Lead maintains AOB ±5°. Wing: 3-6 rotor diameters, +10 feet step-up and ±10° of bearing. 		
77. Cruise Climbs and Descents			
Begin when flight climbs and descends in cruise formation.	 Executes procedures IAW current FTI. Lead maintains 500 FPM climb/ descent ±100 FPM and ±5 KIAS. Wing maintains step-up +10 feet and ±10° of bearing. 		

BEHAVIOR STATEMENT	STANDARDS		
78. Breakup and Rendezvous			
 Begin when flight separates. End when flight returns to section cruise formation. 	 Executes procedures IAW current FTI. Maintains ±5° AOB. Wing maintains step-up and avoids ±10° of bearing. 		
79. Overrun			
 Begin when Wing maneuvers to discontinue join-up due to excessive closure rate. End with Wing stabilized in section cruise. 	 Wing recognizes requirement for overrun in time to safely execute procedures IAW the current FTI. 		
80. Lead Change			
• Transfer control of the formation from Lead to Wing.	• Executes procedures IAW current FTI and NATOPS.		
81. Section Cruise			
• Allow aircraft to fly in close proximity to one another safely.	 Executes procedures IAW current FTI. Lead maintains altitude ±50 feet. Wing maintains ±10° of bearing. 		
82. Section Landings			
• Perform landing in close formation.	 Executes procedures IAW current FTI. Lead maintains normal approach profile IAW CTS. Wing maintains ±10° of bearing. 		
83. Combat Cruise Flight			
 Allow maximum flight flexibility and maneuverability while retaining control and flight discipline. 	• Executes procedures IAW current FTI.		

BEHAVIOR STATEMENT	STANDARDS
84. VFR Navigation	
 Begin at start of visual navigation route. End with terminal procedures. 	 Accomplishes mission IAW FTI and FAR/AIM. Arrives at brief with a neat and properly prepared sectional and all required documents per FTI and VNAV binders. Demonstrates a working knowledge of chart depictions and airspace limitations and rules. Executes proper entry into uncontrolled tower pattern IAW FAR/AIM (if applicable). Makes appropriate course corrections to maneuver the aircraft to checkpoints and recovery airfield. Proactive in navigation and leg timing.
	• Executes procedures IAW current
• Navigate at low level with appropriate charts.	FTI. • Positively identifies chart information in conjunction with terrain.
86. Timing	
Begin at first checkpoint on route.End at last checkpoint on route.	• Executes procedures IAW current FTI.
87. Low-Level Basic Instr	uments
• Execute basic instrument procedures while at low level. 88. Stab-Off LLBI	 Executes procedures IAW current FTI. Maintains altitude ±50 feet.
• Execute basic instrument procedures under diminished stabilization.	 Executes procedures IAW current FTI. Maintains altitude ±50 feet.

BEHAVIOR STATEMENT STANDARDS			
89. Partial Panel LLBI			
• Execute basic instrument procedures with partial instrumentation.	• Executes procedures IAW current FTI. • Maintains altitude ±50 feet.		
90. Section Low-Level Fli			
 Conduct low-level navigation with emphasis on multiplane operations. 	 Executes procedures IAW current FTI. Maintains section orientation as both Lead and Wing. 		
91. Search and Rescue Pat	cterns/Scenarios		
• Begin with SI-driven scenario, and IUT demonstrates general knowledge and techniques regarding search and rescue pattern selection.	 Accomplishes mission IAW current FTI. Demonstrates knowledge of SAR terminology, responsibilities of OSC, search-planning variables, and a general knowledge of the SAR TACAID. Determines correct search plan for given scenario. Demonstrates CRM leadership in crew utilization during scenario. Adheres to SAR pattern FTI guidelines. 		
92. Windline Rescue Patte	ern		
• Begin with the completion of a selected SAR pattern or locating survivor, and IUT selects entry for rescue based on last known winds.	 Executes procedures IAW current FTI. Calculates timing correction based on last known wind for outbound leg. Determines required turn prior to pattern entry. 		

BEHAVIOR STATEMENT	STANDARDS		
93. Section High-Speed Approaches			
• Allow flight to execute a high-speed approach in formation.	 Executes procedures IAW current FTI. Lead maintains 50 feet until intercepting steep approach glideslope. Wing maintains step-up +10 feet and ±10° of bearing. 		
94. Emergency Low Visibil	ity Approach		
• Approach required for emergency weather conditions.	• Executes procedures IAW current FTI.		
95. Shipboard TACAN/NDB A	Approach		
• Execute radio instrument procedures in a shipboard environment.	 Executes procedures IAW current FTI. Maintains altitude ±50 feet. Computes BRC-corrected headings and wind-corrected timing for approach in an expeditious manner. 		
96. Field Deck Landing Pr	actice (Takeoff/Landing)		
• Preparation pattern designed to demonstrate shipboard landing pattern.	 Executes procedures IAW current FTI. Maintains altitude ±50 feet, airspeed ±5 KIAS, and FAC ±10°. 		
97. Section Waveoff			
 Begin with either aircraft, individually or collectively, discontinuing an approach. 	 Executes procedures IAW current FTI. Lead/Wing makes appropriate waveoff transmission(s). 		
98. Field Deck Landing Practice Waveoff			
 Begin when approach terminates, which is deemed unsafe or uncomfortable. 	• Executes procedures IAW current FTI.		

BEHAVIOR STATEMENT	STANDARDS	
99. Response to LSE		
• Operate aircraft under LSE direction.	• Recognizes information given by LSE and follows direction properly.	
100. Ship Deck Landing Qu	ualification (Takeoff/Landing)	
• Conduct normal shipboard environment operations.	 Executes procedures IAW current FTI and NATOPS. Maintains altitude ±50 feet, airspeed ±5 KIAS, and FAC ±10°. 	
101. Vertical Landing		
 Begin when established over desired landing spot. End when aircraft is safely on deck and collective is full down. 	 Executes maneuver IAW NATOPS and FTI. Continues descent without intermediate stops. 	
102. NVD Knowledge		
• The specific knowledge required for safe, efficient flight operations and mission effectiveness as it relates to the use of night vision devices.	 Conducts proper NVG preflight. Demonstrates full knowledge of NVG light effects and phenomenon. Demonstrates proper use of aircraft interior and exterior lighting. Understands proper NVG scan pattern. Understands capabilities and limitations of NVGs. Demonstrates knowledge of the use of sun/moon charts in mission planning. 	

BEHAVIOR STATEMENT	STANDARDS		
103. Goggle/De-goggle Procedures			
• Begin when the need to goggle or de-goggle arises in the aircraft, whether inflight or on the deck.	 Demonstrates full knowledge of goggle/de-goggle procedures. Able to goggle/de-goggle in a timely fashion, with regard to safety for phase of flight. Sets proper aircraft lighting regime, both interior and exterior. 		
104. NVD Emergency Proces	lures		
• The specific application of NATOPS procedures to resolve an aircraft emergency whether airborne or on the ground as it relates to night vision devices.	 Handles the emergency IAW NATOPS and FTI. Demonstrates sound judgment when no specific guidance exists. Resolves the emergency and carries to a logical conclusion. Maneuvers the aircraft in a safe manner, descending no lower than specified in local procedures and no slower than 40 KIAS. Demonstrates thorough knowledge of NVG battery failure, and NVG tube failure, including recognition of each condition and the subsequent emergency procedures. 		
105. Error Detection, Ana	alysis, Correction		
• Identify typical student errors and propose effective, corrective solutions.	• Enables a positive learning environment through accurate, timely error detection.		
106. Defensive Posturing			
• Manage posture and cockpit duties to facilitate rapid assumption of the controls to prevent errant and critical inputs in the wrong direction.	Maintains a position conducive to assuming controls in a timely manner or preventing erroneous control input.		

BEHAVIOR STATEMENT	STANDARDS	
107. Instructional Technique		
 Provide further explanation that amplifies the procedures. 	 Provides explanation that is an enhancement of FTI and enables further understanding of procedures. 	
108. Maneuver Explanation	n/Demonstration	
• Present maneuvers in a clear, verbal, standard method while performing the maneuver.	• Makes clear, verbal presentation that is IAW FTI and enhances understanding of basic procedure.	
109. Conduct of Flight		
• Manage flight to adequately utilize allotted time to conduct all necessary maneuvers in an organized manner.	• Safely conducts flight IAW all applicable procedures and manuals.	

BLANK PAGE

Chapter X

Master Materials List

Individually Issued Materials

NOM	ENCL	ATURE	IDENTIFICATION	QTY PER N PILOT
1.	Fli	ght Training Instructions		
	a.	Contact FTI	CNATRA P-457	1
	b.	Instrument/Navigation FTI	CNATRA P-458	1
	С.	Tactical/Formation/NVD FTI	CNATRA P-459	1
2.	Gro	und Training Publications		
	a.	Aerodynamics Workbook	CNATRA P-401	1
	b.	Systems Workbook	CNATRA P-402	1
	C.	IFR Workbook	CNATRA P-403	1
	d.	Flight Planning Workbook	CNATRA P-404	1

BLANK PAGE