Missouri Gaming Commission



Annual Report 2009



The Missouri Gaming Commission will strive to promote a positive impact on the State while ensuring the integrity of charitable and commercial gaming. MGC Mission Statement


Visit Us At: http://www.mgc.dps.mo.gov http://www.showmegaming.com



Table of Contents

Message from the Chairman	4
Commissioners	5
Message from the Executive Director	6
Organizational Chart	7
Gaming Taxes & Admissions	8
Money to Worthy Causes	9
Report on Competitiveness	10
Economic Impact	11
Charitable Gaming	12
Missouri State Highway Patrol	14
Disassociated Persons Program	16
Licensing	
List of Excluded Persons	16
Policy & Legislation	16
Fund Balance Report	17
FY 2008 Operation Results	
Ameristar Casino Kansas City	
City of Kansas City	19
Ameristar Casino St. Charles	
City of St. Charles	21
Argosy Riverside Casino	22
City of Riverside	23
Harrah's Maryland Heights	24
City of Maryland Heights	
Harrah's North Kansas City	26
City of North Kansas City	27
Isle of Capri – Boonville	
City of Boonville	29
Isle of Capri – Kansas City	
City of Kansas City	
Lady Luck of Caruthersville	
City of Caruthersville	
Lumière Place	
City of St. Louis	35
President Casino	
City of St. Louis	
Terrible's Mark Twain Casino	38
City of LaGrange	
Terrible's St. Jo Frontier Casino	
City of St. Joseph	
Buchanan County	
Fiscal Year 2009 Project Summary	43

Message from the Chairman



Having served as Chairman of the Missouri Gaming Commission since the first of June, I have been subjected to an indepth orientation by staff which has impressed me with the importance of the casino industry, its economic impact and tax benefits to the State of Missouri. For 30 years I served the people of Missouri in the General Assembly, first as a Representative and ultimately as President Pro-Tem of the Senate. To continue on in public service is an honor for me. I am confident that with the capable staff and the new perspective that I bring to the Commission, the gaming industry will continue to be regulated in the best interest of the State of Missouri.

The most significant development during the '09 fiscal year was the passage of Proposition A which puts Missouri in a competitive position with other states. Many patrons had considered the \$500 loss

limit and ID requirement to be an inconvenience, causing them to leave Missouri for other venues with no such restrictions. Missouri will no longer be at a competitive disadvantage. At the same time, repeal of the loss limit will mean that substantial sums of money will now be spent in our state, which has the potential for illegal money laundering. This will present a new challenge for our Highway Patrol sergeants and investigators. Our law enforcement partners will adjust their techniques and continue to be effective. A third element to Proposition A limited the number of casino licenses in Missouri to those in existence or under construction. With the opening of River City in south St. Louis County next year, total number of licenses will be capped at 13.

It is somewhat surprising, given the economic downturn that Missouri experienced a four percent increase in adjusted gross receipts (AGR), an increase in state tax revenue all of which goes to education from \$294 million to \$316 million, and a four percent jump in admissions. Admission revenues increased to \$104 million, fifty percent of which supports some very important causes, notably veterans, National Guard, college loan and early childhood programs. Two percent of the AGR tax goes to cities where the casinos are located. These dock cities received \$36 million from the AGR tax and \$52 million from admissions, which the cities plow back into regional infrastructure and capital improvements. These expenditures are detailed in this Annual Report.

We believe that Missouri's central location during an economic fall-off caused people to stay closer to home to enjoy Missouri's riverboat casinos. As we look to the future, we can expect additional revenue from River City, the new St. Louis County casino. Increased promotions by the six Missouri casino companies to attract out-of-state gamblers to Missouri are likely and 2010 could see Kansas City and St. Louis conventions and tourism increase.

MGC has an important role to play as we move into the next decade. We will continue to conduct market studies, monitor the financial conditions of the casino companies and undertake in-depth background investigations of all Missouri licensees. Our job is to make certain that the companies are financially sound, the casinos are crime free and the integrity of the games is uncompromised.

Commissioners

James L. Mathewson, Chairman



Jim Mathewson (Sedalia) was born and raised in Warsaw, Missouri. A veteran of the U.S. Army, he was first elected to serve in the Missouri House of Representatives in 1974, and was re-elected to the House twice. In 1980 he was elected as a State Senator and served for twenty-four years. He served eight years as President Pro Tem of the Senate. Jim Mathewson has received many honors including the "Friends of Education Award" from the Missouri School Boards

Association, an Honorary Doctorate from Missouri Western State College, and Missouri Valley College; and the James C. Kirkpatrick Excellence in Governance Award to name just a few. He is the past owner of National Valuation Services in Sedalia, Springfield and Independence, and the past president of Mathewson Broadcasting. He is active in the community and an avid sportsman.



Noel J. Shull

Noel J. Shull (Kansas City) has extensive experience in the financial services industry, primarily in the commercial lending area. He has served Missouri Bankers Association as Chairman of Governmental Affairs Committee. The U.S. Small Business

Administration National Advisory Council Chairman appointed him Chairman of the Access to Capital Committee in 1988 and 1996. He has served on the board of directors for several banking institutions. He received an undergraduate degree from UMC in finance and real estate and a graduate degree in banking from Southwestern Graduate School of Banking at Southern Methodist University in Dallas, Texas. Shull is a past recipient of the U.S. Small Business Administration Regional Financial Services Advocate of the year award and the Kansas City University of Missouri-Columbia Business Alumni Chapter, 2004 Alumni of the Year award.

Darryl T. Jones



Darryl T. Jones (St. Louis) was formerly employed by Southwestern Bell Telephone Company for 15 years as a planning and design engineer and later as a financial analyst. Mr. Jones formed his own foodservice management company known as TRI-TEC, Inc. Over the past 10 years he has

strategically formed joint-venture partnerships with some of the giants of the foodservice industry including Levy Restaurants in operating the foodservice at America's Center, HMSHost in operating the foodservice for Lambert International Airport, and Aramark in operating foodservice at St. Louis Correctional facilities. He serves as Trustee with Fontbonne University and is on the Board of Directors of St. John's Mercy Foundation. Jones also serves on the Board of Directors of Our Little Haven and on the Advisory Committee of Missouri Jesuit Provincial Investment Committee.

Larry W. Plunkett



Larry W. Plunkett Sr. (Greenville) served in the United States Air Force and was subsequently appointed to the Missouri State Highway Patrol where he served with distinction for 30 years during which time he developed

expertise in narcotics investigation, criminal investigation and as a polygraph examiner. He was then elected to two terms as Sheriff of Wayne County, Missouri. On January 1, 2005 he founded Misdemeanor Probation Services Inc., which provides supervision of persons placed on misdemeanor probation by the Courts in the 42nd Judicial Circuit, State of Missouri. He has served on the School Board of the Greenville R-II School District, and is a reserve deputy sheriff in Wayne County, Missouri.

Suzanne Bocell Bradley

Suzanne Bocell Bradley (St. Joseph) is an attorney with Polsinelli Shughart, P.C. Mrs. Bradley holds a bachelor's degree in education from the University of Kansas and a Juris Doctorate from the University of Missouri-Kansas City. Her experience includes a

diversified general practice with an emphasis in wills and trusts, real estate and family matters. She has practiced law in Missouri since 1976 and has served as a Substitute Municipal Judge since 1986. Mrs. Bradley is a member of the Missouri Bar Board of Governors and a number of civic organizations.

Message from the Executive Director



MGC serves the people of Missouri by protecting the integrity of the games, promoting economic development and acting as the guardian of funds that go to education and social programs. MGC has matured into an efficient and effective organization. Competitive pay and team building have resulted in low turnover which has produced a staff with expanded skills and capabilities. We have invested in training in many areas, including the hightech world of electronic gaming devices (EGD). Money laundering and counterfeiting are areas of concern for our background investigators (Highway Patrol officers) and our investigators are schooled in these areas as well as the latest in law enforcement techniques relevant to the gaming industry. We have a new initiative to analyze and monitor casino companies, with one financial investigator (retired IRS agent) monitoring each company with regular reports to the Commission as to the financial soundness of each casino company.

There is an ongoing working relationship between MGC staff and the casino general managers, with periodic meetings and coordination. Casino input into the practicality and wording of regulations is helpful and we will continue to solicit industry comment. Serious concerns have been addressed during '09, including underaged gambling and intoxicated patrons at the casinos. Sanctions have been imposed and the casinos are addressing these issues. In addition, we are working with the Department of Mental Health to provide a more meaningful problem gambler program.

Our small business initiative undertaken two years ago shows signs of success in providing opportunities for minority and women-owned businesses. Casinos employ some 11,000 people and contract with thousands of vendors, leading to significant opportunities for small businesses to share in the operations of the casino industry. Our compliance auditor is in constant communication with casino managers and each casino reports on its outreach efforts at the time of relicensure.

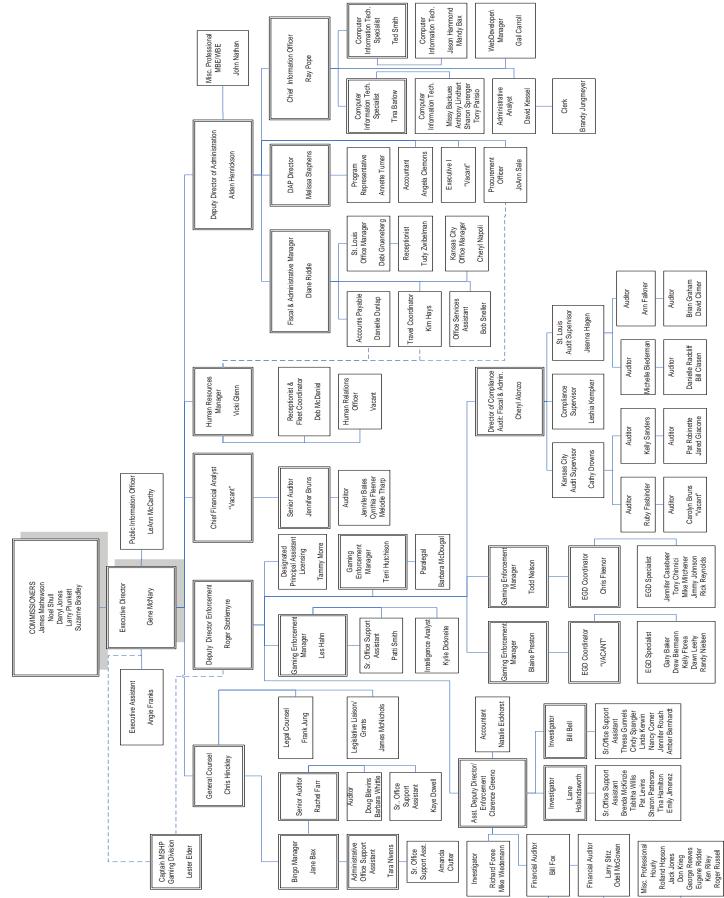
The casino industry has made significant capital investments in adjoining hotels and other amenities. Ameristar, Argosy, Harrah's, Isle of Capri and Pinnacle have all constructed first class hotels with restaurants and shops at the casino complex. Herbst, which owns two Missouri casinos at St. Jo and LaGrange, is in bankruptcy for reasons unrelated to Missouri's casinos and their reorganization plan should provide for a continuing and stable operation of both casinos which are major employers and economic assets to their communities. To the same effect, IOC-Caruthersville and IOC-Boonville are good corporate citizens in their communities. Three casinos deserve special attention in 2010. Lumiere in downtown St. Louis is a major player in revitalizing the entire downtown area. River City which is scheduled to open the first quarter of 2010 in south St. Louis County will generate much needed revenues for St. Louis County, schools and other taxing districts. Finally, a new bridge and infrastructure to be completed in the fall of 2010 will provide better access from the IOC-Kansas City to downtown Kansas City which may justify a significant capital investment by Isle in order to draw from and support Kansas City convention and tourism.

A few legislative initiatives may be in order for the 2010 session. Bingo reform is needed to help charitable organizations, as they are hamstrung by some arcane rules. Another item that needs attention is the admissions fee. Originally, Missouri riverboats cruised for two hours, charging a fee of \$2 for a two hour excursion. Subsequently the boats were moored ("boats in moats"), but the admission fee was still collected even though the boat didn't leave the dock, and a loss limit of \$500 every two hours was in place. Now that loss limits have been repealed, there is no need for a head count, and instead there should be a way of indexing a base year which would correspond with the number of patrons and alleviate the need for turnstiles, card swipes or expensive overhead counting equipment. Legislation is needed to modernize the process.

These are exciting times at MGC. There are significant challenges ahead. We will be equal to the task. You can bet on it!

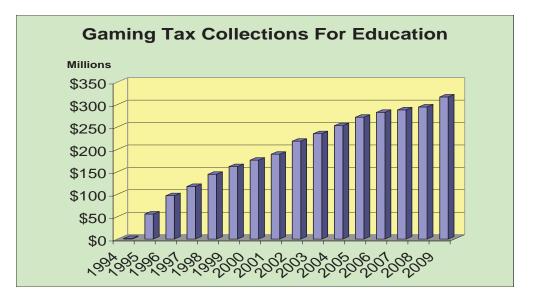


Organizational Chart

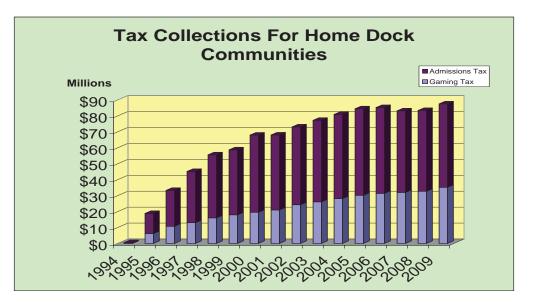




Gaming Taxes & Admissions









Money to Worthy Causes



Missouri Gaming Commission									
Summary of Fund Transfers from Gaming Commission Fund									
Fiscal Year of Transfer	Veterans Commission Capital Improvement Trust Fund	Missouri National Guard Trust Fund	Mo College Guarantee / Access Missouri Financial Assistance Fund	Early Childhood Development, Education and Care Fund	Compulsive Gamblers Fund	Totals			
FY 1994/1995	\$8,408,536.13					\$8,408,536.13			
FY 1996	\$23,487,182.59					\$23,487,182.59			
FY 1997	\$30,388,830.54					\$30,388,830.54			
FY 1998	\$35,905,493.46					\$35,905,493.46			
FY 1999	\$3,000,000.00	\$3,000,000.00	\$4,500,000.00	\$30,237,763.51		\$40,737,763.51			
FY 2000	\$3,000,000.00	\$3,000,000.00	\$4,500,000.00	\$34,217,803.75		\$44,717,803.75			
FY 2001	\$3,000,000.00	\$3,000,000.00	\$4,500,000.00	\$30,691,290.20	\$46,612.00	\$41,237,902.20			
FY 2002	\$3,000,000.00	\$3,000,000.00	\$4,500,000.00	\$31,266,433.92	\$398,074.00	\$42,164,507.92			
FY 2003	\$3,000,000.00	\$3,000,000.00	\$4,500,000.00	\$33,947,613.45	\$489,850.00	\$44,937,463.45			
FY 2004	\$6,000,000.00	\$4,000,000.00	\$5,000,000.00	\$30,320,589.96	\$489,850.00	\$45,810,439.96			
FY 2005	\$6,000,000.00	\$4,000,000.00	\$5,000,000.00	\$30,969,773.54	\$489,850.00	\$46,459,623.54			
FY 2006	\$6,000,000.00	\$4,000,000.00	\$5,000,000.00	\$31,449,559.64	\$143,668.48	\$46,593,228.12			
FY 2007	\$6,000,000.00	\$4,000,000.00	\$5,000,000.00	\$27,513,142.50	\$296,081.66	\$42,809,224.16			
FY 2008	\$6,000,000.00	\$4,000,000.00	\$5,000,000.00	\$26,158,125.21	\$504,438.31	\$41,662,563.52			
FY 2009	\$6,000,000.00	\$4,000,000.00	\$5,000,000.00	\$30,146,510.30	\$522,323.49	\$45,668,833.79			
Totals	\$149,190,042.72	\$39,000,000.00	\$52,500,000.00	\$336,918,605.98	\$3,380,747.94	\$580,989,396.64			

Report on Competitiveness

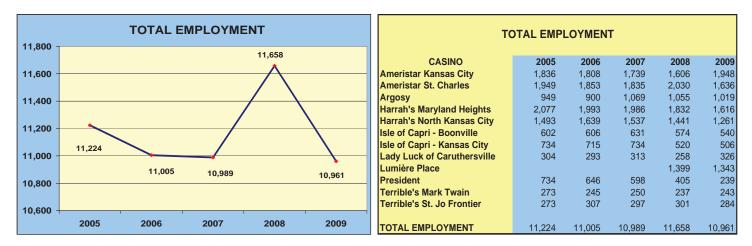
Comme	
	rcial Gaming 12 casinos
21% tax	on gross gaming revenue
	(90%/10% split - State/homedock city respectively,
	or 19% - State and 2% homedock city)
\$2 per p	atron admission fee, per excursion, split between home dock community and the state
Net Eff	ective Tax Rate
	Commercial Casinos 26.3%
Missou	i ranked #6 in total state tax gaming revenues
Missou	i ranked #6 in consumer spending on commercial casino gaming
	with \$1.682 billion AGR for Calendar Year 2008
	(reflecting a 5.7 increase over the prior calendar year)
	s, Mo/Illinois is listed as #7 in the top 20 U.S. Casino Markets
St. Lou	
St. Lou	Calendar Year 2008, with \$1.031 billion AGR
St. Lou	
	Calendar Year 2008, with \$1.031 billion AGR

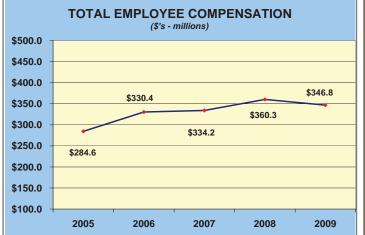
	COMPETITIVE TAX RATES AND FACILITIES	
ILLINOIS	Commercial Gaming Graduated tax rate from 15% to 50% of gross gaming revenue, \$2 to \$3 admissions tax Net Effective Tax Rate-Commercial Casinos Consumer Spending on Commercial Casino Gaming Calendar Year 2008	9 Casinos 36.13% \$1.569 billior
INDIANA	Commercial Gaming Graduated tax rate from 15% to 35% of gross gaming revenue; \$3 per patron admissions tax Net Effective Tax Rate Consumer Spending on Commercial Casino Gaming Calendar Year 2008 *(<i>10 riverboat, 1 land-based, 2 racetracks</i>)	13 Casinos* 31.42% \$2.668 billior
IOWA	Commercial Gaming (graduated tax rate with a maximum of up to 22% on gross gaming revenue at riverboats and land-based casinos and up to 24% at racetracks with slots and table games) Net Effective Tax Rate Commercial Casinos Consumer Spending on Commercial Casino Gaming Calendar Year 2008 Racetrack Casinos Native American Gaming *(7 riverboat, 7 land-based, 3 racetracks)	17 Casinos* 22.81% \$1.420 billior 3 Racinos-Class 1-Class II
KANSAS	Commercial Gaming recently legalizedtax rate will be a sliding scale based on incremental revenues. Graduated tax rate from 22% to 28%. Native American Gaming **(Wyandotte Co., Kansas City, KS; Sumner, Ford and Cherokee Counties)	4 sites authorize
MISSISSIPPI	Commercial Gaming Graduated tax of 8% on gaming revenues; up to 4% additional tax on gaming revenues may be imposed by local governments. Net Effective Tax Rate Commercial Casino Gaming Calendar Year 2008 Native American Gaming	29 Casinos 12.01% \$2.721 billion 2-Class II
OKLAHOMA	Racetrack Casinos Native American Gaming	3 Racinos-Class 96-Class II and

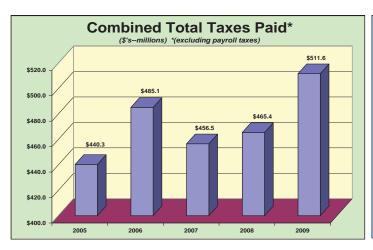
Economic Impact

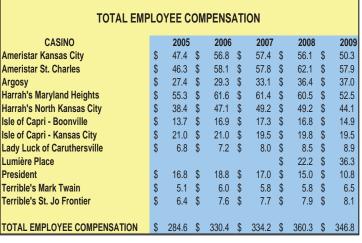
In FY 2009, Missouri casinos:

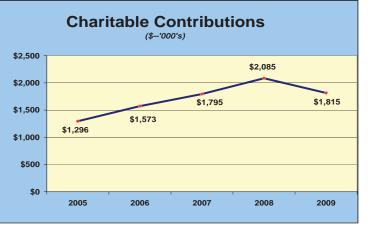
- Employed **10,961** people
- Paid Wages of \$346.8 million
- Earned **\$1.7 billion** in gross gaming revenue
- > Contributed \$352 million in direct gaming taxes to state and local home-dock governments
- > Contributed \$104.7 million in total admission fees to special state funds and home-dock governments
- Paid total real estate and sales taxes of \$54.9 million, for a combined total of gaming and other taxes of \$511.6 million
- > Invested a total of \$2.9 billion in capital investments since 1998











Charitable Gaming

Bingo was legalized in 1980 and came under MGC on July 1, 1994. More than \$50 million has been generated in tax revenue since that time. These funds are paid into education.

The operation of bingo is restricted to qualified licensed, religious, charitable, fraternal, veteran, and service organizations.

No part of the net earnings may benefit any individual member of the organization.

Bingo proceeds collected by not-for-profit organizations are used to fund various projects such as veterans homes, Relay for Life, drug awareness programs, prevention of child abuse, cancer care and research, Alzheimer's care and research, Kidney Foundation, Make-A-Wish Foundation, Boy & Girl Scouts, Ronald McDonald House, various religious organizations, Boys State, scholarships, sight and hearing care for impoverished citizens, transportation services to burn centers, and many more.

Charitable gaming includes licensed bingo and associated games such as pull-tabs, merchandise coin boards, and other "free" no-charge promotional events. The bingo industry has introduced a new line of pull-tab products this year that are played in conjunction with the bingo equipment such as the ball selection equipment and the display board. The pull-tabs are referred to as event tickets. Some of the licensees have introduced the event tickets to their players and have been quite successful in increasing their overall pull-tab sales without causing a significant decrease to the bingo paper sales. Some organizations, however, are still reluctant to try the new product.

A comparison of tax paid per file period for July 2008 through June 2009 reflects an increase in taxes reported for pull-tab sales, which appears to be a result of the new event tickets. This is the first increase seen in bingo tax collections in many years. The chart below represents the actual tax reported for bingo paper and pull-tabs for the past five fiscal years.

YEAR	FY05	FY06	FY07	FY08	FY09
PAPER	\$1,880,626.09	\$1,652,015.79	\$1,477,910.93	\$1,401,276.34	\$1,351,452.78
PULL-TAB	\$885,603.80	\$805,151.54	\$764,138.27	\$718,314.15	\$864,143.90
TOTAL	\$2,766,229.89	\$2,457,167.33	\$2,242,049.20	\$2,119,590.49	\$2,215,596.68

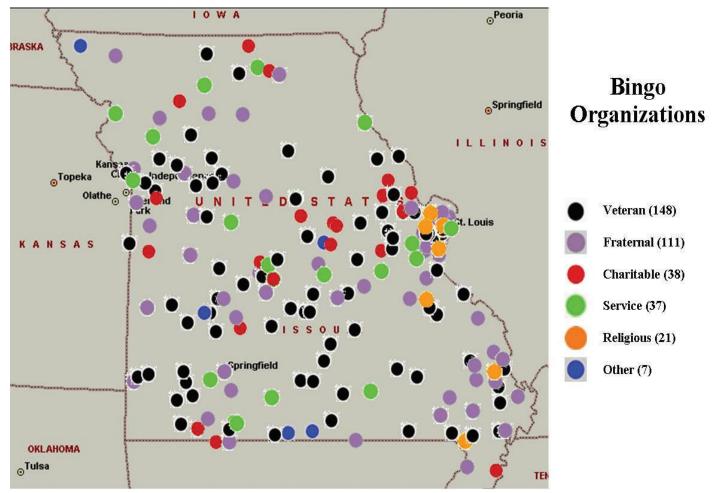
The chart below reflects the total number of licensees over the past three years.

TYPE OF LICENSE	FY07	FY08	FY09
REGULAR BINGO	404	384	365
SPECIAL BINGO	288	291	284
(Valid for one event from 1 to 7 days)	200	291	204
ABBREVIATED PULL-TAB	122	126	106
(Valid for 24 hours, limit 4 per calendar year)	122	120	100
SUPPLIER	6	6	4
MANUFACTURER	11	11	11
HALL PROVIDER	120	114	114



Bingo Taxes Deposited FY09					
Collected	\$2,142,814.76				
Interest Earned	\$23,991.20				
Total	\$2,166,805.96				

The bingo tax deposited is different than the tax reported per file period because of the due date of reporting. Reports are due the last day of the month following the month in which the bingo card or pull-tab was sold; therefore, the tax collected for each file period during the fiscal year may not be included in the fiscal year deposits.



Organizations by City (Condensed Data Map)

Missouri State Highway Patrol

The Gaming Division, pursuant to a memorandum of understanding with the Missouri Gaming Commission, provides criminal and regulatory enforcement of gaming operations within the state. Under the command of Captain Lester D. Elder, the division is divided into four sections: Administrative Services, Investigations, Eastern District Enforcement and Western District Enforcement. The Gaming Division is one of the Patrol's largest divisions and is staffed with 108 members and two civilians. The staffing of 108 Troopers assigned to the Gaming Division does not impact or reduce the number of Troopers assigned to Missouri roadways as allocated by the legislature.

The Gaming Division was established on May 1, 1994, by order of Colonel Fred M. Mills, and was the first new division established within the Patrol since the creation of the Division of Drug and Crime Control in 1983.

Strict criminal and regulatory enforcement, as well as meticulous investigations are essential elements to the successful regulation of legalized gambling in Missouri. Because of its history of service with distinction and integrity, the Patrol was given the responsibility of providing investigative, regulatory and criminal law enforcement services, which ultimately police the gaming industry.

The Administrative Services Section oversees the collection and preservation of evidence and property, motor equipment fleet management, training, criminal records and case management, overtime, personnel actions and special projects. The Administrative Services Section processed 1180 containers of criminal evidence during 2008.

Officers assigned to the Background Section were involved with 474 investigations during 2008 and typically endure a significant caseload. The Charitable Games Section oversees 362 licensed bingo operators and is also charged with conducting background investigations on both charitable gaming and riverboat supplier companies. During 2008, 222 felons were denied authority to participate in bingo operations due to the diligent efforts of the unit.

Officers assigned to the enforcement unit are responsible for enforcing both Missouri criminal statutes and Missouri Gaming Commission regulations on the 12 licensed casino properties. Troopers assigned to the enforcement unit conducted 1853 criminal investigations, made 1993 arrests, conducted 805 regulatory investigations and processed 1068 Disassociated Persons (problem gamblers).

The following charts depict arrest and other activity for all casinos statewide:

BOATS	ARRESTS
AMERISTAR KC	280
AMERISTAR SC	145
ARGOSY	216
HARRAH'S MH	262
HARRAH'S NKC	135
IOC-BN	55
IOC-KC	327
IOC - LADY LUCK	40
LUMIERE	382
MARK TWAIN	42
PRESIDENT	83
TERRIBLE'S ST. JO	26
TOTAL	1993
AVERAGE	166.0833333
HIGHEST	382
LOWEST	26

2008 Casino Arrests



BOATS	TOTALS
AMERISTAR KC	72
AMERISTAR SC	79
ARGOSY	68
HARRAH'S MH	74
HARRAH'S NKC	34
IOC-BN	43
ЮС-КС	38
IOC-LADY LUCK	202
LUMIERE	201
MARK TWAIN	19
PRESIDENT	47
TERRIBLE'S ST. JO	10
GRAND TOTAL	887

2008 Casino Compliance Directives

2008 Casino Gaming Incident Reports

BOAT	JAN	FEB	MAR	APR	MAY	JUN	JUL	AUG	SEP	OCT	NOV	DEC	TOTAL
AMERISTAR KC	7	0	60	80	44	82	68	42	36	46	71	71	607
AMERISTAR SC	0	0	29	31	44	52	73	38	28	50	83	49	477
ARGOSY	0	0	32	20	23	17	19	25	45	43	26	48	298
HARRAH'S MH	8	24	121	78	118	76	101	72	30	57	60	59	804
HARRAH'S NKC	0	0	28	29	15	20	13	24	21	21	10	33	214
IOC-BN	0	5	6	20	6	14	14	15	4	6	2	10	102
IOC-KC	6	0	20	19	18	41	14	23	17	30	23	17	228
IOC-LADY LUCK	0	0	21	16	41	22	51	8	13	17	19	23	231
LUMIERE	0	0	107	130	183	88	128	127	122	112	93	157	1247
MARK TWAIN	0	0	19	22	34	3	36	43	14	29	15	9	224
PRESIDENT	0	0	17	31	18	5	20	27	13	16	31	10	188
TERRIBLE'S ST. JO	0	0	6	1	0	1	2	1	5	10	9	10	45
TOTALS	21	29	466	477	544	421	539	445	348	437	442	496	4665

Disassociated Persons Program

MGC's unique voluntary exclusion program provides problem and compulsive gamblers with a means to acknowledge that they have a problem and to take personal responsibility for it. There were 14,199 individuals on the List at the close of Fiscal Year 2009.

In addition, MGC is a governing member of the Missouri Alliance to Curb Problem Gambling. The Alliance is a pivotal component in Missouri's innovative and comprehensive program to address the public health implications of gambling and problem gambling.

Licensing

The Missouri Gaming Commission has statutory responsibility for licensing excursion gambling boats, their parent companies, suppliers of gaming equipment, and the officers, directors, trustees, proprietors, managing agents, and general managers thereof, as well as all employees participating in gaming operations within the state in any capacity. Licensing staff currently administers the licensing and annual license renewal processes of twelve excursion gambling boats, six parent companies, twenty-nine supplier licensees and applicants, twelve liquor licensees, and more than 11,000 occupational licensees.

An enhanced statewide automated licensing system provides a vehicle through which each casino's human resources department can enter occupational licensee applicant data and submit license renewals via a web-based link. The system facilitates the commission's ability to license and track all entity and occupational licenses, as well as generate monthly invoices for fees associated with applications, licenses issued, duplicate licenses, and renewals. Licensing fees generated in excess of \$1.82 million in FY-2009, while background investigations conducted on licensees resulted in more than \$1.07 million in reimbursable expenses.

List of Excluded Persons

The Commission's power to exclude persons from Missouri riverboat gaming casinos emanates from the Missouri Gaming Statute and, more specifically, the State Regulations. Under these provisions the Commission has the power and duty to exclude persons who have committed crimes of moral turpitude or gambling related crimes, as well as persons of unsavory reputation or persons on a valid and current exclusion list from another jurisdiction within the United States.

During the past year the list has grown to include a person convicted of stealing large amounts of money from a school district during a time when he was a frequent Missouri casino customer. Currently there are several cases under review for possible placement on the list.

Our Exclusion List website can be accessed directly from the Commission's home page at www.mgc.dps. mo.gov. The exclusion list features identifying information and a photograph of each person on the list.

Policy & Legislation

With the passage of Proposition A in the November 2008 election, the Commission has implemented changes to the rules and regulations to remove the requirement for a detailed, narrative description of the riverboat licensee's accounting procedures for tracking the \$500-loss limit from their internal controls, to limit patron identification when entering the gambling area solely to establish that an individual is at least twenty-one (21) years of age, and to collect the additional 1% gaming tax. The effects of repealing the \$500-loss limit and identification of players has improved Missouri's competitive edge with other states, attracted more high rollers, and made Missouri a more attractive tourist destination.

Proposition A also limited the number of casinos in Missouri to 13. The 13th and newest casino, River City, will be opening in the spring of 2010.



Missouri Gaming Commission Fund Balance Report Revenue from Cash Receipts Fiscal Year 2009 as of June 30, 2009

Beginning Balance

\$1,538,103.12

Revenue	
License Fees	
Gaming License Application Fees	\$250,000.00
Bingo License Fees	\$27,055.00
Bingo Hall Provider Licenses	\$7,700.00
Bingo Supplier Licenses	\$5,000.00
Bingo Manufacturer Licenses	\$5,000.00
Level 1 Occupational License Application Fees	\$20,000.00
Level 2 Occupational License Application Fees	\$175,500.00
Supplier Level 2 Occupational License Application Fees	\$7,875.00
Supplier Level 2 Annual Occupational License Renewals	\$24,500.00
Gaming License Renewal Fees	\$383,971.34
Level 1 Occupational License Renewal Fees	\$13,300.00
Level 2 Occupational License Renewal Fees	\$525,550.00
Supplier License Application Fees	\$70,000.00
Supplier Annual License Renewal Fees	\$140,607.90
Replacement Gaming Licenses	\$16,440.00
Class A - Key License Renewal Fees	\$31,400.00
Supplier Key & Level 1 Application Fees	\$86,000.00
Supplier Key & Level 1 License Fees	\$24,400.00
Liquor Licenses	\$6,000.00
Total License Fees	\$1,820,299.24
Reimbursements	
MGC Reimbursement - Company Background	\$82,290.43
MGC Reimbursement - Level 1 Background	\$197,011.58
MGC Reimbursement - Supplier Background	\$793,876.25
MGC Reimbursement - Enforcement	\$12,757,151.07
MGC Reimbursement - Device Testing	\$0.00
MGC Reimbursement - Other	\$2,165.30
Total Reimbursements Other Income	\$13,832,494.63
Admission Fees	¢50 000 050 01
	\$52,232,350.01 \$50,72
Gaming Commission Administrative Income Witness Fees	\$50.72 \$443.54
	\$41.46
Surplus Property Sales	\$41.40 \$18,260.55
Time Deposits Interest	
US/Agency Securities Interest Penalties	\$102,147.05
	\$0.00 \$152.21
Employee Personal Exp Reimbursement Transfer in of Bingo Fund Balance	\$152.21 \$1,008.61
Vendor Refunds	
Other Refunds	\$165.39 \$85.74
Rebates	\$3,129.47
Other Misc. Receipts Bingo Tax	\$0.00 \$0.00
Cancelled Checks	\$498.48
Cancelled Checks	\$ 4 50.40
Total Other Income	\$52,358,333.23

Total All Revenue

Gaming Commission Expenses	
Salaries	\$11,691,993.66
Fringe Benefits	\$6,305,797.71
Travel In-State	\$145,665.31
Travel Out-of-State	\$191,763.24
Fuel & Utilities	\$0.00
Supplies	\$177,913.67
Professional Development	\$86,160.61
Communication Services & Supplies	\$341,021.72
Professional Services Housekeeping & Janitorial Services	\$344,978.41 \$0.00
Maintenance & Repair Services	\$156,139.40
Computer Equipment	\$319,081.48
Office Equipment	\$24,916.55
Other Equipment	\$21,204.35
Property and Improvements	\$7,564.50
Building Lease Payments	\$175.00
Equipment Rental & Leases	\$636.00
Building Lease Payments	\$485,863.04
Miscellaneous Expenses	\$21,462.06
Total MGC Expenses	\$20,322,336.71
Other Expense & Transfers	
Attorney General Salaries	\$116,330.00
Attorney General Expense & Equipment	\$28,682.40
MSHP Vehicle Maintenance	\$106,271.26
MSHP Gasoline	\$335,162.21
MSHP Automotive Tech PS	\$0.00
MSHP Enforcement PS	\$0.00
MSHP Administration	\$0.00
MSHP Academy PS	\$157,887.82
MSHP Academy E&E	\$78,912.83
MSHP Admin PS	\$27,124.95
MSHP Institution	\$50,281.00
Vehicle Replacement	\$0.00
Refunds	\$50,300.00
Juvenile Court Diversion Leasing Operations Transfer	\$453,315.13 \$0.00
State Office Building Maintenance Transfer	\$0.00
Federal and Other Funds Cap Transfer	\$0.00
Other Financing Correction and Variance Transfers	\$0.00
Total Other Expenses & Transfers	\$1,404,267.60
Appropriated Transfers	• • • • • • • • • • • •
Veterans Commission CI Trust Fund	\$6,000,000.00
Missouri National Guard Trust Fund	\$4,000,000.00
Missouri College Guarantee Fund Transfer	\$5,000,000.00
Early Childhood Development Fund Transfer FY 2009 Early Childhood Development Fund Transfer FY 2008	\$28,400,497.27 \$1,498,125.21
Compulsive Gamblers Fund Transfer FY 2009	\$483,039.34
Compulsive Gamblers Fund Transfer FY 2008	\$39,977.91
Cost Allocation Plan Transfer to General Revenue	\$615,689.00
SFMOF DPS-SHP Transfer	\$0.00
Total Appropriated Transfers	\$46,037,328.73
Total All Expenses & Transfers	\$67,763,933.04
Cash Balance*	\$1,785,297.18

*On July 10, 2009 the remaining cash balance was distributed: \$1,746,013.03 to the Early Childhood Development Education and Care Fund and \$39,284.15 to the Compulsive Gamblers Fund

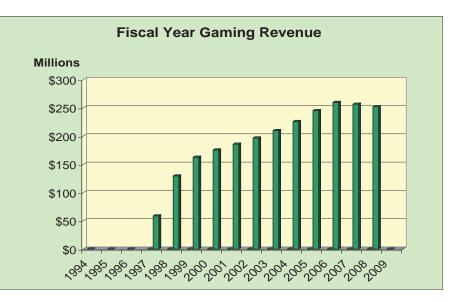
\$68,011,127.10

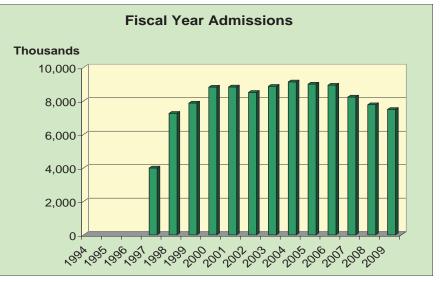
Ameristar Casino Kansas City

General Manager: Chet Koch 3200 N. Ameristar Drive Kansas City, Missouri 64161 (816) 414-7000

Date Licensed: December 19, 2000 Gaming Space: 140,000 Square Feet Electronic Gaming Devices: 2,997 Table Games: 75 Buffet, (6) Specialty Restaurants, Deli & Food Court Parking Garage 200-Room Hotel 18-Screen Movie Theatre, Concert Hall

Total Capital Investment in Property: \$ 245,987,272 Total Employee Compensation: \$50,320,000 Real Estate/Personal Property Tax: \$5,809,000 State Sales Tax: \$12,450,000 State Withholding Tax on Jackpots: \$ 1,528,489 Federal Withholding Tax on Jackpots: \$ 1,528,489 Federal Withholding Tax on Jackpots: \$ 1,336,467 City Lease Payments: \$233,000 Charitable Donations: \$398,000 Total Employment: 1,948 Minority Employment: 757 Female Employment: 926









City of Kansas City, MO

Equipment	Adopted FY 2008-09	Adopted FY 2009-10
General Services		
City Fleet Replacement	\$1,746,611	\$3,500,552
Subtotal:	\$1,746,611	\$3,500,552
Total Equipment Replacement	\$1,746,611	\$3,500,552
Capital Maintenance		
Roadways and Street Markings		
Street Resurfacing	\$493,448	\$0
Parks Roads and Parking Lots	\$183,848	\$950,000
Boulevard Reconstruction	\$689,429	\$0
Neighborhood Sign Replacement	\$91,924	\$0
Subtotal:	\$1,458,649	\$950,000
Streetlight System		
Tree Trimming	\$459,619	\$0
MOPUB Streetlight Purchase	\$256,875	\$0
Streetlight Upgrade Debt Service	\$10,390,214	\$9,371,348
Subtotal:	\$11,106,708	\$9,371,348
Public Facilities		
City Market Debt Retirement	\$131,056	\$0
Park Maintenance	\$2,026,480	\$1,300,000
Swimming Pool Maintenance	\$137,886	\$323,100
City Fountain Maintenance	\$91,924	\$250,000
Park Facilities Improvements	\$597,505	\$1,105,000
Tree Trimming	\$727,923	\$1,000,000
Subtotal:	\$3,712,774	\$3,978,100
Capital Maintenance Total:	\$16,278,131	\$14,299,448
Total Gaming Funds Allocated:	\$18,024,742	\$17,800,000

SOURCE: City of Kansas City

Northland Children's Fountain

Improvements Accomplished from Local Gaming Revenues

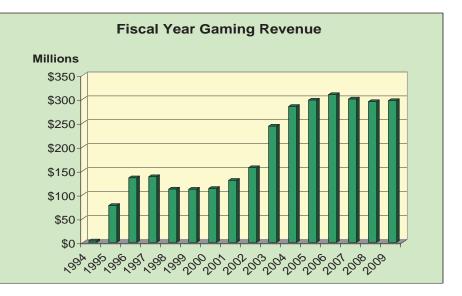


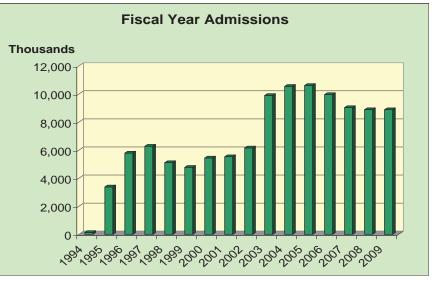
Ameristar Casino St. Charles

General Manager: Jim Franke 1260 South Main Street St. Charles, Missouri 63301 (314) 940-4300

Date Licensed: December 19, 2000 Gaming Space: 130,000 Square Feet Electronic Gaming Devices: 3,015 Table Games: 90 Buffet, (6) Specialty Restaurants & Deli 400-Room Hotel Meeting space, Ballrooms Parking Garage

Total Capital Investment in Property: \$ 749,189,839 Total Employee Compensation: \$57,939,000 Real Estate/Personal Property Tax: \$6,354,000 State Sales Tax: \$2,626,000 State Withholding Tax on Jackpots: \$ 1,825,264 Federal Withholding Tax on Jackpots: \$ 1,931,583 Charitable Donations: \$344,000 Total Employment: 1,636 Minority Employment: 587 Female Employment: 767









City of St. Charles

DESCRIPTION	<u>CY 2008</u>	<u>CY 2009</u>
Stormwater Projects:		
Debt Service - Stormwater Bonds	845,000	840,000
Miscellaneous Stormwater Projects	117,000	100,000
Misc Creek Bank Stabilization		100,000
NPDES Program	50,000	30,000
Creek Bank Cleaning	33,000	
Boone's Lick Box Culvert		150,000
Pearl Ridge Stormsewer		800,000
Buckingham Green, Park & College Creekbank Stabilization		1,300,000
Bee Jay Stormwater	250,000	
Street Projects:		
Street Contingency	308,000	300,000
Sidewalk Extensions	60,000	60,000
Mueller & New Town Blvd Signals	290,000	
Elm Street Widening	110,000	
Decorative Stop Signs		25,000
Street Lighting	40,000	45,000
Bridge Maintenance	60,000	
Diekamp Lane Reconstruction	160,000	
Wood Chipper		30,000
3/4 ton Pickup		30,000
Hackman Lost Meadow Signal		50,000
Boschertown Street Lights		125,000
N. Fairgrounds Rd. Ext. (Boone's Lick to Boone Ave)	200,000	
N. Fairgrounds Rd. Ext. (Boone Ave to 1st Capitol)	100,000	1,300,000
Zumbehl/Friedans Rd. Improvement at Hwy 94	150,000	
New Town Blvd. (Mueller to Hwy B)	1,330,000	1,073,000
5th St - 1st Capitol to Tompkins	322,500	
Elm Street Reconstruction	300,000	
Hanover Hills Pavement Repairs	470,000	

DESCRIPTION	<u>CY 2008</u>	<u>CY 2009</u>
Facilities Maintenance:		
Senior Center Improvements		75,000
Police Department:		
Personnel Costs	3,278,417	2,907,901
Personnel Costs - Dare/SRO program	950,128	842,748
Fire:		
Personnel Costs	2,304,985	2,044,483
Fire Station Replacement/Relocation	200,000	1,800,000
Economic Development/Redevelopment:		
Economic Development Fund		200,000
Community Center Project	800,000	
Arena Project	300,000	300,000
Other Facilities		
Foundry Art Center	165,000	165,000
Frontier Park Restrooms	250,000	
Other:		
Personnel Costs	1,075,970	954,368
Additions to (Use of) Reserves	1,205,000	(1,747,500)
Façade Improvement - Other	75,000	75,000
Arts & Culture Activities	150,000	
New Enterprise Software		1,700,000
Holiday Lights	30,000	
Portable Stage	100,000	
Anniversary of the City		100,000
Deletion/Reduction of Prior Year Projects	(1,434,283)	(275,000)
	14,645,717	15,500,000

SOURCE: City of St. Charles



Bennett Sidewalk Extension

Improvements Accomplished from Local Gaming Revenues Mueller/New Town Intersection Signal

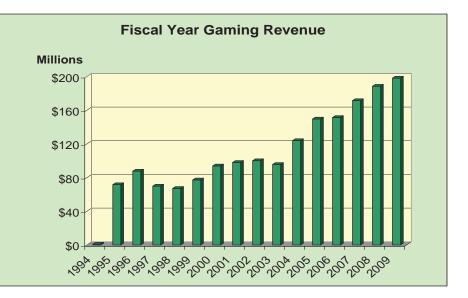


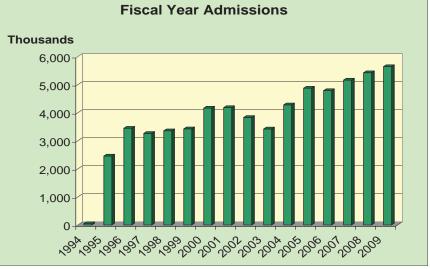
Argosy Riverside Casino

General Manager: Ameet Patel 777 NW Argosy Parkway Riverside, Missouri 64150 (816) 746-3100

Date Licensed: June 22, 1994 Gaming Space: 62,000 Square Feet Electronic Gaming Devices: 1,962 Table Games: 47 Buffet, (2) specialty restaurants, Deli & Coffee House 258-Room Hotel Meeting Space Parking Garage

Total Capital Investment in Property: \$ 220,833,710 Total Employee Compensation: \$36,990,000 Real Estate/Personal Property Tax: \$2,987,000 State Sales Tax: \$874,000 State Withholding Tax on Jackpots: \$1,429,365 Federal Withholding Tax on Jackpots: \$1,429,365 Federal Withholding Tax on Jackpots: \$1,830,113 City Lease Payments: \$5,050,000 Charitable Donations: \$295,000 Total Employment: 1,019 Minority Employment: 385 Female Employment: 528









City of Riverside

Assistance	to	Other	Entities
------------	----	-------	----------

Northland Health Care	30,000
Miles of Smiles	15,000
United Community Services	15,000
Police Athletic League	8,118
Platte Senior Services	15,000
American Red Cross	5,000
Synergy	5,000
MOCSA	1,000

Equipment Purchases

Park Improvements

Park/Trail Improvements

GIS	9,200
Wayside Horns	15,456
Storm Sirens	9,653
Codes Enforcement Vehicle	13,130
Speed Trailer	9,490
Public Safety Equipment	14,758
Public Safety Vehicles	105,991

Equipment Given to Other Governments	
Blade for 4610 tractor	unknown
7' Rhino flair mower	unknown
1984 Rhino brush hog mower	unknown
1997 scag mower	unknown
1984 Ford 4610 tractor	unknown
1989 pickup, plow & spreader	unknown

Major Thoroughfare/Infrastructure

Vivion Road	660,899
Street Maintenance Program	1,214,475
Scour Hole Repair	26,226
West Platte Road & Bridge	2,958,144
Northwood Rd	117,230
Downtown Improvements	1,495,100

Community Services	
Ambulance Services for Residents	48,946
Transit Services for Residents	38,062
City Wide Trash Collection	87,771
Residents Community Center	
Memberships	134,010
Horizon Development Commitment	
900 Acre Commercial/Industrial Park	14,454,957

Total for FY 2008-2009

Plaza Ribbon Cutting

21,571,587

63,971

SOURCE: City of Riverside



Vivion Road

Improvements Accomplished from Local Gaming Revenues





Renner Brenner Skate Park

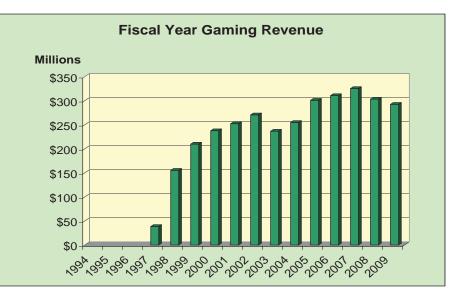


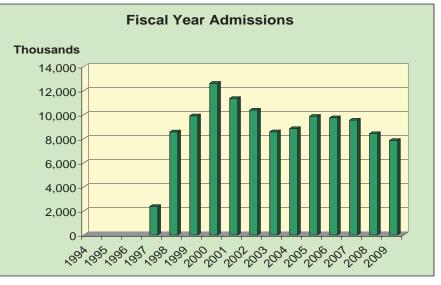
Harrah's Maryland Heights

General Manager: Michael St. Pierre 777 Casino Center Drive Maryland Heights, Missouri 63146 (314) 770-8100

Date Licensed: March 11, 1997 Gaming Space: 120,000 Square Feet Electronic Gaming Devices: 2,833 Table Games: 91 Buffet, (4) specialty restaurants, Coffee House & Deli 502-Room Hotel Meeting Space Parking Garage

Total Capital Investment in Property: \$ 536,549,066 Total Employee Compensation: \$52,458,000 Real Estate/Personal Property Tax: \$6,023,000 State Sales Tax: \$1,875,000 State Withholding Tax on Jackpots: \$ 2,600,388 Federal Withholding Tax on Jackpots: \$ 1,808,048 Charitable Donations: \$51,200 Total Employment: 1,616 Minority Employment: 683 Female Employment: 796









City of Maryland Heights

2009 General Fund Operating expenses-Police Department Other operating costs Total Operating Expenses Residential trash, recycling, and yard waste services Total General Fund 2009 Reserve Fund	\$1,300,000 800,000 2,100,000 1,670,000 3,770,000 315,000	In 2007 the City established the distribution of gaming taxes to funds based on the priorities established by the City Council. These priorities result in the allocation of 2009 gaming taxes as follows: <u>Government Center - Debt Service Fund</u> The first call on gambling taxes is the debt service requirement for the year on the Government Center Leasehold Revenue Bonds (Series 2003)	2009 Amount \$1,080,000
2009 Capital Improvement Projects Street maintenance-concrete and asphalt Local road improvements Dorsett Road/Progress Parkway (city share) Olive Blvd/Water Works Road (city share) Westline Industrial Pedestrian/Bike Trails (city share) City Hall/Police Station Debt Service* Public Works Dump Truck Computer Software Upgrades Capital improvement management	1,473,500 10,534,300 2,797,000 5,000,000 400,000 325,000 6,036,547 211,600 250,000 523,000	General Fund The second call on gaming taxes is the General Fund's requirement for funding which is the greater of 15% or \$2,100,000 General Fund An amount equal to the cost of residental trash collection, yard waste, and recycling services is the third priority of distribution Reserve Fund The fourth priority is a total of 2% of gaming taxes that shall be In the function of the December of the second	\$2,100,000 \$1,670,000 \$280,000
Total Capital Improvement Expenditures Total expenditures in 2009 of gaming funds 2009 Estimated gaming tax revenue Use of prior year's gaming taxes** Use of future year's gaming taxes*** Total Sources of gaming funds	27,550,947 \$31,635,947 \$14,000,000 12,635,947 5,000,000 \$31,635,947	placed in the city's Reserve Fund Capital Improvement Fund The next priority for funding is the city's capital improvements. The fund shall receive 53% of the gambling taxes less provision for the Government Center Debt Service Regional Infrastruture Fund If any funds remain, all shall be deposited in the Regional Infrastruture Fund Total	\$6,340,000 \$2,530,000 \$14,000,000

*--On April 1, 2009 the city redeemed all outstanding leasehold revenue bonds issued in 2003 for the construction of a new government center/police station. The use of 2009 gaming taxes of \$1,080,000 plus accumulated fund balances provided the resources less the remaining balance of funds in the construction fund and the debt service fund reserve.

**--Amounts that had accumulated in the City's Capital Improvement Fund, Reserve Fund and Regional Infrastructure Fund to finance projects in 2009.

***--Amounts advanced from the city's Reserve Fund that will be repaid from subsequent years gaming taxes.

SOURCE: City of Maryland Heights



Improvements Accomplished from Local Gaming Revenues Weldon Parkway

New Government Center

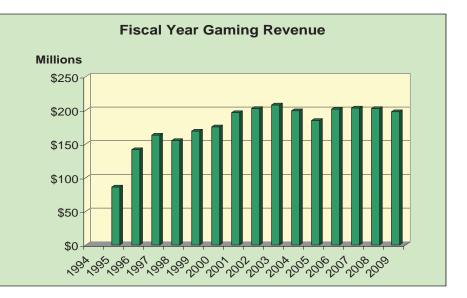


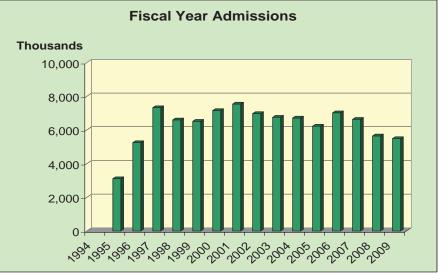
Harrah's North Kansas City

General Manager: Thomas Cook One Riverboat Drive North Kansas City, Missouri 64116 (816) 472-7777

Date Licensed: September 22, 1994 Gaming Space: 63,300 Square Feet Electronic Gaming Devices: 1,758 Table Games: 62 Buffet, (4) specialty restaurants, Coffee House 200-Room Hotel Meeting Space Parking Garage

Total Capital Investment in Property: \$ 331,474,604 Total Employee Compensation: \$44,061,000 Real Estate/Personal Property Tax: \$3,900,000 State Sales Tax: \$1,311,000 State Withholding Tax on Jackpots: \$1,334,229 Federal Withholding Tax on Jackpots: \$1,206,626 City Lease Payments: \$3,922,000 Charitable Donations: \$342,000 Total Employment: 1,261 Minority Employment: 411 Female Employment: 606









City of North Kansas City

0	rojected 2007-2008	Budgeted (2008-2009	E. Surge		Projected 2007-2008		Budgeted (2008-2009
Services			Equipment	•	400.005	•	
Public Relations			Administration	\$	486,035	\$	-
Regional Forensic Lab	\$ 55,000	\$ 55,000	Fire Department		542,868		88,500
Senior Citizen Program	5,000	5,000	Police Department		182,778		203,110
Winter Wonderland	9,436	11,000	Public Works Department		13,949		43,000
Snake Saturday Parade/BarBQ	52,942	50,000	Total Equipment	\$	1,225,630	\$	334,610
Summer Funfest - Cruise Night	9,000	12,000					
Business Council	3,500	26,000	Information Technology				
Safety Committee	3,000	3,500	Codes	\$	5,122	\$	-
Saturday in the Square	5,940	7,000	Fire Department		30,733		-
Employee Wellness Program	23,700	23,700	Police Department		3,236		221,780
Neighborhood Day	4,000	5,000	Interdepartmental		281,558		160,500
Friday in the Park	12,203	11,000	Total Information Technology	\$	320,650	\$	382,280
Total Public Relations	\$ 183,721	\$ 209,200					
			Total Infrastructure	\$	84,130	\$	1,635,000
Professional Services	\$ 166,993	\$ 277,200					
			Total Partnerships	\$	40,000	\$	60,000
Land Acquisition	\$ 533,529	\$ 13,840,000					
			Interfund Transfers Out				
Land Improvements	\$ 24,000	\$ 95,000	Transfer to Community Center	\$	1,093,000	\$	
			Transfer to Health Insurance Reserve		60,000		65,000
Facility Improvements			Transfer to Library		4,000		4,000
Fire Department	\$ 263,769	\$ 22,000	Transfer to Library Reserve		500,000		275,000
Administration	23,870	300,000	Transfer to Communications Fund		731,300		839,690
Public Works	10,000	15,000	Total Interfund Transfers Out	\$	2,388,300	\$	1,183,690
Total Facility Improvements	\$ 297,639	\$ 337,000	TOTAL EXPENDITURES	\$	5,264,592	\$	18,353,980

SOURCE: City of North Kansas City



Farmer's Market

Improvements Accomplished from Local Gaming Revenues





Friday in the Park

New Fire Truck

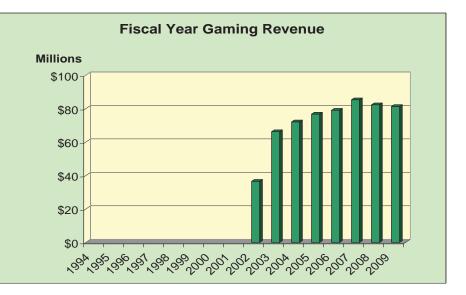


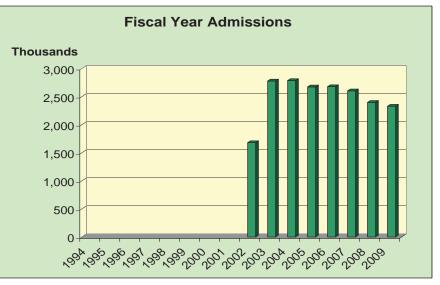
Isle of Capri - Boonville

General Manager: Barron Fuller 100 Isle of Capri Boulevard Boonville, MO 65233 (660) 882-1200

Date Licensed: December 6, 2001 Gaming Space: 28,000 Square Feet Electronic Gaming Devices: 983 Table Games: 21 Buffet, (1) Specialty Restaurant & Deli Meeting Space, Ballroom 120-Room Hotel

Total Capital Investment on Property: \$ 87,410,606 Total Employee Compensation: \$14,896,000 Real Estate/Personal Property Tax: \$934,000 State Sales Tax: \$249,500 State Withholding Tax on Jackpots: \$ 699,989 Federal Withholding Tax on Jackpots: \$ 1,080,563 Charitable Donations: \$29,162 Total Employment: 540 Minority Employment: 37 Female Employment: 228









City of Boonville

Expenditures	FY 2008-09	Expenditures		FY 2008-09
Audit fees	\$ 1,000	Wastewater Plant-Disinfection Project	\$	40,910
Howard County Sheriff's Department	\$ 31,250	Wastewater Systems-Sewer Mains	\$	253,469
Howard County Prosecuting Attorney	\$ 18,750	Summer Recreation Program	\$	7,519
New Franklin Police Department	\$ 12,500	Ball Field Turf Program	\$	5,860
Cooper County Sheriff's Department	\$ 43,750	Parks Department - Mower	\$	17,000
Cooper County Prosecuting Attorney	\$ 25,000	Tree Removal/Maintenance - Right of Ways	\$	16,986
Moniteau County Sheriff's Department	\$ 5,000	Lions Park Security Equipment	\$	621
Mustang	\$ 25,000	Swimming Pool - Joint Repair	\$	22,686
City of Blackwater	\$ 1,000	Police Cars (2)	\$	46,000
City of Otterville	\$ 1,000	Police Canine and Training	\$	10,259
City of Bunceton	\$ 1,000	Building Inspector - Computer Equipment	\$	1,388
City of Pilot Grove	\$ 2,000	Building Inspector - Map Cube	\$	2,100
City of Prairie Home	\$ 1,000	Building Inspector - Special Training	\$	3,728
Boonslick Y.M.C.A.	\$ 72,000	Administrative - Computer Equipment	\$	1,363
Boonslick Senior Center	\$ 15,000	City Services Building - Light Fixture	\$	323
C.C.B.C.	\$ 1,158	Fuel Dispenser - Emergency Power	\$	1,448
Unlimited Opportunities	\$ 9,000	Airport - New Credit Card Processor with Fuel Dispensers	\$	6,220
Friends of Historic Boonville	\$ 4,000	Troutdale Drainage - Final	\$	18,509
Babe Ruth League	\$ 15,435	Street Overlay Program	\$	442,856
Boonville Jaycees (Fireworks)	\$ 5,000	Sidewalk Match Program	\$	9,628
Neighbors Helping Neighbors	\$ 4,000	City Entrance Sign	\$	2,536
Transfer to General Fund (Operations)	\$ 770,000	Riviera Drive Street Project	\$	446,115
Debt Service Payment 2008 COP's	\$ 113,413	Demolition - (Fire Department) Houses	\$	11,980
Demolition/Nuisances Abatement	\$ 15,031	Energy Conservation - City Garage Lighting	\$	18,419
Insurance-Kemper	\$ 22,052	Planning Related Expenditures	\$	56,424
Water Tower	\$ 15,083	ADA Project	\$	18,698
Industrial Park-Lift Station	\$ 22,095	Equipment Replacement	\$	162,003
Water Plant-CO ₂ Injection Project	\$ 34,864	Rankin Mill Road Project	\$	8,067
Water Plant-Short Circuiting Basin Work	\$ 15,213	Johnston Fieldhouse - Roof	\$	62,009
Water Plant-Erosion Control Waste Discharge	\$ 287,402	Fourth Street Project	\$	241,169
Water Plant-Special Testing re: New Process	\$ 22,282	Airport AWOS Easements	\$	22,019
Water Plant-Spare Bowl Assembly	\$ 29,703	Rolling Hills - Bank Stabilization	\$	5,896
Water Plant-Basement Heaters	\$ 290	Grinding - Yard Waste Lot	\$	9,000
Water Plant-Clearwell Cleaning and Repair	\$ 24,700	Special Election Costs	\$	24,968
Water Plant-Concrete Rear Lot (Partial)	\$ 25,040	Other Small Items Combined	\$	76,359
Water Plant-Box for Filter Waste Discharge	\$ 15,588		TOTAL \$	3,781,134

SOURCE: City of Boonville



Improvements Accomplished from Local Gaming Revenues Erosion Control at Water Plant Riveria Drive

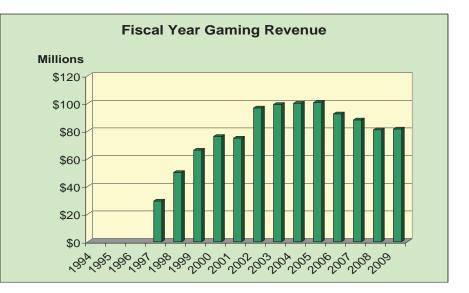


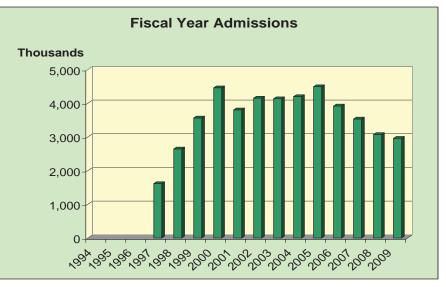
Isle of Capri - Kansas City

General Manager: Brian Watts 1800 E. Front Street Kansas City, Missouri 64120 (816) 855-7777

Date Licensed: June 6, 2000 Gaming Space: 45,300 Square Feet Electronic Gaming Devices: 1,242 Table Games: 27 Buffet, (1) Specialty Restaurant & Deli Parking Garage

Total Capital Investment in Property: \$ 67,475,600 Total Employee Compensation: \$19,480,000 Real Estate/Personal Property Tax: \$788,800 State Sales Tax: \$398,900 State Withholding Tax on Jackpots: \$ 513,477 Federal Withholding Tax on Jackpots: \$ 323,727 City Lease Payments: \$2,550,000 Charitable Donations: \$87,000 Total Employment: 506 Minority Employment: 254 Female Employment: 237









City of Kansas City, MO

Equipment	Adopted FY 2008-09	Adopted FY 2009-10
General Services		
City Fleet Replacement	\$1,746,611	\$3,500,552
Subtotal:	\$1,746,611	\$3,500,552
Total Equipment Replacement	\$1,746,611	\$3,500,552
Capital Maintenance		
Roadways and Street Markings		
Street Resurfacing	\$493,448	\$0
Parks Roads and Parking Lots	\$183,848	\$950,000
Boulevard Reconstruction	\$689,429	\$0
Neighborhood Sign Replacement	\$91,924	\$0
Subtotal:	\$1,458,649	\$950,000
Streetlight System		
Tree Trimming	\$459,619	\$0
MOPUB Streetlight Purchase	\$256,875	\$0
Streetlight Upgrade Debt Service	\$10,390,214	\$9,371,348
Subtotal:	\$11,106,708	\$9,371,348
Public Facilities		
City Market Debt Retirement	\$131,056	\$0
Park Maintenance	\$2,026,480	\$1,300,000
Swimming Pool Maintenance	\$137,886	\$323,100
City Fountain Maintenance	\$91,924	\$250,000
Park Facilities Improvements	\$597,505	\$1,105,000
Tree Trimming	\$727,923	\$1,000,000
Subtotal:	\$3,712,774	\$3,978,100
Capital Maintenance Total:	\$16,278,131	\$14,299,448
Total Gaming Funds Allocated:	\$18,024,742	\$17,800,000

SOURCE: City of Kansas City



Park Roads & Streetlighting Improvements

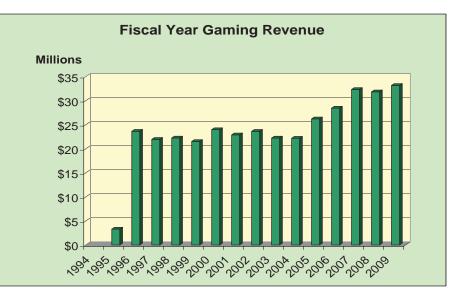
Improvements Accomplished from Local Gaming Revenues

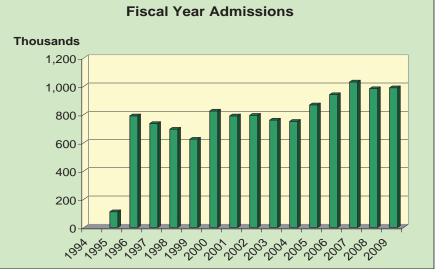
Lady Luck of Caruthersville

General Manager: Lyle Randolph 777 E. 3rd Street Caruthersville, Missouri 63830 (573) 333-1000

Date Licensed: April 27, 1995 Gaming Space: 21,400 Square Feet Electronic Gaming Devices: 600 Table Games: 17 (1) Specialty Restaurant RV Park (27-space)

Total Capital Investment in Property: \$ 49,426,729 Total Employee Compensation: \$8,887,000 Real Estate/Personal Property Tax: \$333,000 State Sales Tax: \$96,000 State Withholding Tax on Jackpots: \$144,706 Federal Withholding Tax on Jackpots: \$127,400 City Lease Payments: \$108,000 Charitable Donations: \$22,800 Total Employment: 326 Minority Employment: 101 Female Employment: 189









City of Caruthersville

GAMING REVENUE EXPENDITURES	2006-07	2007-08	2008-09	200	9-10 Budget
Drainage					
Drainage		\$ 575,907.50	\$ 610,733.80	\$	200,000.00
Water/Wastewater Improvements					
Water Tower Maintenance		\$ 12,646.00			
Sewer Line Replacement			\$ 229,545.50		
Lift Station Replacement		\$ 301,795.58			
Street Improvements					
Miscellaneous Street Improvements	\$ 18,431.98	\$ 27,879.18		\$	200,000.00
Public Safety					
CIF Funding	\$ 7,377.68	\$ 10,000.00			
Additional Police Officers	\$ 93,871.56		\$ 97,233.21	\$	100,333.56
Fire Department Equipment				\$	25,000.00
Humane Shelter Building		\$ 4,120.00			
Police Computer Software		\$ 16,476.13			
Police Equipment			\$ 13,546.39	\$	78,000.00
Other Infrastructure					
Sidewalks	\$ 1,392.50	\$ 725.00	\$ 1,272.40	\$	10,000.00
Airport Improvements			\$ 150,000.00		
Downtown Redevelopment			\$ 43,820.63		
Yardwaste Site			\$ 69,378.22	\$	10,000.00
Demolition due to Tornado		\$ 41,500.00			
Riverfront Development			\$ 150,000.00	\$	25,000.00
Cemetery Fencing	\$ 21,395.84				
Roof at Armory Building				\$	40,000.00
Replace Phone System for City Hall				\$	35,000.00
TOTAL	\$ <u>142,469.56</u>	\$ <u>991,049.39</u>	\$ 1,365,530.15	<u>\$</u>	723,333.56

SOURCE: City of Caruthersville



Improvements Accomplished from Local Gaming Revenues Upgraded Weapons for Police Officers

> New Streetlights in Downtown Area



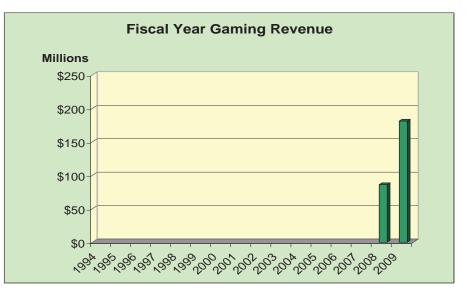


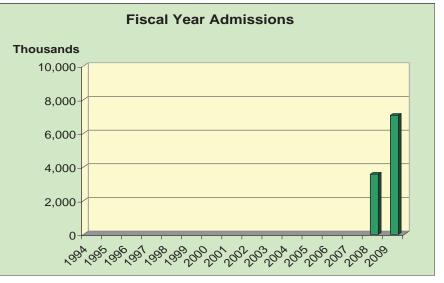
Lumière Place

General Manager: Todd George 999 N. Second Street St. Louis, MO 63102 (314) 881-7777

Date Licensed: December 19, 2007 Gaming Space: 75,000 Square Feet Electronic Gaming Devices: 2,026 Table Games: 68 Buffet, (4) Specialty Restaurants, Coffee House Meeting Space, Ballroom 294-Room Hotel Parking Garage

Total Capital Investment on Property: \$ 563,281,800 Total Employee Compensation: \$36,274,000 Real Estate/Personal Property Tax: \$5,733,000 State Sales Tax: \$839,000 State Withholding Tax on Jackpots: \$ 955,387 Federal Withholding Tax on Jackpots: \$ 840,855 Charitable Donations: \$165,600 Total Employment: 1,343 Minority Employment: 716 Female Employment: 592









Three Primary Sources:

2% AGR Tax: Allocated to support police patrols, fire department marine unit supplies and conduct public safety related capital improvements on the riverfront.

Admission Fee: Allocated to the City's Capital Fund. These funds are budgeted each year for items such as arterial street paving, bridge repair, rolling stock replacement, public building improvements, etc.

Port Authority Lease (2% of AGR): In addition to gaming taxes, this revenue is in the form of a lease payment paid to the Port Authority. These funds are generally appropriated for for furthering housing and economic development efforts of the St. Louis Development Corporation (SLDC).

		FY06	FY07		FY08		FY09b		FY10b
Public Safety									
Payment to Port Authority		\$ 197,429	\$ 140,110	\$	140,000	\$	140,000	\$	140,000
Police Patrols		\$ 950,000	\$ 1,350,000	\$	1,350,000	\$	2,350,000	\$	5,200,000
Fire Department Marine Unit Supplies		\$ 31,159	\$ 21,433	\$	21,184	\$	25,000	\$	25,000
Flood Wall Improvements		\$ -	\$ -	\$	-	\$	1,000,000	\$	1,000,000
	Subtotal	\$ 1,178,588	\$ 1,511,543	\$	1,511,184	\$	3,515,000	\$	6,365,000
Capital Improvements									
Capital Fund Contribution		\$ 3,700,000	\$ 2,700,000	\$	4,200,000	\$	5,750,000	\$	8,350,000
	Subtotal	\$ 3,700,000	\$ 2,700,000	\$	4,200,000	\$	5,750,000	\$	8,350,000
Economic Development									
Payment to Port Authority		\$ 102,571	\$ 59,890	\$	460,000	\$	760,000	\$	860,000
SLDC Economic Development		\$ 1,500,000	\$ 1,500,000	\$	700,000	\$	700,000	\$	460,000
	Subtotal	\$ 1,602,571	\$ 1,559,890	\$	1,160,000	\$	1,460,000	\$	1,320,000
	Total	\$ 6,481,159	\$ 5,771,433	\$	6,871,184	\$	10,725,000	\$	16,035,000

SOURCE: City of St. Louis

North Municipal Dock Warehouse

Improvements Accomplished from Local Gaming Revenues

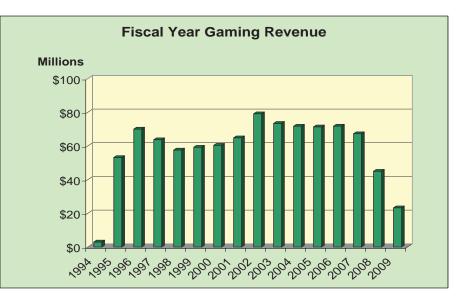


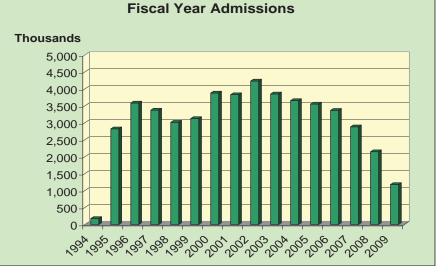
President Casino

General Manager: Chris Strobbe 1000 N. Leonor K. Sullivan Blvd. St. Louis, Missouri 63102 (314) 622-3000

Date Licensed: May 27, 1994 Gaming Space: 53,800 Square Feet Electronic Gaming Devices: 696 Table Games: 9

Total Capital Investment of Property: \$ 17,825,000 Total Employee Compensation: \$10,800,000 Real Estate/Personal Property Tax: \$299,000 State Sales Tax: \$71,500 State Withholding Tax on Jackpots: \$ 116,655 Federal Withholding Tax on Jackpots: \$ 177,578 City Lease Payments: \$465,000 Charitable Donations: \$52,200 Total Employment: 239 Minority Employment: 145 Female Employment: 113









City of St. Louis

Three Primary Sources:

2% AGR Tax: Allocated to support police patrols, fire department marine unit supplies and conduct public safety related capital improvements on the riverfront.

Admission Fee: Allocated to the City's Capital Fund. These funds are budgeted each year for items such as arterial street paving, bridge repair, rolling stock replacement, public building improvements, etc.

Port Authority Lease (2% of AGR): In addition to gaming taxes, this revenue is in the form of a lease payment paid to the Port Authority. These funds are generally appropriated for for furthering housing and economic development efforts of the St. Louis Development Corporation (SLDC).

		FY06			FY07		FY08		FY09b		FY10b
Public Safety											
Payment to Port Authority		\$	197,429	\$	140,110	\$	140,000	\$	140,000	\$	140,000
Police Patrols		\$	950,000	\$	1,350,000	\$	1,350,000	\$	2,350,000	\$	5,200,000
Fire Department Marine Unit Supplies		\$	31,159	\$	21,433	\$	21,184	\$	25,000	\$	25,000
Flood Wall Improvements		\$	-	\$	-	\$	-	\$	1,000,000	\$	1,000,000
	Subtotal	\$	1,178,588	\$	1,511,543	\$	1,511,184	\$	3,515,000	\$	6,365,000
Capital Improvements											
Capital Fund Contribution		\$	3,700,000	\$	2,700,000	\$	4,200,000	\$	5,750,000	\$	8,350,000
	Subtotal	\$	3,700,000	\$	2,700,000	\$	4,200,000	\$	5,750,000	\$	8,350,000
Economic Development											
Payment to Port Authority		\$	102,571	\$	59,890	\$	460,000	\$	760,000	\$	860,000
SLDC Economic Development		\$	1,500,000	\$	1,500,000	\$	700,000	\$	700,000	\$	460,000
	Subtotal	\$	1,602,571	\$	1,559,890	\$	1,160,000	\$	1,460,000	\$	1,320,000
	Total	\$	6,481,159	\$	5,771,433	\$	6,871,184	\$	10,725,000	\$	16,035,000

SOURCE: City of St. Louis

1st Street Stormwater Project

Improvements Accomplished from Local Gaming Revenues

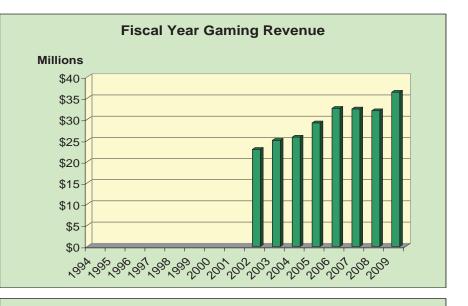


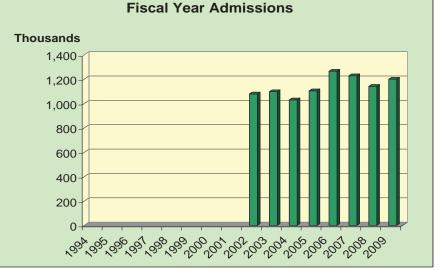
Terrible's Mark Twain Casino

General Manager: Gerry Smriga 104 Pierce Street LaGrange, Missouri 63448 (573) 655-4770

Date Licensed: February 1, 2005 Gaming Space: 18,000 Square Feet Electronic Gaming Devices: 650 Table Games: 14 (1) Specialty Restaurant Meeting Space

Total Capital Investment in Property: \$ 18,985,759 Total Employee Compensation: \$6,511,000 Real Estate/Personal Property Tax: \$321,000 State Sales Tax: \$108,000 State Withholding Tax on Jackpots: \$ 179,214 Federal Withholding Tax on Jackpots: \$ 366,101 Charitable Donations: \$3,100 Total Employment: 243 Minority Employment: 16 Female Employment: 139









City of LaGrange

Department	2008/ 2009 Adopted Budget
Parks / Recreation Boat Ramp and Dock Antique Lighting + Sidewalks	\$95,000 \$37,000
Streets Paver and Bucket Truck	\$80,000
Water New Water Lines (part of 5 year program) Painting of Water Tower Generators for Water Supply	\$20,000 \$200,000 \$35,000
Wastewater New Sewer Treatment Plant (finishing construction) (payment for this project shall be ongoing for two more years)	\$611,000
Public Safety Equipment-turnout-gear, hoses, thermo camera etc Fire Department Building Addition	\$56,750 \$40,000

Total

\$1,174,750

SOURCE: City of LaGrange



Painting of Water Tower



New Sewer Treatment Plant Finished

Improvements Accomplished from Local Gaming Revenues



New Streetlights

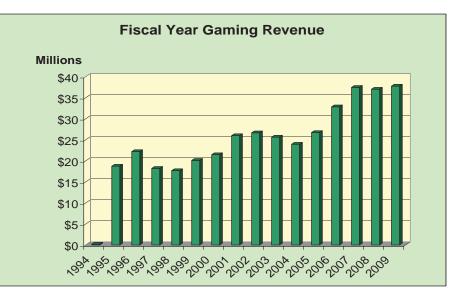


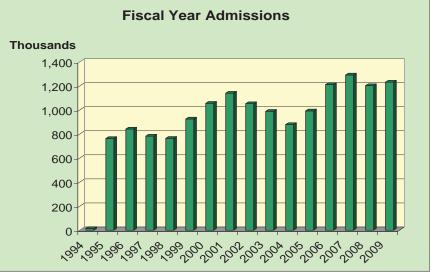
Terrible's St. Jo Frontier Casino

General Manager: Craig Travers 777 Winners Circle St. Joseph, Missouri 64505 (816) 279-5514

Date Licensed: February 1, 2005 Gaming Space: 18,000 Square Feet Electronic Gaming Devices: 550 Table Games: 11 Buffet & (1) Specialty Restaurant Meeting Space

Total Capital Investment in Property: \$ 32,400,000 Total Employee Compensation: \$8,065,000 Real Estate/Personal Property Tax: \$284,400 State Sales Tax: \$239,000 State Withholding Tax on Jackpots: \$ 180,757 Federal Withholding Tax on Jackpots: \$ 334,902 City / County Lease Payments: \$862,000 Charitable Donations: \$25,000 Total Employment: 284 Minority Employment: 14 Female Employment: 150







City of St. Joseph

CATEGORY	FY2007/08	FY2008/09
Festival / Celebrations	63,990	63,500
Downtown Clean up Program	9,700	9,700
Infrastructure:		
Hike & Bike Trails	87,000	56,560
Downtown Streetscape Proj (7th St.)	91,955	0
Civic Center War Memorial Repair	2,679	0
Nature Center	500,000	102,850
Living History Preserve Project	0	48,293
Horace Mann Priority Repairs	6,000	0
Major Parking Garage repairs & equipment	20,000	0
Phil Welch Stadium Renovations	0	598,266
Parking Lot Renovation-Law Enf. Bldg	200,000	0
Projects for a Better Historic Preservation/		
Property Maintenance Activity	0	165,084
Economic Development:		
Professional Services - Outside Legal Issues	100,000	99,165
Chamber of Commerce - Marketing Campaign	25,000	25,000
C of C - Economic Development Contract	160,000	165,000
Downtown Partnership Contract	21,500	22,500
Industrial Life Science Institute	0	40,000
Ferguson Group	24,000	18,933
MO-KAN	25,000	25,000
Professional Services-City initiated TIF proj.	30,900	64,730
Gov. Blunt DREAM Initiative Match	15,000	15,000
Shop St. Joseph Campaign	0	2,000
Tour of Missouri	0	15,000
Vehicles/Minor Equipment/Computer Equip	37,000	6,275
Other:		
Public Awareness/Education	45,677	50,000
City's Rosecrans Airport-Operations Support	100,000	0
Gaming Portion of State Petition Audit Cost	0	8,000
YMCA - Emergency Elevator Repair	0	33,040
Teen Community Awareness Programm	0	3,000
Coleman Hawkins Statue	0	500
Greater St. Joseph Strategic Plan	0	12,000
Legislative Lobbyist	9,900	9,900
Total Expenditures	1,575,301	1,659,296

SOURCE: City of St. Joseph



Improvements Accomplished from Local Gaming Revenues

Remington Nature Center

Phil Welch Stadium



Buchanan County

	2007 ACTUAL			2008 ACTUAL	2009			
	EXPENDITURES			(PENDITURES	BUDGET			
Data Processing								
Computer Equip/Service	\$	119,512.24	\$	0.00	\$	0.00		
Health and Welfare								
Social Welfare Board	\$	230,000.00	\$	245,000.00	\$	245,000.00		
Health Department		135,787.32		124,471.71		135,787.32		
Mercy Hosptial		15,000.00		15,000.00		15,000.00		
Public Services								
Extension Council	\$	92,900.04	\$	92,900.04	\$	92,900.00		
Soil & Water Conserv.		10,000.00		10,000.00		10,000.00		
General Accounts								
Community Support	\$	130,069.27	\$	96,818.79	\$	40,000.00		
Public Defender Lease		36,666.31		43,880.07		46,500.00		
Hazmat Team Expenses		0.00		4,974.00		0.00		
General Expenses		29,328.00		114,557.33		73,199.34		
Postage		40,099.52		0.00		0.00		
Professional Services		165,803.10		145,323.35		120,000.00		
Empower Plant		0.00		100,000.00		0.00		
Pre-Placement Physicals		0.00		0.00		0.00		
Tower Expenses		39,044.91		184,000.00		271,160.00		
General Fund Admin Fee		0.00		0.00		489,440.00		
TOTAL	\$	1,044,210.71	\$	1,176,925.29	\$	1,538,986.66		

SOURCE: Buchanan County

Fiscal Year 2009 Project Summary

Female Salaried Employees	8	104	11	19	88	25	39	103	66	44	20	<u>18</u>	732
Female Employment	113	767	528	150	606	189	237	926	796	228	139	592	5,271
Minority Salaried Positions	31	98	66	2	27	11	19	54	47	5	-	59	331
Minority Employees	145	587	385	14	411	101	254	757	683	37	16	716	4,106
City Lease Payments	\$ 465,000	ج	\$ 5,050,000	\$ 862,000	\$ 3,922,000	\$ 108,000	\$ 2,550,000	\$ 233,000	- \$	- \$	· \$	ج	\$ 13,190,000
Char itable Donations	\$ 52,200	\$ 344,000	\$ 295,000	\$ 25,000	\$ 342,000	\$ 22,800	\$ 87,000	\$ 398,000	\$ 51,200	\$ 29,162	\$ 3,100	\$ 165,600	\$ 1,815,062
State Sales Tax	\$ 71,500	<mark>6,354,000</mark> \$ 2,626,000	\$ 874,000	\$ 239,000	3,900,000 \$ 1,311,000	96,000	398,900	5,809,000 \$12,450,000	\$ 1,875,000	0 \$ 249,500	0 \$ 108,000	\$ 839,000	\$ 21,137,900
Real Estate Property Tax	\$ 299,000	\$	\$ 2,987,000	\$ 284,400	\$	\$ 333,000	\$ 788,800	s	\$ 6,023,000	\$ 934,000	\$ 321,000	\$ 5,733,000	\$ 33,766,200
Total Employee Compensation	\$ 10,800,000	\$ 57,939,000	\$ 36,990,000	\$ 8,065,000	\$ 44,061,000	\$ 8,887,000	\$ 19,480,000	\$ 50,320,000	\$ 52,458,000	\$ 14,896,000	\$ 6,511,000	\$ 36,274,000	\$ 346,681,000 \$ 33,766,200 \$ 21,137,900 \$ 1,815,062 \$ 13,190,000
	1.36%	17.43%	11.64%	2.22%	11.61%	1.95%	4.79%	14.30%	17.15%	4.77%	2.14%	10.65%	100%
ADMISSION FEES GAMING TAX PERCENTAGE OF PERCENTAGE OF STATE TOTAL STATE TOTAL	2.25%	16.98%	10.78%	2.35%	10.49%	1.89%	5.66%	14.32%	15.02%	4.45%	2.29%	13.51%	100%
GAMING SPACE (SQ FT)	53,800	130,000	62,000	18,000	63,300	21,400	45,300	140,000	120,000	28,000	18,000	75,000	774,800
SLOT MACHINES	969	3,015	1,962	550	1,758	600	1,242	2,997	2,833	983	650	2,026	19,312
TABLE	6	6	47	11	62	17	27	75	91	21	14	68	532
EMPLOYEES	239	1,636	1,019	284	1,261	326	506	1,948	1,616	540	243	1,343	10,961
ESTIMATED CAPITAL INVESTMENT *	\$ 17,825,000	61,369,303 \$ 749,189,839	\$ 220,833,710	\$ 32,400,000	\$ 331,474,604	\$ 49,426,729	\$ 67,475,600	50,338,810 \$ 245,987,272	\$ 536,549,066	\$ 87,410,606	\$ 18,985,759	\$ 563,281,800	\$ 2,920,839,985
GAMING TAX (b)	\$ 4,804,539		\$ 40,965,681	\$ 7,798,105 \$	\$ 40,888,999 \$	\$ 6,854,801	16,847,883		\$ 60,363,350	\$ 16,802,686 \$	\$ 7,525,602 \$	37,496,270	\$ 352,056,030
ADJUSTED GROSS RECEIPTS	23,263,288	296,994,459	198,207,364	37,742,617 \$	197,849,583 \$	33,166,516	81,509,413	243,704,612 \$	292,365,125	81,316,067 \$	36,412,834 \$	181,173,805	104,673,230 \$ 1,703,705,683 \$ 352,056,030 \$ 2,920,839,985
ADMISSION FEES (a) GF	\$ 2,358,894 \$	\$ 1 7,774,776 \$	\$ 11,286,660 \$	\$ 2,461,974 \$	\$ 10,975,670 \$	\$ 1,978,388 \$	\$ 5,920,966 \$	\$ 14,988,918 \$	\$ 15,726,306 \$	\$ 4,659,286 \$	\$ 2,400,114 \$	\$ 14,141,278 \$	
ADMISSIONS	1,179,447	8,887,388	5,643,330	1,230,987	5,487,835 \$	989,194	2,960,483	7,494,459 \$	7,863,153	2,329,643	1,200,057	7,070,639	52,336,615 \$
OPENING DATE	27-May-94	27-May-94	22-Jun-94	24-Jun-94	22-Sep-94	27-Apr-95	18-Oct-96	r 16-Jan-97	11-Mar-97	06-Dec-01	25-Jul-01	19-Dec-07	
CASINO/LOCATION	President Casino	Ameristar Casino St. Charles	Argosy Riverside Casino	Terrible's St. Jo Frontier Casino	Harrah's North Kansas City	Lady Luck of Caruthersville	Isle of Capri – Kansas City	Ameristar Casino Kansas City	Harrah's Maryland Heights	Isle of Capri – Boonville	Terrible's Mark Twain Casino	Lumiere Place	GRAND TOTALS

 Figures reflect the current operating property amounts as reported to MGC.
 (a) 50% of Admission Fees go to the State, with the remaining 50% to the Local Home Dock.
 (b) 90% of Garning Taxes go to the State, with the remaining 10% to the Local Home Dock. The figures published in this report are subject to adjustment.



Missouri Gaming Commission



2 0



9

0