Missouri Gaming Commission





2010













Annual Report



The Missouri Gaming Commission will strive to promote a positive impact on the State while ensuring the integrity of charitable and commercial gaming.

MGC Mission Statement

Visit Us At:

http://www.mgc.dps.mo.gov

http://www.showmegaming.com




Table of Contents

Message from the Chairman	4
Commissioners	5
Message from the Executive Director	
Organizational Chart	8
Gaming Taxes & Admissions	9
Money to Worthy Causes	10
Report on Competitiveness	12
Economic Impact	13
Charitable Gaming	14
Missouri State Highway Patrol	16
Disassociated Persons Program	18
Licensing	18
List of Excluded Persons	18
Fund Balance Report	19
FY 2010 Operation Results	
Ameristar Casino Kansas City	20
City of Kansas City	21
Ameristar Casino St. Charles	22
City of St. Charles	23
Argosy Riverside Casino	24
City of Riverside	25
Harrah's Maryland Heights	26
City of Maryland Heights	27
Harrah's North Kansas City	
City of North Kansas City	29
Isle of Capri - Boonville	30
City of Boonville	31
Isle of Capri - Kansas City	32
City of Kansas City	33
Lady Luck of Caruthersville	34
City of Caruthersville	35
Lumière Place	36
City of St. Louis	37
President Casino	38
City of St. Louis	39
River City Casino	40
St. Louis County	41
Terrible's Mark Twain Casino	42
City of LaGrange	43
Terrible's St. Jo Frontier Casino	44
City of St. Joseph	45
Buchanan County	46
Fiscal Year 2010 Project Summary	47



Message from the Chairman



In the spring, the Governor appointed Jack Merritt (Springfield) and Barrett Hatches (Kansas City) to the Missouri Gaming Commission. As we welcome the new Commissioners who have gone through orientation and are ready to embark upon the challenges ahead, I want to also thank and congratulate outgoing Commissioners Suzanne Bradley and Larry Plunkett. Their contributions to the State have been many and I know they will continue as community leaders in other capacities.

FY10 witnessed a transition in the gaming industry which resulted from repeal of the loss limit and the identification requirement. This leveled the playing field with other states and resulted in an increase in patrons and adjusted gross receipts. Our enforcement agents were on-guard for money laundering and other white-collar crime that might result from higher stakes, and to date we have not seen an increase in criminal activity. The exact impact on the State in terms of tax receipts is hard to measure because of the economic downturn.

Another factor impacting revenues was the opening in March of Pinnacle's River City Casino in South St. Louis County. Patron interest and expenditure were surprisingly high. While the other St. Louis casinos saw a dip, the overall increase in the St. Louis region for Missouri casinos exceeded six percent.

Another variable in analyzing the St. Louis market is the closing of the President Casino as of July 1, 2010. With the passage of Proposition A which called for a cap on the number of casinos at thirteen, it was incumbent upon the Commission to make sure each license was utilized in the best interests of the State. An extensive and comprehensive procedure was established to issue the license which resulted from the President's closing. Market studies have been submitted by existing Missouri casino companies. The Department of Economic Development researchers and economists will advise the Commission on the proposals and location for the available license. This analysis should give the Commission a reading on whether the St. Louis and Kansas City markets are saturated or whether one of the proposals submitted in a metro area would be in the best interests of the State. Cape Girardeau and other out-state jurisdictions have also indicated an interest, all of which will be analyzed and digested by the Commission in making a determination in FY11. The Commission will analyze market studies, economic analyses, matrixes, and other available information to determine whether the thirteenth license should be issued now or held in abeyance. Our goal is to take action before the end of calendar year 2010.

The AGR tax is now 21% with 10% of the receipts going to the dock cities. The remainder, which exceeds \$330 million, directly funds education. There is also a \$2, per two hour, admissions fee per patron which dates back to the time when the casinos were riverboats which cruised for two hours. Subsequently the Constitution was changed to allow the boats to stay in moats, yet the casinos still pay \$2 every two hours. The admissions tax yields roughly \$100 million, with half going to the dock cities and half going to the State.

The Missouri Gaming Commission will have a new Executive Director as of July 1st. Roger Stottlemyre is a former Superintendent of the Missouri State Highway Patrol and has been the MGC Deputy Director of Enforcement for the past four years. Outgoing Executive Director Gene McNary is to be commended for a job well done. It will be a seamless transition into FY11.

Commissioners

James L. Mathewson, Chairman



Jim Mathewson (Sedalia) was born and raised in Warsaw, Missouri. A veteran of the U.S. Army, he was first elected to serve in the Missouri House of Representatives in 1974, and was re-elected to the House twice. In 1980 he was elected as a State Senator and served for twenty-four years. He served eight years as President Pro Tem of the Senate. Jim Mathewson has received many honors including the "Friends of Education Award" from the Missouri School Boards Association. He is the past owner of National Valuation Services in Sedalia, Springfield and Independence, and the past president of Mathewson Broadcasting. He is active in the community and an avid sportsman.

Noel J. Shull



Noel J. Shull (Kansas City) has extensive experience in the financial services industry, primarily in the commercial lending area. He has served Missouri Bankers Association as Chairman of Governmental Affairs Committee. The U.S. Small Business Administration National Advisory Council Chairman appointed him Chairman of the Access to Capital Committee in 1988 and 1996. He has served on the board of directors for several banking institutions. He received an undergraduate degree from UMC in finance and real estate and a graduate degree in banking from Southwestern Graduate School of Banking at Southern Methodist University in Dallas, Texas. Shull is a past recipient of the U.S. Small Business Administration Regional Financial Services Advocate of the year award and the Kansas City University of Missouri-Columbia Business Alumni Chapter, 2004 Alumni of the Year award.

Darryl T. Jones



Darryl T. Jones (St. Louis) was formerly employed by Southwestern Bell Telephone Company for 15 years as a planning and design engineer and later as a financial analyst. Mr. Jones formed his own foodservice management company known as TRI-TEC, Inc. Over the past 10 years he has strategically formed joint-venture partnerships with some of the giants of the foodservice industry including Levy Restaurants in operating the foodservice at America's Center, HMSHost in operating the foodservice for Lambert International Airport, and Aramark in operating foodservice at St. Louis Correctional facilities. He serves as Trustee with Fontbonne University and is on the Board of Directors of St. John's Mercy Foundation. Jones also serves on the Board of Directors of Our Little Haven and on the Advisory Committee of Missouri Jesuit Provincial Investment Committee.

Larry W. Plunkett



Larry W. Plunkett Sr. (Greenville) served in the United States Air Force and was subsequently appointed to the Missouri State Highway Patrol where he served with distinction for 30 years during which time he developed expertise in narcotics investigation, criminal investigation and as a polygraph examiner. He was then elected to two terms as Sheriff of Wayne County, Missouri. On January 1, 2005 he founded Misdemeanor Probation Services Inc., which provides supervision of persons placed on misdemeanor probation by the Courts in the 42nd Judicial Circuit, State of Missouri. He has served on the School Board of the Greenville R-II School District, and is a reserve deputy sheriff in Wayne County, Missouri.

Suzanne Bocell Bradley



Suzanne Bocell Bradley (St. Joseph) is an attorney with Polsinelli Shughart, P.C. Mrs. Bradley holds a bachelor's degree in education from the University of Kansas and a Juris Doctorate from the University of Missouri-Kansas City. Her experience includes a diversified general practice with an emphasis in wills and trusts, real estate and family matters. She has practiced law in Missouri since 1976 and has served as a Substitute Municipal Judge since 1986. Mrs. Bradley is a member of the Missouri Bar Board of Governors and a number of civic organizations.

Barrett Hatches



Dr. Barrett Hatches (Kansas City) is the owner of Hatches Consulting, LLC, and the president and principal owner of BHMM Energy Services. Dr. Hatches is a 1977 graduate of Jackson State University, a 1995 graduate of Webster University with a Masters of Arts in Management and a 2009 graduate of Jackson State University with a Ph.D. in Urban Leadership and Higher Education. Dr. Hatches serves as Chairman of the Board for the Full Employment Council. In addition, he serves on the boards of the Urban League of Greater Kansas City, Kansas City Hospice, and the Missouri Primary Care Association.

Jack Merritt



Jack Merritt (Republic) is former Greene County Sheriff. During his two terms as sheriff, he obtained grants to fund mobile data terminals in all patrol vehicles, and grants to enhance DWI enforcement in Greene County. Jack Merritt is a former member of the Missouri State Highway Patrol, achieving the rank of Captain and retiring after 27 years. He has also been employed by the Missouri Attorney General's Office as a Consumer Fraud Investigator. Jack Merritt has served on boards for the United Way, the Victim's Center, Family Violence Center, and the Child Advocacy Center.

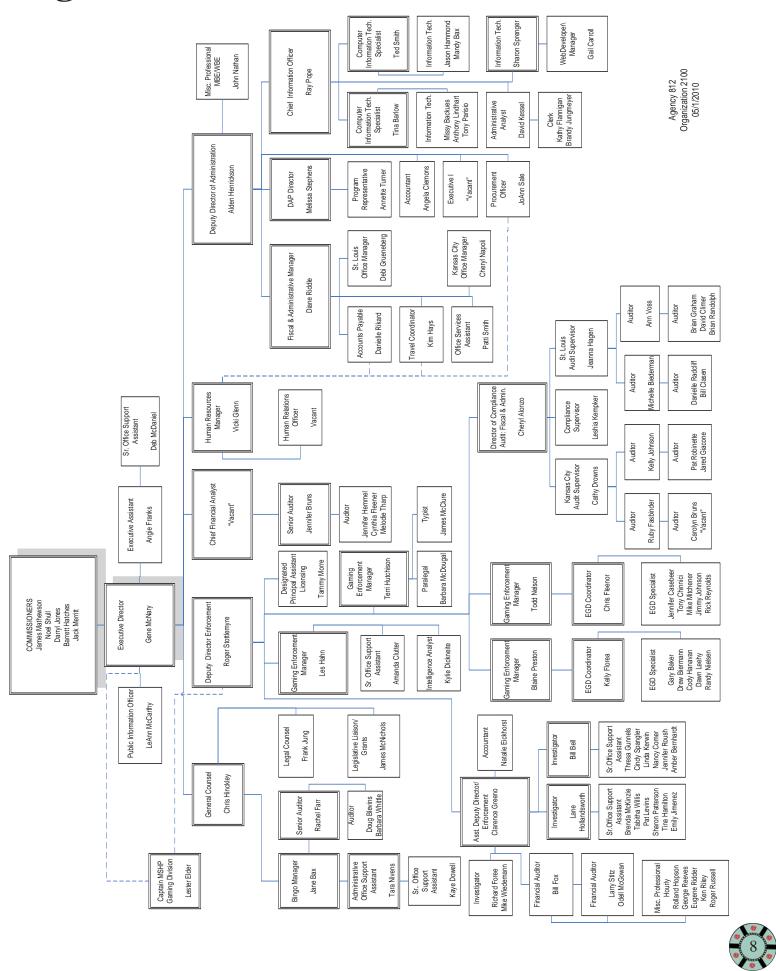
Message from the Executive Director



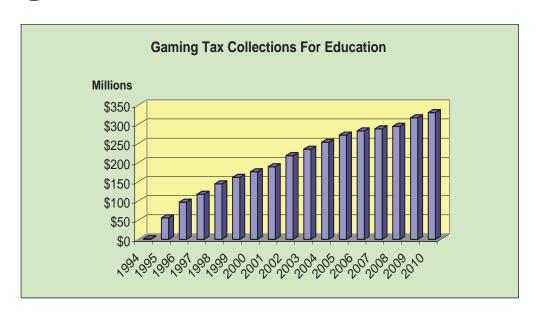
I have enjoyed my four years as Executive Director immensely and extend my gratitude to the extremely talented MGC staff. Our relations with the industry, dock cities, State and all with whom we interact have been excellent. I'm proud of the MGC staff and you can count on their outstanding performance in the years ahead. You can bet on it!

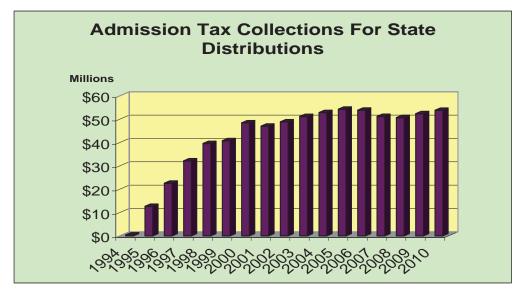


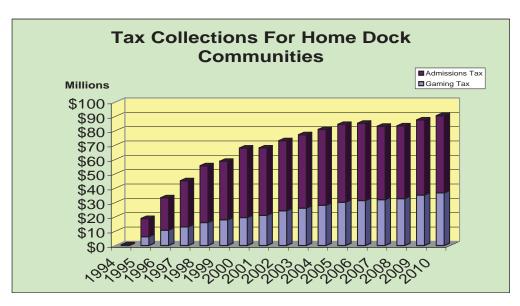
Organizational Chart



Gaming Taxes & Admissions









Money to Worthy Causes



Veterans
Commission
Capital
Improvement
Trust Fund



Missouri National Guard Trust Fund



Access Missouri Financial Assistance Fund



Early Childhood Development, Education and Care Fund



Compulsive Gamblers Fund

\$6,000,000.00

\$4,000,000.00

\$5,000,000.00

\$30,187,344.07

\$449,829.88

	Missouri Gaming Commission						
	Summary of Fund Transfers from Gaming Commission Fund						
	Veterans	,	Mo College	Early Childhood			
Fiscal Year of	Commission Capital	Missouri National	Guarantee / Access	Development,	Compulsive	Totals	
Transfer	Improvement Trust	Guard Trust Fund	Missouri Financial	Education and Care	Gamblers Fund	lotais	
	Fund		Assistance Fund	Fund			
FY 1994/1995	\$8,408,536.13					\$8,408,536.13	
FY 1996	\$23,487,182.59					\$23,487,182.59	
FY 1997	\$30,388,830.54					\$30,388,830.54	
FY 1998	\$35,905,493.46					\$35,905,493.46	
FY 1999	\$3,000,000.00	\$3,000,000.00	\$4,500,000.00	\$30,237,763.51		\$40,737,763.51	
FY 2000	\$3,000,000.00	\$3,000,000.00	\$4,500,000.00	\$34,217,803.75		\$44,717,803.75	
FY 2001	\$3,000,000.00	\$3,000,000.00	\$4,500,000.00	\$30,691,290.20	\$46,612.00	\$41,237,902.20	
FY 2002	\$3,000,000.00	\$3,000,000.00	\$4,500,000.00	\$31,266,433.92	\$398,074.00	\$42,164,507.92	
FY 2003	\$3,000,000.00	\$3,000,000.00	\$4,500,000.00	\$33,947,613.45	\$489,850.00	\$44,937,463.45	
FY 2004	\$6,000,000.00	\$4,000,000.00	\$5,000,000.00	\$30,320,589.96	\$489,850.00	\$45,810,439.96	
FY 2005	\$6,000,000.00	\$4,000,000.00	\$5,000,000.00	\$30,969,773.54	\$489,850.00	\$46,459,623.54	
FY 2006	\$6,000,000.00	\$4,000,000.00	\$5,000,000.00	\$31,449,559.64	\$143,668.48	\$46,593,228.12	
FY 2007	\$6,000,000.00	\$4,000,000.00	\$5,000,000.00	\$27,513,142.50	\$296,081.66	\$42,809,224.16	
FY 2008	\$6,000,000.00	\$4,000,000.00	\$5,000,000.00	\$26,158,125.21	\$504,438.31	\$41,662,563.52	
FY 2009	\$6,000,000.00	\$4,000,000.00	\$5,000,000.00	\$30,146,510.30	\$522,323.49	\$45,668,833.79	
FY 2010	\$6,000,000.00	\$4,000,000.00	\$5,000,000.00	\$30,187,344.07	\$449,829.88	\$45,637,173.95	
Totals	\$155,190,042.72	\$43,000,000.00	\$57,500,000.00	\$367,105,950.05	\$3,830,577.82	\$626,626,570.59	



Total State Tax Revenue Collected Since Inception:

Proceeds for Education

\$3,432,212,914.73

Home Dock Community	Tax Revenue Since Inception
City of Boonville	\$35,557,920.17
City of Caruthersville	\$20,583,022.14
Kansas City	\$251,235,641.84
North Kansas City	\$158,398,270.17
City of LaGrange	\$15,892,664.48
City of Maryland Heights	\$195,725,713.00
City of Riverside	\$106,238,679.02
St. Charles	\$185,061,642.50
St. Louis City	\$96,356,588.78
St. Louis County	\$3,555,344.38
City of St. Joseph/Buchanan County	\$25,123,576.01
Total Local Gaming/Admission Tax	\$1,093,729,062.49



Report on Competitiveness

MISSOURI COMPETITIVENESS

Commercial Gaming -- 13 casinos (River City opened March 2010, President closed June 2010)

21% tax on gross gaming revenue

(90%/10% split - State/homedock city respectively,

or 19% - State and 2% homedock city)

\$2 per patron admission fee, per excursion, split between home dock community and the state

Net Effective Tax Rate

Commercial Casinos -- 27.12%

Missouri ranked #6 in total state tax gaming revenues

(reflecting a 5.9% increase over the prior calendar year)

Missouri ranked #7 in consumer spending on commercial casino gaming

with \$1.730 billion AGR for Calendar Year 2009

(reflecting a 2.9% increase over the prior calendar year)

St. Louis, Mo./Illinois is listed as #6 in the top 20 U.S. Casino Markets

Calendar Year 2009, with \$1.050 billion AGR

(One of five in the top 20 U.S. markets to show an increase in gaming revenues compared with 2008)

Kansas City, Mo is listed as # 11 in the top U.S. Casino Markets

Calendar Year 2009, with \$758.02 million AGR (Includes St. Joseph)

(One of five in the top 20 U.S. markets to show an increase in gaming revenues compared with 2008)

Source: American Gaming Association State of the States 2010

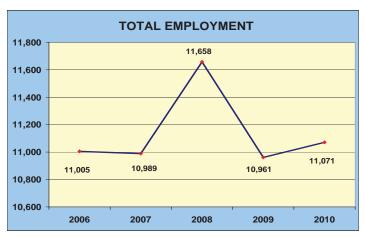
	COMPETITIVE TAX RATES AND FACILITIES	
	COMPETITIVE TAX RATES AND FACILITIES	
ILLINOIS	Commercial Gaming Graduated tax rate from 15% to 50% of gross gaming revenue, \$2 to \$3 admissions tax Net Effective Tax Rate-Commercial Casinos Consumer spending on Commercial Casino Gaming Calendar Year 2009	9 Casinos 34.68% \$1.429 billion
INDIANA	Commercial Gaming Graduated tax rate from 15% to 40% of gross gaming revenue; \$3 per patron admissions tax Net Effective Tax Rate Consumer Spending on Commercial Casino Gaming Calendar Year 2009 *(10 riverboat, 1 land-based, 2 racetracks)	13 Casinos* 31.37% \$2.799 billion
IOWA	Commercial Gaming (graduated tax rate with a maximum of up to 22% on gross gaming revenue at riverboats and land-based casinos and up to 24% at racetracks with slots and table games) Net Effective Tax Rate Commercial Casinos Consumer Spending on Commercial Casino Gaming Calendar Year 2009 Racetrack Casinos Native American Gaming *(7 riverboat, 7 land-based, 3 racetracks)	17 Casinos* 22.17% \$1.381 billion 3 Racinos-Class III 1-Class II
KANSAS	Commercial Gaming 22% state tax; 3% local government tax; 2% tax to fund problem gambling treatment Net Effective Tax Rate Consumer spending on Commercial Casino Gaming Calendar Year 2009 Native American Gaming	1 Casino 27.00% \$1.990 million 6-Class II and III
MISSISSIPPI	Commercial Gaming Graduated tax of 8% on gaming revenues; up to 4% additional tax on gaming revenues may be imposed by local governments Net Effective Tax Rate Consumer Spending on Commercial Casino Gaming Calendar Year 2009 Native American Gaming	30 Casinos 12.02% \$2.465 billion 2-Class II
OKLAHOMA	Racetrack Casinos Native American Gaming	2 Racinos-Class III 106-Class II and III
All data compared	l on calendar-year basis. Source: American Gaming Association State of the States 2010	



Economic Impact

In FY 2010, Missouri casinos:

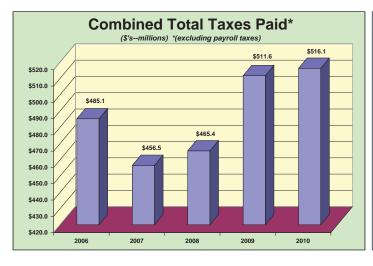
- Employed 11,071 people
- ➤ Paid Wages of \$341.7 million
- ➤ Contributed \$367 million in direct gaming taxes to state and local home-dock governments
- Contributed \$107.6 million in total state admission fees to special state funds and home-dock governments
- Earned \$1.75 billion in gross gaming revenue
- ➤ Paid total real estate and sales taxes of \$41.3 million, for a combined total of gaming and other taxes of \$516.1 million
- ➤ Invested a total of \$3.5 billion in capital investments since 1998

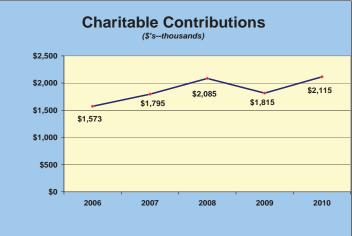


TOTAL EMPLOYMENT							
CASINO	2006	2007	2008	2009	2010		
Ameristar Kansas City	1,808	1,739	1,606	1,948	1,295		
Ameristar St. Charles	1,853	1,835	2,030	1,636	1,685		
Argosy	900	1,069	1,055	1,019	982		
Harrah's Maryland Heights	1,993	1,986	1,832	1,616	1,476		
Harrah's North Kansas City	1,639	1,537	1,441	1,261	1,180		
Isle of Capri - Boonville	606	631	574	540	520		
Isle of Capri - Kansas City	715	734	520	506	433		
Lady Luck of Caruthersville	293	313	258	326	309		
Lumière Place			1,399	1,343	1,299		
President	646	598	405	239	207		
River City					1,167		
Terrible's Mark Twain	245	250	237	243	238		
Terrible's St. Jo Frontier	307	297	301	284	280		
TOTAL EMPLOYMENT	11,005	10,989	11,658	10,961	11,071		



TOTAL EMPLOYEE COMPENSATION								
CASINO		2006		2007		2008	2009	2010
Ameristar Kansas City	\$	56.8	\$	57.4	\$	56.1	\$ 50.3	\$ 43.4
Ameristar St. Charles	\$	58.1	\$	57.8	\$	62.1	\$ 57.9	\$ 52.9
Argosy	\$	29.3	\$	33.1	\$	36.4	\$ 37.0	\$ 37.9
Harrah's Maryland Heights	\$	61.6	\$	61.4	\$	60.5	\$ 52.5	\$ 50.2
Harrah's North Kansas City	\$	47.1	\$	49.2	\$	49.2	\$ 44.1	\$ 41.1
Isle of Capri - Boonville	\$	16.9	\$	17.3	\$	16.8	\$ 14.9	\$ 14.9
Isle of Capri - Kansas City	\$	21.0	\$	19.5	\$	19.8	\$ 19.5	\$ 17.0
Lady Luck of Caruthersville	\$	7.2	\$	8.0	\$	8.5	\$ 8.9	\$ 9.5
Lumière Place					\$	22.2	\$ 36.3	\$ 41.0
President	\$	18.8	\$	17.0	\$	15.0	\$ 10.8	\$ 8.3
River City								\$ 12.3
Terrible's Mark Twain	\$	6.0	\$	5.8	\$	5.8	\$ 6.5	\$ 5.7
Terrible's St. Jo Frontier	\$	7.6	\$	7.7	\$	7.9	\$ 8.1	\$ 7.5
TOTAL EMPLOYEE COMPENSATION	\$	330.4	\$	334.2	\$	360.3	\$ 346.8	\$ 341.7







Charitable Gaming

Charitable gaming includes licensed bingo and other associated games such as pull-tabs, merchandise coin boards, and other "free" no charge promotional events. Bingo was legalized in 1980 and came under the Missouri Gaming Commission on July 1, 1994. The operation of bingo and the other associated games is restricted to qualified licensed, religious, charitable, fraternal, veteran, and service organizations. The Charitable Games Division also licenses hall providers, suppliers and manufacturers of bingo products.

All proceeds over and above the actual cost of conducting a bingo game must be used for lawful, charitable, religious or philanthropic purposes of the organization, and no part of the net earnings may inure to the benefit of any individual member of the organization. Bingo proceeds collected by not-for-profit organizations are used to fund various projects such as veterans homes, Relay for Life, drug awareness programs, prevention of child abuse, cancer care and research, Alzheimer's care and research, Kidney Foundation, Make-A-Wish Foundation, Boy & Girl Scouts, Ronald McDonald House, various religious organizations, Boys State, scholarships, sight and hearing care for impoverished citizens, transportation services to burn centers, and many more.

The bingo industry introduced a new line of pull-tab products during fiscal year 2009 that are played in conjunction with the bingo equipment such as the ball selection equipment and the display board. These pull-tabs are referred to as event tickets. Some of the licensees have introduced the event tickets to their players and have been quite successful in increasing their overall pull-tab sales. Some organizations, however, are still reluctant to try the new product.

More than \$100 million has been generated in tax revenue since bingo was legalized. All bingo tax is deposited into the Proceeds for Education Fund. A comparison of tax paid per file period for July 2009 through June 2010 reflects a continued decline in taxes reported for bingo paper sales; however, taxes reported for pull-tab sales continue to increase since the introduction of event tickets. The chart below represents the actual tax reported for bingo paper and pull-tabs for the past five fiscal years.

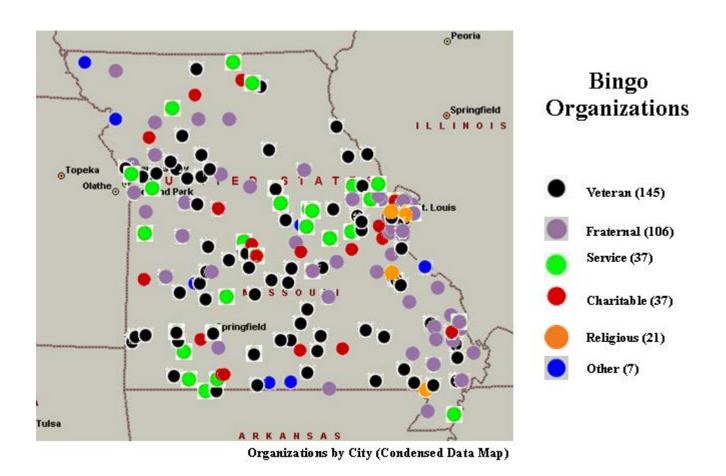
	Actual Tax Reported For File Period						
YEAR	FY06	FY07	FY08	FY09	FY10		
PAPER	\$1,652,015.79	\$1,477,910.93	\$1,401,276.34	\$1,351,452.78	\$1,278,620.17		
PULL-TAB	\$805,151.54	\$764,138.27	\$718,314.15	\$864,143.90	\$900,904.72		
TOTAL	\$2,457,167.33	\$2,242,049.20	\$2,119,590.49	\$2,215,596.68	\$2,179,524.89		

The charts below reflect the total bingo taxes deposited and the total number of licensees over the past three years. The bingo tax deposited is different than the tax reported per file period because of the due date of reporting. Reports are due the last day of the month following the month in which the bingo card or pull-tab was sold; therefore, the tax collected for certain file periods during the fiscal year may be included in different fiscal year deposits.

TYPE OF LICENSE	FY08	FY09	FY10
REGULAR BINGO	384	365	353
SPECIAL BINGO			
(Valid for one event from 1 to 7 days)	291	284	279
ABBREVIATED PULL-TAB			
(Valid for 24 hours, limit 4 per calendar year)	126	106	125
SUPPLIER	6	4	4
MANUFACTURER	11	11	11
HALL PROVIDER	114	114	108



Total Deposits into Proceeds For Education						
Year	FY08	FY09	FY10			
Tax Collected	\$2,154,877.66	\$2,142,814.76	\$2,198,919.48			
Interest Earned	\$35,137.54	\$23,991.20	\$13,839.13			
Total	\$2,190,015.20	\$2,166,805.96	\$2,212,758.61			





Missouri State Highway Patrol

The Gaming Division, pursuant to a memorandum of understanding with the Missouri Gaming Commission, provides criminal and regulatory enforcement of gaming operations within the state. Under the command of Captain Lester D. Elder, the division is divided into four sections: Administrative Services, Investigations, Eastern District Enforcement and Western District Enforcement. The Gaming Division is one of the Patrol's largest divisions, with an authorized strength of 120 members and two civilians. The staffing of 120 troopers assigned to the Gaming Division does not impact or reduce the number of troopers assigned to Missouri roadways, as allocated by the legislature.

The Gaming Division was established on May 1, 1994, by order of Colonel Fred M. Mills, and was the first new division established within the Patrol since the creation of the Division of Drug and Crime Control in 1983. Strict criminal and regulatory enforcement, as well as meticulous investigations are essential elements to the successful regulation of legalized gambling in Missouri. Because of its history of service with distinction and integrity, the Patrol was given the responsibility of providing investigative, regulatory and criminal law enforcement services, which ultimately police the gaming industry.

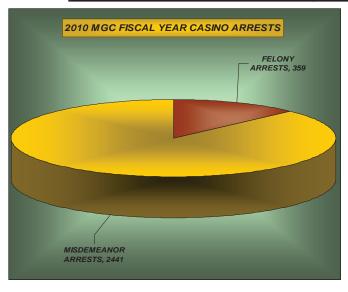
The Administrative Services Section oversees the collection and preservation of evidence and property, motor equipment fleet management, training, criminal records and case management, overtime, personnel actions and special projects. The Administrative Services Section processed 1338 containers of criminal evidence during the last reporting period.

Officers assigned to the Background Section were involved with 515 investigations during the past year and this section typically endures a significant caseload. The Charitable Games Section oversees 353 licensed bingo operators and is also charged with conducting background investigations on both charitable gaming and riverboat supplier companies. During the last reporting period, 270 felons were denied authority to participate in bingo operations due to the diligent efforts of the unit.

Officers assigned to the enforcement units are responsible for enforcing both Missouri criminal statutes and Missouri Gaming Commission regulations on the 13 licensed casino properties, which operated for most of the reporting period. Troopers assigned to the enforcement unit conducted 2529 criminal investigations, made 2800 arrests, generated 8956 Gaming Incident Reports and processed 726 disassociated persons (problem gamblers).

The following charts depict arrest and other activity for all casinos statewide:

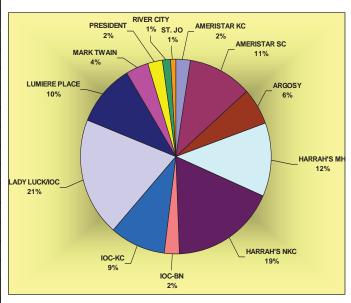
2010 MGC FISCAL YEAR			
CASINO ARREST TOTALS			
FELONY ARRESTS	MISDEMEANOR ARRESTS		
359	2441		
TOTAL ARRESTS	2800		



This graph represents total statewide arrests for all casinos in Missouri, according to crime classification (felonies & misdemeanors). Arrests occur on Missouri casinos for a variety of reasons and most arrest activity represented herein stems from misdemeanor crimes related to trespassing, theft, fraudulent identification, drugs and warrants from other jurisdictions. Many of the felony arrests include gambling violations, fraud, counterfeiting, drugs, theft and warrants.

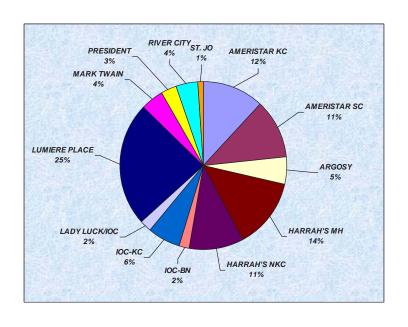


2010 MGC FISCAL YEAR			
COMPLIANCE	DIRECTIVE TOTALS		
BOAT	TOTAL		
AMERISTAR KC	23		
AMERISTAR SC	101		
ARGOSY	55		
HARRAH'S MH	115		
HARRAH'S NKC	164		
IOC-BN	23		
IOC-KC	87		
LADY LUCK/IOC	183		
LUMIERE PLACE	94		
MARK TWAIN	38		
PRESIDENT	23		
RIVER CITY	11		
ST. JO	9		
TOTALS	926		



This graph represents the total number of compliance directives issued to Missouri casino properties during the current reporting period. Compliance directives are tools used by officers to document a minor infraction of a rule or regulation. The Compliance Directive is issued to and signed by the licensee who committed the infraction and requires documentation of corrective action in order to be satisfied.

2010 MGC FISCAL YEAR GAMING INCIDENT REPORT TOTALS								
BOAT	TOTAL							
AMERISTAR KC	1081							
AMERISTAR SC	1007							
ARGOSY	476							
HARRAH'S MH	1207							
HARRAH'S NKC	953							
IOC-BN	172							
IOC-KC	570							
LADY LUCK/IOC	206							
LUMIERE PLACE	2141							
MARK TWAIN	389							
PRESIDENT	279							
RIVER CITY	366							
ST. JO	109							
TOTALS	8956							



This graph represents the total number of Gaming Incident Reports (GIRs) filed at Missouri casino properties during the current reporting period. GIRs are regulatory reports filed by Highway Patrol officers, which outline or report applicable gaming regulation violations or notable incidents that take place on Missouri casinos. GIRs are also generated in conjunction with special investigations that evolve from regulatory violations committed by any licensee (to include gaming personnel and licensed gaming companies/suppliers).



Disassociated Persons Program

MGC's unique voluntary exclusion program provides problem and compulsive gamblers with a means to acknowledge that they have a problem and to take personal responsibility for it. There were 15,013 individuals on the List at the close of Fiscal Year 2010.

In addition, MGC is a governing member of the Missouri Alliance to Curb Problem Gambling. The Alliance is a pivotal component in Missouri's innovative and comprehensive program to address the public health implications of gambling and problem gambling.

Licensing

The Missouri Gaming Commission has statutory responsibility for licensing excursion gambling boats, their parent companies, suppliers of gaming equipment, and the officers, directors, trustees, proprietors, managing agents, and general managers thereof, as well as all employees participating in gaming operations within the state in any capacity. Licensing of entities and individuals ensures the businesses and employees involved in the gaming industry in Missouri meet the standards established by the Commission and are suitable to hold a license. Licensing staff currently administers the licensing and annual license renewal processes of twelve excursion gambling boats, six parent companies, thirty-two supplier licensees and applicants, twelve liquor licensees, and more than 11,000 occupational licensees.

An enhanced statewide automated licensing system provides a vehicle through which each casino's human resources department can enter occupational licensee applicant data and submit license renewals via a web-based link. The system facilitates the commission's ability to license and track all entity and occupational licenses, as well as generate monthly invoices for fees associated with applications, licenses issued, duplicate licenses, and renewals. Licensing fees generate in excess of \$1.75 million per year, while background investigations conducted on licensees result in approximately \$1 million in reimbursable expenses.

Financial Investigations

The Financial Investigations Section consists of former Internal Revenue Service analysts and investigators who are trained in the areas of corporate finance, organizational structures and SEC reporting and who possess the necessary expertise to complete comprehensive corporate financial and legal investigations. These investigators conduct background and financial investigations on corporate applicants, partnerships, limited liability companies, sole proprietorships and publicly traded corporations applying for gaming licenses in Missouri, as well as the officers, directors, trustees, proprietors, managing agents, general managers and beneficial shareholders thereof.

This corporate investigation includes a review of the financial viability of a company for the five-year period preceding the application, and incorporates reference checks with the SEC to determine if the company is or has been the subject of an investigation for any illegal activity.

Additionally, each registered publicly traded corporation is constantly monitored which includes a review of all SEC filings, forms and reports, press releases and other financial and legal disclosures.

List of Excluded Persons

The Commission's power to exclude persons from Missouri riverboat gaming casinos emanates from the Missouri Gaming Statute and, more specifically, the State Regulations. Under these provisions the Commission has the power and duty to exclude persons who have committed crimes of moral turpitude or gambling related crimes, as well as persons of unsavory reputation or persons on a valid and current exclusion list from another jurisdiction within the United States.

During the past year the list has grown to include a person convicted of stealing large amounts of money from a school district during a time when he was a frequent Missouri casino customer. Currently there are several cases under review for possible placement on the list.

Our Exclusion List website can be accessed directly from the Commission's home page at www.mgc.dps. mo.gov. The exclusion list features identifying information and a photograph of each person on the list.



Missouri Gaming Commission Fund Balance Report Revenue from Cash Receipts Fiscal Year 2010 as of June 30, 2010

Beginning Balance

\$1,785,297.18

Revenue		Gaming Commission Expenses	
License Fees		Salaries	\$11,921,847.73
Gaming License Application Fee	\$241,000.00	Fringe Benefits	\$6,640,421.86
Bingo License Fee	\$26,005.00	Travel In-State	\$148,877.94
Bingo Hall Provider License	\$7,000.00	Travel Out-of-State	\$186,794.64
Bingo Supplier License	\$4,000.00	Fuel & Utilities	\$0.00
Bingo Manufacturer License	\$5,500.00	Supplies	\$183,363.65
Level 1 Occupational License Application Fee	\$26,000.00	Professional Development	\$177,059.38
Level 2 Occupational License Application Fee	\$254,175.00	Communication Serv & Supplies	\$249,886.28
Supplier Level 2 Occupational Lic Application Fee	\$6,750.00	Professional Services	\$341,158.31
Supplier Level 2 Annual Occupational License Renewal	\$23,800.00	Housekeeping & Janitor Services	\$0.00
Gaming License Renewal Fee	\$254,794.52	Maintenance & Repair Services	\$106,550.91
Level 1 Occupational License Renewal Fee	\$13,900.00	Computer Equipment	\$191,081.15
Level 2 Occupational License Renewal Fee	\$516,550.00	Motorized Equipment	\$186,210.00
Supplier License Application Fee	\$15,000.00	Office Equipment	\$12,364.15
Supplier Annual License Renewal Fee	\$147,520.54	Other Equipment	\$16,378.85
Replacement Gaming License	\$15,630.00	Property and Improvements	\$475.00
Class A - Key License Renewal Fee	\$30,250.00	Building Lease Payments	\$409.83
Supplier Key & Level 1 Application Fee	\$50,000.00	Equipment Rental & Leases	\$461.50
Supplier Key & Level 1 License Fee	\$22,600.00	Building Lease Payments	\$486,512.84
Liquor License	\$6,500.00	Miscellaneous Expenses	\$24,936.61
Total License Fees	\$1,666,975.06	Total MGC Expenses	\$20,874,790.63
Reimbursements			
MGC Reimbursement - Company Background	\$41,249.70	Other Expense & Transfers	
MGC Reimbursement - Level 1 Background	\$182,860.48	Attorney General Salaries	\$91,853.17
MGC Reimbursement - Supplier Background	\$998,400.38	Attorney General Expense & Equipment	\$52,921.12
MGC Reimbursement - Enforcement	\$11,588,194.00	MSHP Vehicle Maintenance	\$216,734.79
MGC Reimbursement - Device Testing	\$0.00	MSHP Gasoline	\$246,329.00
MGC Reimbursement - Other	\$21,547.87	MSHP Academy PS	\$156,829.76
Total Reimbursements	\$12,832,252.43	MSHP Academy E&E	\$80,294.35
Other Income		MSHP Admin PS	\$31,716.00
Admission Fees	\$54,445,159.00	MSHP Institution	\$50,281.00
Gaming Commission Administrative Income	\$388.60	Vehicle Replacement	\$459,575.00
Witness Fees	\$703.90	Refunds	\$0.00
Surplus Property Sales	\$0.00	Juvenile Court Diversion	\$462,173.94
Time Deposits Interest	\$10,246.90	Total Other Expenses & Transfers	\$1,848,708.13
US/Agency Securities Interest	\$33,452.18		
Penalties	\$0.00	Appropriated Transfers	
Employee Personal Exp Reimbursement		Veterans Commission CI Trust Fund	\$6,000,000.00
Transfer in of Bingo Fund Balance	\$1,887.13	Missouri National Guard Trust Fund	\$4,000,000.00
Vendor Refunds	\$258.14	Missouri College Guarantee Fund Transfer	\$5,000,000.00
Other Refunds	\$0.00	Early Childhood Development Fund Transfer FY 2010	\$28,363,302.11
Rebates	\$3,164.51	Early Childhood Development Fund Transfer FY 2009	\$1,746,013.03
Other Misc. Receipts	\$0.00	Compulsive Gamblers Fund Transfer FY 2010	\$449,829.88
Bingo Tax	\$0.00	Compulsive Gamblers Fund Transfer FY 2009	\$39,284.15
Cancelled Checks	\$0.00	Cost Allocation Plan Transfer to General Revenue	\$634,099.00
T (100)	AF4 40F F44 00	SFMOF DPS-SHP Transfer	\$0.00
Total Other Income	\$54,495,544.22	Total Appropriated Transfers	\$46,232,528.17
		Total All Expenses & Transfers	\$68,956,026.93
		Cash Balance*	\$1,824,041.96

Total All Revenue \$68,994,771.71



Ameristar Casino Kansas City

General Manager: Sean Barnard 3200 N. Ameristar Drive Kansas City, Missouri 64161 (816) 414-7000

Date Licensed: December 19, 2000 Gaming Space: 140,000 Square Feet Electronic Gaming Devices: 2,925

Table Games: 74

Buffet, (6) Specialty Restaurants, Deli & Food Court

Parking Garage 200-Room Hotel

18-Screen Movie Theatre, Concert Hall

Total Capital Investment in Property Since Company Purchase: \$403,203,303

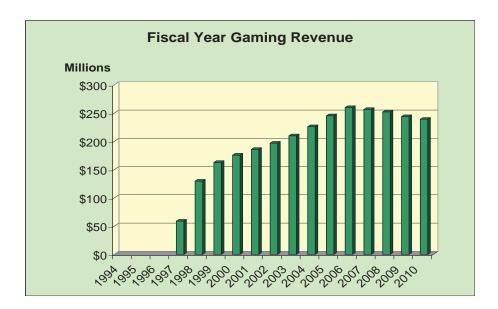
Total Capital Investment in Property for Fiscal Year: \$10,741,360

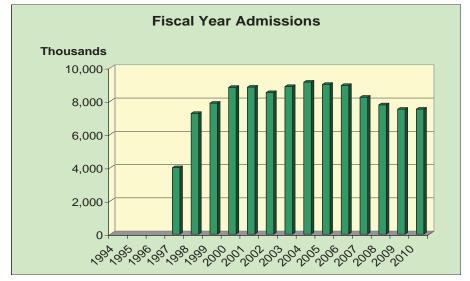
Total Employee Compensation: \$43,364,733 Real Estate/Personal Property Tax: \$4,885,642

State Sales Tax: \$1,292,917

State Withholding Tax on Jackpots: \$1,413,252 Federal Withholding Tax on Jackpots: \$1,468,628

City Lease Payments: \$215,000 Charitable Donations: \$373,431 Total Employment: 1,295 Minority Employment: 496 Female Employment: 584









City of Kansas City

Equipment/Deferred Maintenance			Adopted FY 2009-10	Adopted FY 2010-11
General Services				
	Fleet Replacement		\$3,500,552	\$4,637,600
		Subtotal:	\$3,500,552	\$4,637,600
	Total Equipment/Deferr	ed Maintenance:	\$3,500,552	\$4,637,600
Capital Improvements				
Roadways and Street Markings	O D		40-000	* 4 *** ******************************
	Street Preservation		\$950,000	\$1,000,000
	Crosswalk & Arrow Marking	Outletetal		\$100,000
		Subtotal:	\$950,000	\$1,100,000
Streetlight System				
	Tree Trimming			
	Streetlight Maintenance			\$3,500,000
	Streetlight Debt		\$9,371,348	\$6,686,088
		Subtotal:	\$9,371,348	\$10,186,088
Public Facilities				
	Tree Trimming		\$1,000,000	
	1% Fountain/Monument Restoration	1	\$250,000	
	Park Facilities Improvements		\$1,105,000	
			\$2,355,000	\$0
Recreation				
	Ballfield Renovation			\$125,000
	Park Maintenance		\$1,300,000	\$1,300,000
	Swimming Pool Maintenance		\$323,100	\$52,174
	Lake Restoration			\$200,000
	Kansas City Zoo Maintenance			\$100,000
	Playground Maintenance			\$300,000
		Subtotal:	\$1,623,100	\$2,077,174
Economic Development	City-Wide Trail Maintenance			\$100,000
	Ony-ville Hall Maintenance	Subtotal:	<u> </u>	\$100,000
	Capital Impr	ovements Total:	\$14,299,448	\$13,463,262
	•	unds Allocated:	\$17,800,000	\$18,100,862
	•		· · ·	

SOURCE: City of Kansas City

Streetlight Maintenance



Improvements
Accomplished from
Local Gaming
Revenues



Ameristar Casino St. Charles

General Manager: Jim Franke 1 Ameristar Bouldvard St. Charles, Missouri 63301 (314) 940-4300

Date Licensed: December 19, 2000 Gaming Space: 130,000 Square Feet Electronic Gaming Devices: 2,748 Table Games: 72 Buffet, (6) Specialty Restaurants & Deli

400-Room Hotel

Meeting space, Ballrooms Parking Garage

Total Capital Investment in Property Since Company Purchase: \$756,213,358

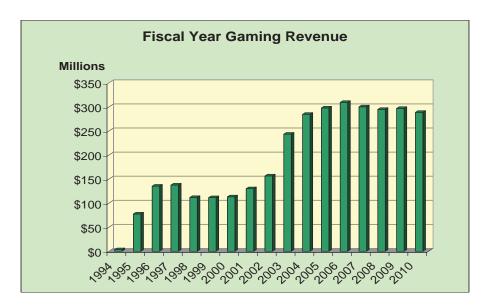
Total Capital Investment in Property for Fiscal Year: \$14,862,671

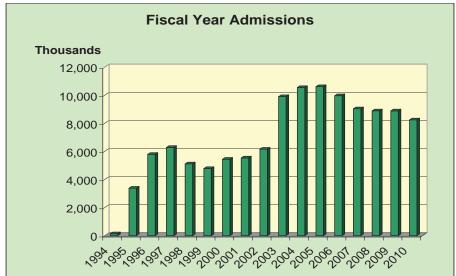
Total Employee Compensation: \$52,914,283 Real Estate/Personal Property Tax: \$6,701,547

State Sales Tax: \$2,021,851

State Withholding Tax on Jackpots: \$2,054,531 Federal Withholding Tax on Jackpots: \$1,945,973

Charitable Donations: \$248,015 Total Employment: 1,685 Minority Employment: 641 Female Employment: 776









City of St. Charles

DESCRIPTION	CY 2009	CY 2010		CY 2009	CY 2010
Stormwater Projects:			Facilities Maintenance:		
Debt Service - Stormwater Bonds	840,000	840,000	Senior Center Improvements	75,000	10,000
Miscellaneous Stormwater Projects	100,000	100,000	ADA Upgrades - St Charles Historical Society		200,000
Misc Creek Bank stabilization	100,000	100,000	Holiday Lighting		30,000
NPDES program	30,000	20,000			
Creek bank cleaning		30,000	Police Department:		
Boone's Lick Box Culvert	150,000	150,000	Personnel Costs	2,707,462	3,720,236
Pearl Ridge Storm Sewer	800,000		Personnel Costs - Dare/SRO program	784,658	1,078,173
Buckingham Green, Park & College Creekbank Stabilization	1,300,000				
Cole Creek (Canary to Hunters Ridge)		400,000	Fire:		
Oak Trail Flood Protection		450,000	Personnel Costs	1,903,558	2,615,617
Sunset /Valley Drive Storm Sewer		350,000	Fire Station Replacement/Relocation	1,800,000	
Bee-Jay Drive Storm Sewer		165,000			
			Economic Development/Redevelopment:		
Street Projects:			Economic Development Fund	200,000	300,000
Street Contingency	300,000	70,000	Community Center Project		200,000
Sidewalk Extensions	60,000	60,000	Arena Project	300,000	300,000
Traffic Calming		15,000			
Elm Street Widening		140,000	<u>Parks</u>		
Decorative Stop signs	25,000		Accessible Playgrounds		220,000
Street Lighting	45,000	55,000			
Bridge Maintenance		60,000	Other Facilities		
Diekamp Lane Reconstruction		605,000	Foundry Art Center	165,000	165,000
Wood Chipper	30,000		Cemetery Office Refurbishment		80,000
3/4 ton Pickup	30,000				
Hackman Lost Meadow Signal	50,000		Other:		
Boschertown Streetlights	125,000		Personnel Costs	888,584	1,220,974
N. Fairgrounds Rd. Ext (Boone Ave to 1st Capitol)	1,300,000	1,700,000	Additions to (Use of) Reserves	(1,747,500)	
New Town Blvd. (Mueller to Hwy B)	1,073,000		Façade Improvement - other	75,000	75,000
Street Division Facility		130,000	New Enterprise Software	1,700,000	
			Anniversary of the City	100,000	
			Deletion/reduction of prior year projects	(275,000)	
				6,358,000	5,440,000

SOURCE: City of St. Charles



Boone's Lick Box Culvert Replacement

Improvements
Accomplished from
Local Gaming
Revenues

94 & Zumbehl/Friedens Intersection Improvement



Argosy Riverside Casino

General Manager: Ameet Patel 777 NW Argosy Parkway Riverside, Missouri 64150 (816) 746-3100

Date Licensed: June 22, 1994 Gaming Space: 62,000 Square Feet Electronic Gaming Devices: 1,973

Table Games: 39

Buffet, (2) specialty restaurants, Deli & Coffee House

258-Room Hotel Meeting Space Parking Garage

Total Capital Investment in Property Since Company

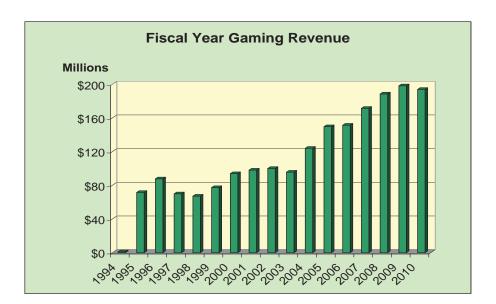
Purchase: \$229,075,960 Total Capital Investment in Property for Fiscal Year: \$12,177,799

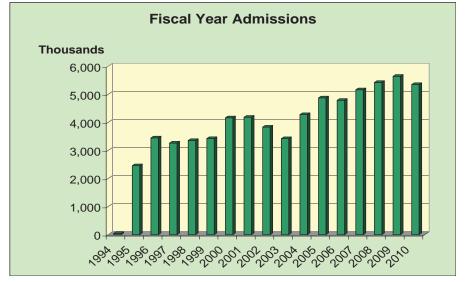
Total Employee Compensation: \$37,944,328 Real Estate/Personal Property Tax: \$2,870,934

State Sales Tax: \$910,572

State Withholding Tax on Jackpots: \$1,347,299 Federal Withholding Tax on Jackpots: \$1,784,660

City Lease Payments: \$4,847,802 Charitable Donations: \$475,241 Total Employment: 982 Minority Employment: 384 Female Employment: 510









City of Riverside

Assistance to Other Entities			Equipment Purchases	
Northland Health Care	\$	30,000	GIS	\$ 26,625
Miles of Smiles		15,000	Wayside Horns	215,630
United Community Services		15,000	Storm Sirens	23,530
Platte Senior Services		15,000	City Radio System	502,683
American Red Cross		5,000	Public Works Vehicles	173,866
Synergy		5,000	Public Safety Equipment	24,189
MOCSA		5,000	Public Safety Vehicles	55,288
			Facility Security	599,542
Equipment Given to Other Government	ents		Computer Equipment	57,762
1999 Dodge Truck		unknown		
1997 Jeep Cherokee		unknown	Community Services	
1997 Ford F-350		unknown	Ambulance Services for Residents	\$ 42,963
2001 Ford F-550 diesel cab & chasis		unknown	Transit Services for Residents	38,062
			Fire & Police Athletic League	10,962
			City Wide Trash Collection	94,813
Major Thoroughfare/Infrastructure			Residents Community Center	
Vivion Road	\$	3,093,111	Memberships	141,322
Street Maintenance Program		969,224	Master Plan Update	272,183
West Platte Road & Bridge		116,532		
Northwood Rd		418,053	Horizon Development Commitment	
Water Line Improvements		303,022	900 Acre Commerical Park	\$ 7,718,632
			Park Improvements	
			Park/Trail Improvements	\$ 363,896
			Total for FY 2009-2010	\$ 15,351,890

SOURCE: City of Riverside



Missouri Riverfront Trail

Improvements
Accomplished from
Local Gaming
Revenues

Vivion Road Improvements



Harrah's Maryland Heights

General Manager: Michael St. Pierre 777 Casino Center Drive

Maryland Heights, Missouri 63146

(314) 770-8100

Date Licensed: March 11, 1997 Gaming Space: 120,000 Square Feet Electronic Gaming Devices: 2,703

Table Games: 78

Buffet, (4) specialty restaurants, Coffee House & Deli

502-Room Hotel Meeting Space Parking Garage

Total Capital Investment in Property Since Company Purchase: \$539,456,513

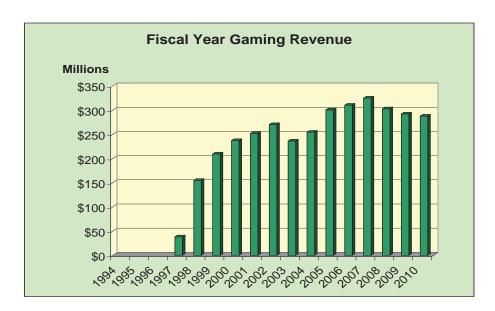
Total Capital Investment in Property for Fiscal Year: \$2,907,447

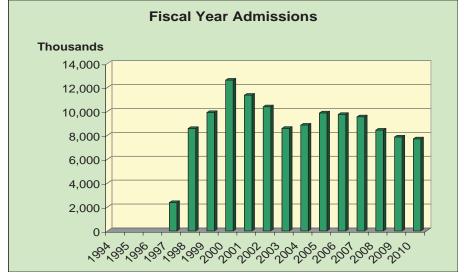
Total Employee Compensation: \$50,208,207 Real Estate/Personal Property Tax: \$5,105,792

State Sales Tax: \$1,454,217

State Withholding Tax on Jackpots: \$3,067,672 Federal Withholding Tax on Jackpots: \$2,088,979

Charitable Donations: \$65,075 Total Employment: 1,476 Minority Employment: 617 Female Employment: 722










City of Maryland Heights

2010 General Fund		In 2009 the City established the distribution	
Operating expenses-Police Department	\$1,400,000	of gaming taxes to funds based on the priorities	
Other operating costs	998,000	established by the City Council. These priorities	
Total Operating Expenses	2,398,000	result in the allocation of 2010 gaming taxes as follows:	
Residential trash, recycling, and yard waste services	1,710,000		2010 Amount
Total General Fund	4,108,000	General Fund	\$2,398,000
_		The first call on gaming taxes is the General Fund's	
2010 Reserve Fund	0	requirement for funding which is the greater of 15% or \$2,350	0,000
_			
		General Fund	\$1,710,000
2010 Capital Improvement Projects		An amount equal to the cost of residental trash collection, yard	1
Street maintenance-concrete and asphalt	1,300,000	waste, and recycling services is the second priority of distribute	tion.
Local road improvements	9,125,000		
Dorsett Road Sidewalk	300,000	Parks Fund	\$479,600
Park Land Acquisitions	190,000	The third priority is 4% of all gaming tax revenue or \$460,000),
Westline Industrial	1,400,000	whichever is greater, to be placed in the Parks Fund.	
Pedestrian/Bike Trails (city share)	500,000		
Dorsett Road at Progress Parkway improvements	2,100,000	Reserve Fund	\$0
Public Works Dump Truck	255,000	The fourth priority is a total of 4% of gaming taxes that shall be	be
Computer software upgrades	224,000	placed in the City's Reserve Fund until the desired fund balance	ce
Capital improvement project management	515,000	is achieved pursuant to policy or goal.	
Total Capital Improvement Expenditures	15,909,000		
		Capital Improvement Fund	\$5,395,500
Total expenditures in 2010 of gaming funds	\$20,017,000	The next priority for funding is the city's capital improvement	S.
_		The fund shall receive 45% of the gaming.	
		Regional Infrastruture Fund	\$2,006,900
		If any funds remain, all shall be deposited in the Regional	
		Infrastruture Fund.	
2010 Estimated gaming tax revenue	\$11,990,000	Total	\$11,990,000
Use of prior year's gaming taxes**	5,627,000	=	#11 ,220,000
Use of future year's gaming taxes***	2,400,000		
Total Sources of gaming funds	\$20,017,000		
=			

^{**}Amounts that had accumulated in the City's Capital Improvement Fund, Reserve Fund and Regional Infrastructure Fund to finance projects in 2010.

SOURCE: City of Maryland Heights



Villager Park Court

Improvements Accomplished from Local Gaming Revenues



McKelvey Road Project



Dorsett Road at Progress Parkway



^{***}Amounts advanced from the City's Reserve Fund that will be repaid from subsequent years gaming taxes.

Harrah's North Kansas City

General Manager: Thomas Cook One Riverboat Drive

North Kansas City, Missouri 64116

(816) 472-7777

Date Licensed: September 22, 1994 Gaming Space: 63,300 Square Feet Electronic Gaming Devices: 1,761

Table Games: 64

Buffet, (4) specialty restaurants, Coffee House

200-Room Hotel Meeting Space Parking Garage

Total Capital Investment in Property Since Company

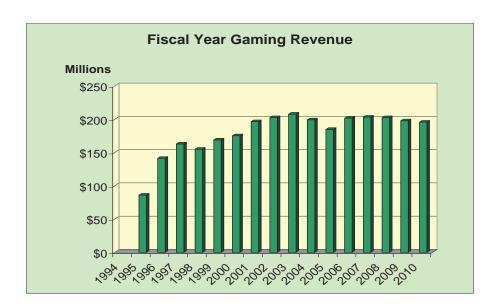
Purchase: \$332,971,840 Total Capital Investment in Property for Fiscal Year: \$2,043,517

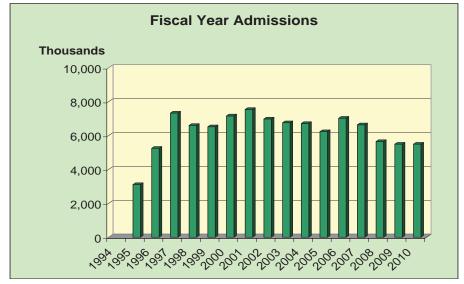
Total Employee Compensation: \$41,059,475 Real Estate/Personal Property Tax: \$3,688,717

State Sales Tax: \$1,124,122

State Withholding Tax on Jackpots: \$1,763,622 Federal Withholding Tax on Jackpots: \$1,431,668

City Lease Payments: \$3,889,949 Charitable Donations: \$432,255 Total Employment: 1,180 Minority Employment: 394 Female Employment: 574









City of North Kansas City

		Fisca	al Ye	ear			Fisca	al Y	ear
	2	008-2009		009-2010		2	008-2009	2	2009-2010
		Actual		Budget			Actual		Budget
Public Relations					Equipment				
Branding Committee	\$	5,272	\$	10,000	Administration	\$	-	\$	30,000
Business Council		17,661		34,339	Fire Department	\$	106,657	\$	187,000
Centennial Celebration		-		30,000	Police Department	\$	193,268	\$	253,750
Downtown Promotions		-		22,000	PW - Buildings & Grounds	\$	14,424	\$	53,000
Employee Wellness Program		19,001		23,700	Codes Enforcement	\$	16,702	\$	28,000
Friday in the Park		9,802		11,000	Total Equipment	\$	331,051	\$	551,750
Green Initiative		11,275		50,000	Information Technology				
Neighborhood Day		2,915		5,000	Police Department	\$	-	\$	221,780
Regional Forensic Lab		55,000		55,000	Interdepartmental	\$	51,371	\$	128,000
Safety Committee		443		3,500	Total Information Technology	\$	51,371	\$	349,780
Saturday in the Square		5,610		7,000	Infrastructure	\$	592,608	\$	1,092,460
Senior Citizen Program		3,582		-	Building Improvements	\$	317,694	\$	40,000
Snake Saturday Parade		50,504		40,000	Interfund Transfers Out				
Snake Saturday BarBQ		-		10,000	Transfer to Park Fund	\$	-	\$	55,000
Summer Funfest - Cruise Night		12,000		12,000	Transfer to Health Insurance Reserve		65,000		85,000
Winter Wonderland		9,431		11,000	Transfer to Library		4,000		4,000
Total Public Relations	\$	202,496	\$	324,539	Transfer to Library Reserve		275,000		200,000
Services	\$	424,511	\$	604,739	Transfer to Communications Fund		839,690		658,000
Land Acquisition	\$	81,444	\$1	3,840,000	Transfer to Water		350,000		1,100,000
Land Improvements	\$	8,670	\$	105,000	Total Interfund Transfers Out	\$ ′	1,533,690	\$	2,102,000
Furniture	\$	6,905	\$	-					
Partnerships	\$	-	\$	50,000	TOTAL EXPENDITURES	\$:	3,347,944	\$	18,735,729

SOURCE: City of North Kansas City

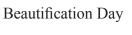


Friday Concerts

Improvements Accomplished from Local Gaming Revenues



Art Market





Isle of Capri - Boonville

General Manager: Barron Fuller 100 Isle of Capri Boulevard Boonville, MO 65233 (660) 882-1200

Date Licensed: December 6, 2001 Gaming Space: 28,000 Square Feet Electronic Gaming Devices: 981

Table Games: 19

Buffet, (1) Specialty Restaurant & Deli

Meeting Space, Ballroom 120-Room Hotel

Total Capital Investment in Property Since Company

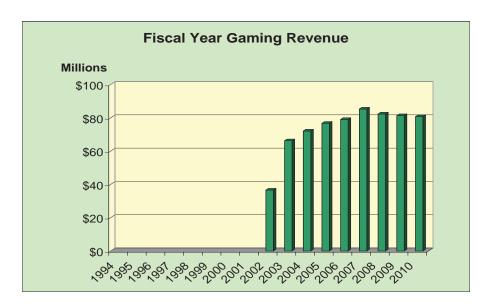
Purchase: \$97,555,000
Total Capital Investment in Property for Fiscal Year: \$1,728,000

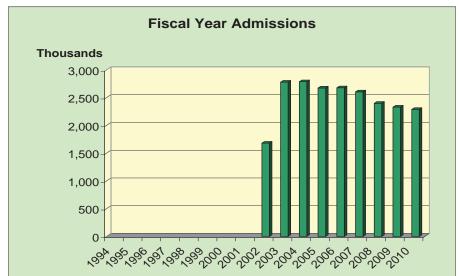
Total Employee Compensation: \$14,851,000 Real Estate/Personal Property Tax: \$611,000

State Sales Tax: \$254,000

State Withholding Tax on Jackpots: \$727,000 Federal Withholding Tax on Jackpots: \$1,233,000

Charitable Donations: \$33,000 Total Employment: 520 Minority Employment: 34 Female Employment: 284









City of Boonville

<u>Expenditures</u>	FY	2009-10	<u>Expenditures</u>	E	Y 2009-10
Audit fees	\$	1,140	Wastewater Plant - Sewer Extension	\$	10,731
Howard County Sheriff's Department		31,250	Summer Recreation Program		7,227
Howard County Prosecuting Attorney		18,750	Ballfield Turf Program		6,213
New Franklin Police Department		12,500	Street Tree Maintenance		32,367
Cooper County Sheriff's Department		43,750	Pool Repair		1,534
Cooper County Prosecuting Attorney		25,000	Police Cars (2)		48,754
Moniteau County Sheriff's Department		5,000	Training - Inspectors		1,834
Mustang		25,000	Computer Equipment		3,558
City of Otterville		1,000	Credit Card Reader - Airport		3,139
City of Bunceton		1,000	Drainage Project		11,271
City of Pilot Grove		2,000	Street Overlay Program		483,154
City of Prairie Home		1,000	Demolitions		1,033
Boonslick Y.M.C.A.		64,800	Insurance - Property/Business Interruption		35,432
Unlimited Opportunities		7,000	Codification		3,750
Friends of Historic Boonville		3,984	Riviera Drive		53,310
Boonville Jaycees		2,500	Planning Related		25,558
Missouri Extension		4,000	ADA Projects		6,353
Lions Club		596	Equipment Replacement		127,917
MO River.net		225	Rankin Mill Road		54,599
Transfer to General Fund (Operations)		770,000	Police Car - Video Equipment		7,000
Debt Service Payment 2008 COP's		250,000	Airport - Gate/Fencing to Ramp and Fuel		6,630
Debt Service Payment 2010 COP's		21,947	City Hall - Roof Repair		12,697
Water Tower		291,037	Other Various Small Items		172,613
Water Plant-CO ₂ Injection Project		32,500			
Water Plant - Weir Replacement		122,211			
Water Plant - Hydraulic Study		25,510			
Water Plant - Erosion Control - Discharge		84,924			
Water Plant - Box for Filter Waste		204,039			
Water Plant - Basement Heating		1,347			
Water Plant - Concrete Repair		25,000			
Water Plant - Pump Work		15,580			
Water Plant - Lower Level Ventilation		19,429			
Water Plant - Large Motor Repair		13,045			
Wastewater Plant - Disinfection Project		358,142			
Wastewater Plant - Telemetry to Lift Station (2)		67,659			
Wastewater Plant - Collection System Rehab		290,155	TOTAL	. \$	3,959,694

SOURCE: City of Boonville



New Water Plant Settling Basin Weirs



Water Plant Intake Structure

Improvements Accomplished from Local Gaming Revenues



New Water Tower



Isle of Capri - Kansas City

General Manager: Paul Avery 1800 E. Front Street Kansas City, Missouri 64120 (816) 855-7777

Date Licensed: June 6, 2000 Gaming Space: 45,300 Square Feet Electronic Gaming Devices: 1,197

Table Games: 22

Buffet, (1) Specialty Restaurant & Deli

Parking Garage

Total Capital Investment in Property Since Company

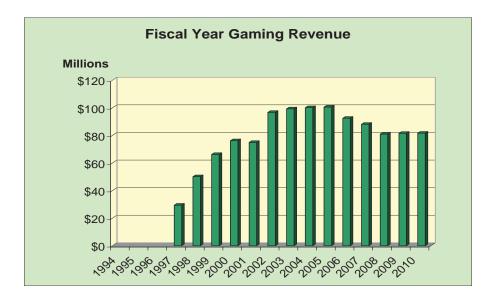
Purchase: \$95,110,500
Total Capital Investment in Property for Fiscal Year: \$1,619,493

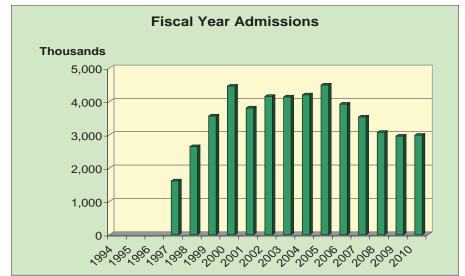
Total Employee Compensation: \$17,009,600 Real Estate/Personal Property Tax: \$530,615

State Sales Tax: \$412,937

State Withholding Tax on Jackpots: \$336,711 Federal Withholding Tax on Jackpots: \$495,000

City Lease Payments: \$2,801,840 Charitable Donations: \$65,600 Total Employment: 433 Minority Employment: 238 Female Employment: 219









City of Kansas City

Equipment/Deferred Maintenance			Adopted FY 2009-10	Adopted FY 2010-11
General Services				
	Fleet Replacement		\$3,500,552	\$4,637,600
		Subtotal:	\$3,500,552	\$4,637,600
	Total Equipment/Deferred	d Maintenance:	\$3,500,552	\$4,637,600
Capital Improvements				
Roadways and Street Markings	0		* 0=0 000	*
	Street Preservation		\$950,000	\$1,000,000
	Crosswalk & Arrow Marking	Subtotal:	<u> </u>	\$100,000
		Subtotal:	\$950,000	\$1,100,000
Streetlight System				
	Tree Trimming			*
	Streetlight Maintenance		 40.074.040	\$3,500,000
	Streetlight Debt	Cubtatal	\$9,371,348	\$6,686,088
		Subtotal:	\$9,371,348	\$10,186,088
Public Facilities				
	Tree Trimming		\$1,000,000	
	1% Fountain/Monument Restoration		\$250,000	
	Park Facilities Improvements		\$1,105,000	
			\$2,355,000	\$0
Recreation				
	Ballfield Renovation			\$125,000
	Park Maintenance		\$1,300,000	\$1,300,000
	Swimming Pool Maintenance		\$323,100	\$52,174
	Lake Restoration			\$200,000
	Kansas City Zoo Maintenance			\$100,000 \$300,000
	Playground Maintenance	Subtotal:	\$1,623,100	\$2,077,174
		Subtotal.	\$1,023,100	φ2,077,174
Economic Development	City Wide Trail Maintenance			¢100 000
	City-Wide Trail Maintenance	Subtotal:		\$100,000 \$100,000
	Capital Impro	vements Total:	\$14,299,448	\$13,463,262
	Total Gaming Fu	inds Allocated:	\$17,800,000	\$18,100,862

SOURCE: City of Kansas City

Children's Fountain



Improvements
Accomplished from
Local Gaming
Revenues

Lady Luck of Caruthersville

General Manager: Lyle Randolph 777 E. 3rd Street Caruthersville, Missouri 63830 (573) 333-1000

Date Licensed: April 27, 1995
Gaming Space: 21,400 Square Feet
Electronic Gaming Devices: 623
Table Games: 16
(1) Specialty Restaurant

(1) Specialty Restaurant RV Park (27-space)

Total Capital Investment in Property Since Company Purchase: \$54,662,946

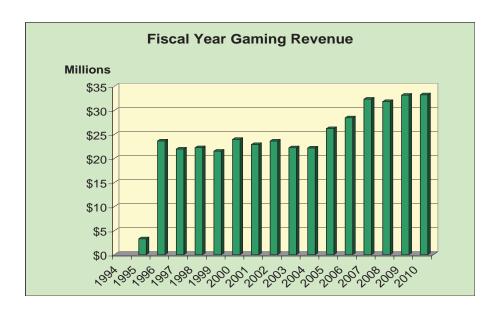
Total Capital Investment in Property for Fiscal Year: \$3,186,899

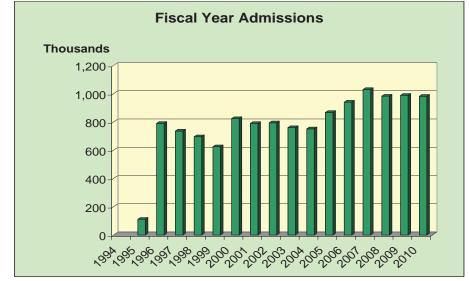
Total Employee Compensation: \$9,503,480 Real Estate/Personal Property Tax: \$284,372

State Sales Tax: \$164,893

State Withholding Tax on Jackpots: \$164,932 Federal Withholding Tax on Jackpots: \$111,883

City Lease Payments: \$100,000 Charitable Donations: \$26,267 Total Employment: 309 Minority Employment: 97 Female Employment: 187









City of Caruthersville

GAMING REVENUE EXPENDITURES	2007-08	2008-09		2010	2010-11 BUDGET
Drainage					
Drainage	\$575,907.50	\$	610,733.80	\$184,871.86	\$ 90,000.00
Water/Wastewater Improvements					
Water Tower Maintenance	\$ 12,646.00				\$ 55,000.00
Sewer Line Replacement		\$	229,545.50		
Hwy 84 Water line repair					\$ 70,000.00
Lift Station Replacement	\$301,795.58				
Street Improvements					
Miscellaneous Street Improvements	\$ 27,879.18			\$ 33,312.33	\$ 150,000.00
Public Safety					
CIF Funding	\$ 10,000.00				
Additional Police Officers		\$	97,233.21	\$ 106,573.50	\$ 105,000.00
Humane Shelter Building	\$ 4,120.00	\$	-		
Police Computer Software	\$ 16,476.13				
Police Equipment		\$	13,546.39	\$ 79,029.00	
Other Infrastructure					
Sidewalks	\$ 725.00	\$	1,272.40	\$ 1,254.15	\$ 10,000.00
Airport Improvements		\$	150,000.00		
Tennis Courts					\$ 50,000.00
Downtown Redevelopment		\$	43,820.63		
Yardwaste Site		\$	69,378.22		
Administration software/equipment					\$ 12,000.00
Demolition due to Tornado	\$ 41,500.00				
Riverfront Development		\$	150,000.00		
Economic Development					\$ 55,000.00
Community Betterment				\$ 33,312.33	\$ 10,000.00
Replace Phone system for City Hall				\$ 5,323.51	
TOTAL	\$991,049.39	<u>\$ 1,</u>	<u>365,530.15</u>	<u>\$443,676.68</u>	\$ 607,000.00

SOURCE: City of Caruthersville



New Police Truck

Improvements Accomplished from Local Gaming Revenues

Ward Avenue Project



Lumière Place

General Manager: Terri Porcaro 999 N. Second Street

St. Louis, MO 63102 (314) 881-7777

Date Licensed: December 19, 2007 Gaming Space: 75,000 Square Feet Electronic Gaming Devices: 2,062

Table Games: 68

Buffet, (4) Specialty Restaurants, Coffee House

Meeting Space, Ballroom 294-Room Hotel Parking Garage

Total Capital Investment in Property Since Company

Purchase: \$567,169,911
Total Capital Investment in Property for Fiscal Year: \$3,888,111

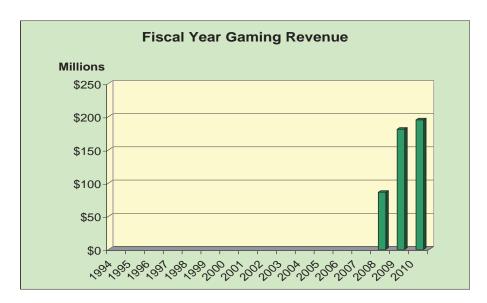
Total Employee Compensation: \$41,040,457

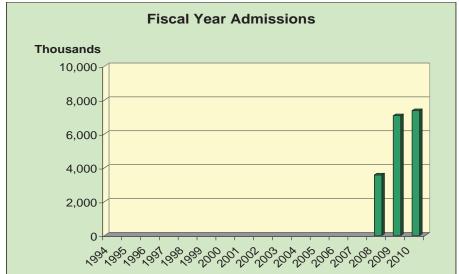
Real Estate/Personal Property Tax: \$6,360,956

State Sales Tax: \$1,295,949

State Withholding Tax on Jackpots: \$1,230,201 Federal Withholding Tax on Jackpots: \$1,171,559

Charitable Donations: \$272,280 Total Employment: 1,299 Minority Employment: 681 Female Employment: 613









City of St. Louis

Three Primary Sources:

2.1% AGR Tax: Allocated to support police patrols, fire marine unit supplies and conduct public safety related capital improvements on the riverfront.

Admission Fee: Allocated to the City's Capital Fund. These funds are budgeted each year for items such as arterial street paving, bridge repair, rolling stock

replacement, public building improvements, etc.

Port Authority Lease (2% of AGR): In addition to gaming taxes, this revenue is in the form of a lease payment

paid to the Port Authority. These funds are generally appropriated for for furthering housing and economic development efforts of the St. Louis Development Corporation (SLDC). (With recent closure of President Casino on Landing, these lease payments will cease in FY11.)

			FY07		FY08		FY09		FY10 ¹		FY11b
Public Safety	_										
Payment to Port Authority		\$	140,110	\$	140,000	\$	140,000	\$	140,000	\$	-
Police Patrols		\$	1,350,000	\$	1,350,000	\$	2,350,000	\$	5,782,653	\$	4,500,000
Fire Department Marine Unit Supplies		\$	21,433	\$	21,184	\$	22,653	\$	16,017	\$	25,000
Flood Wall Improvements		\$	-	\$	-	\$	1,000,000	\$	170,000	\$	1,000,000
Sul	btotal	\$	1,511,543	\$	1,511,184	\$	3,512,653	\$	6,108,670	\$	5,525,000
Capital Improvements											
Capital Fund Contribution	_	\$	2,700,000	\$	4,200,000	\$	5,750,000	\$	9,980,000	\$	5,285,000
Sul	ıbtotal	\$	2,700,000	\$	4,200,000	\$	5,750,000	\$	9,980,000	\$	5,285,000
Economic Development											
•		Φ	FO 000	Φ	400.000	Φ	700 000	Φ	700 000	Φ	705.000
Payment to Port Authority		\$	59,890	\$	460,000	\$	760,000	\$	760,000	\$	705,000
SLDC Economic Development (lease reve	enue)	\$	1,346,082	\$	989,308	\$	459,833	\$	407,386	\$	32,000
Sul	ıbtotal	\$	1,405,972	\$	1,449,308	\$	1,219,833	\$	1,167,386	\$	737,000
	Total	\$	5,617,515	\$	7,160,492	\$	10,482,486	\$	17,256,056	\$	11,547,000

Note:

SOURCE: City of St. Louis

Demolition of North Tucker Street Bridge



Improvements
Accomplished from
Local Gaming
Revenues



¹ FY10 actual gaming and lease revenue totaled \$13.5M. FY10 expenditures include appropriations of prior year surpluses of \$3.8M.

President Casino

General Manager: Chris Strobbe 1000 N. Leonor K. Sullivan Blvd. St. Louis, Missouri 63102 (314) 622-3000

Date Licensed: May 27, 1994 Gaming Space: 29,145 Square Feet Electronic Gaming Devices: 674

Table Games: 7

Total Capital Investment in Property Since Company

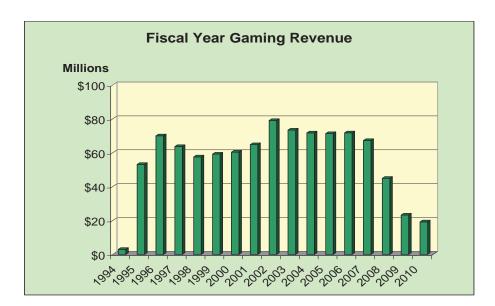
Purchase: \$47,181,504
Total Capital Investment in Property for Fiscal Year: \$3,124,415

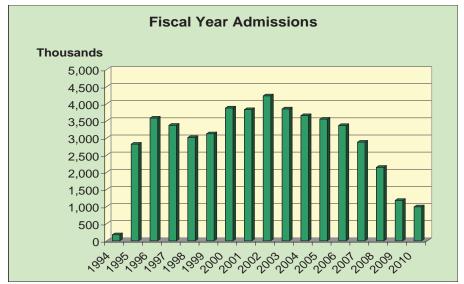
Total Employee Compensation: \$8,318,009 Real Estate/Personal Property Tax: \$208,016

State Sales Tax: \$54,628

State Withholding Tax on Jackpots: \$93,638 Federal Withholding Tax on Jackpots: \$216,349

City Lease Payments: \$415,899 Charitable Donations: \$5,244 Total Employment: 207 Minority Employment: 137 Female Employment: 104









City of St. Louis

Three Primary Sources:

2.1% AGR Tax: Allocated to support police patrols, fire marine unit supplies and conduct public safety related capital improvements on the riverfront.

Admission Fee: Allocated to the City's Capital Fund. These funds are budgeted each year for items such as arterial street paving, bridge repair, rolling stock replacement, public building improvements, etc.

Port Authority Lease (2% of AGR): In addition to gaming taxes, this revenue is in the form of a lease payment paid to the Port Authority. These funds are generally appropriated for for furthering housing and economic development efforts of the St. Louis Development Corporation (SLDC). (With recent closure of President Casino on Landing, these lease payments will cease in FY11.)

	FY07	FY08	FY09	FY10 ¹	FY11b
Public Safety					
Payment to Port Authority	\$ 140,110	\$ 140,000	\$ 140,000	\$ 140,000	\$ -
Police Patrols	\$ 1,350,000	\$ 1,350,000	\$ 2,350,000	\$ 5,782,653	\$ 4,500,000
Fire Department Marine Unit Supplies	\$ 21,433	\$ 21,184	\$ 22,653	\$ 16,017	\$ 25,000
Flood Wall Improvements	\$ -	\$ -	\$ 1,000,000	\$ 170,000	\$ 1,000,000
Subtotal	\$ 1,511,543	\$ 1,511,184	\$ 3,512,653	\$ 6,108,670	\$ 5,525,000
Capital Improvements					
Capital Fund Contribution	\$ 2.700.000	\$ 4.200.000	\$ 5.750.000	\$ 9,980,000	\$ 5,285,000
Subtotal	\$ 2,700,000	\$ 4,200,000	\$ 5,750,000	\$ 9,980,000	\$ 5,285,000
Economic Development					
Payment to Port Authority	\$ 59,890	\$ 460,000	\$ 760,000	\$ 760,000	\$ 705,000
SLDC Economic Development (lease revenue)	\$ 1,346,082	\$ 989,308	\$ 459,833	\$ 407,386	\$ 32,000
Subtotal	\$ 1,405,972	\$ 1,449,308	\$ 1,219,833	\$ 1,167,386	\$ 737,000
Total	\$ 5,617,515	\$ 7,160,492	\$ 10,482,486	\$ 17,256,056	\$ 11,547,000

Note:

SOURCE: City of St. Louis

Demolition of North Tucker Street Bridge



Improvements Accomplished from Local Gaming Revenues



FY10 actual gaming and lease revenue totaled \$13.5M. FY10 expenditures include appropriations of prior year surpluses of \$3.8M.

River City Casino

General Manager: Todd George 777 River City Casino Blvd. St. Louis, MO 63125 (314) 388-7502

Date Licensed: March 1, 2010 Gaming Space: 90,000 Square Feet Electronic Gaming Devices: 2,102

Table Games: 55

Buffet, (4) Specialty Restaurants, Coffee & Tea House

Total Capital Investment in Property Since Company

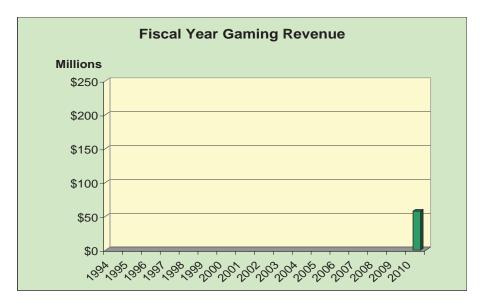
Purchase: \$342,568,448 Total Capital Investment in Property for Fiscal Year: \$160,537,618

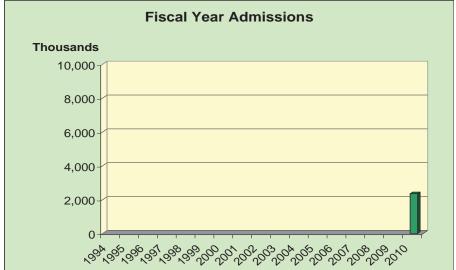
Total Employee Compensation: \$12,297,890 Real Estate/Personal Property Tax: \$22,180

State Sales Tax: \$204,828

State Withholding Tax on Jackpots: \$422,597 Federal Withholding Tax on Jackpots: \$352,022

City Lease Payments: \$1,000,000 Charitable Donations: \$63,395 Total Employment: 1,167 Minority Employment: 375 Female Employment: 464









St. Louis County

Casino Revenue Summary	lly 1, 2009 - ne 30, 2010	
Revenues:		
Admission Tax	\$ 1,739,999	
Gaming Tax	\$ 862,268	
Total	\$ 2,602,267	
Planned Expenditures: Police services	\$ 336,973	Six (6) new police officer positions to patrol the casino complex
Park maintenance	\$ 88,440	One (1) new maintenance worker position and required equipment to perform maintenance on recreational trails being constructed adjacent to the complex
Highway maintenance	\$ 185,000	Road & bridge and traffic signal maintenance associated with the new complex
Reserved for future use	\$ 1,991,854	
Total	\$ 2,602,267	

The River City Casino opened to the general public on March 4, 2010, providing St. Louis County with \$2.6 million in tax revenues prior to June 30, 2010.

SOURCE: St. Louis County

Improvements
Accomplished from
Local Gaming
Revenues



Terrible's Mark Twain Casino

General Manager: Gerry Smriga 104 Pierce Street

LaGrange, Missouri 63448

(573) 655-4770

Date Licensed: February 1, 2005 Gaming Space: 18,000 Square Feet Electronic Gaming Devices: 656

Table Games: 14 (1) Specialty Restaurant Meeting Space

Total Capital Investment in Property Since Company Purchase: \$20,054,736

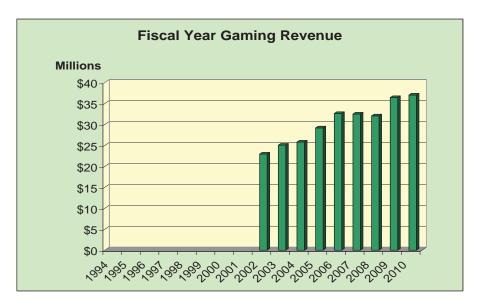
Total Capital Investment in Property for Fiscal Year: \$1,068,977

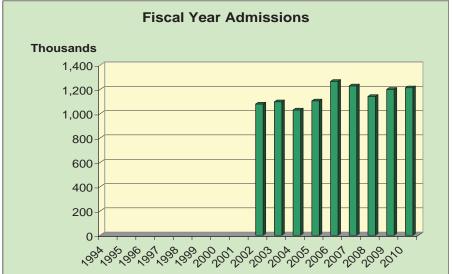
Total Employee Compensation: \$5,667,795 Real Estate/Personal Property Tax: \$286,114

State Sales Tax: \$100,058

State Withholding Tax on Jackpots: \$186,192 Federal Withholding Tax on Jackpots: \$354,303

Charitable Donations: \$19,904 Total Employment: 238 Minority Employment: 20 Female Employment: 133





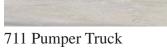


City of LaGrange

Department	2010/2011 Adopted Budget
Parks/ Recreation	
Boat Dock	\$50,000.00
Ballpark Upgrades	\$30,800.00
Streets	
Backhoe and dump truck and other equipment	\$119,000.00
Road Maintenance	\$60,000.00
Water	
Water Well Rehabilitation	\$178,000.00
New Water Lines	\$40,000.00
Wastewater	
New Sewer Treatment Plant	\$400,000.00
Sewer Line repairs	\$25,000.00
Public Safety	
Upgrade of Police Equipment	\$10,000.00
Vehicle	\$26,000.00
Animal Shelter	\$30,000.00
Upgrade of Fire Equipment	\$69,750.00
Replace ambulance vehicle body	\$25,000.00
Total	\$1,063,550.00

SOURCE: City of LaGrange







Generator at Water Well

Improvements Accomplished from Local Gaming Revenues



Concession Stand



Terrible's St. Jo Frontier Casino

General Manager: Craig Travers 777 Winners Circle St. Joseph, Missouri 64505 (816) 279-5514

Date Licensed: February 1, 2005
Gaming Space: 18,000 Square Feet
Electronic Gaming Devices: 550

Table Games: 11

Buffet & (1) Specialty Restaurant

Meeting Space

Total Capital Investment in Property Since Company

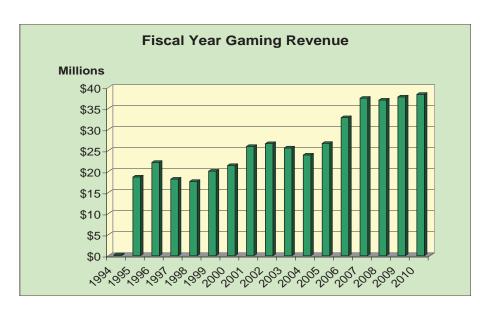
Purchase: \$33,620,541
Total Capital Investment in Property for
Fiscal Year: \$1,397,565

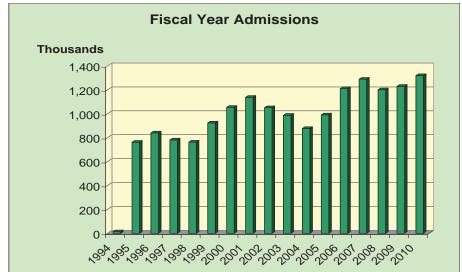
Total Employee Compensation: \$7,478,130 Real Estate/Personal Property Tax: \$258,134

State Sales Tax: \$224,633

State Withholding Tax on Jackpots: \$197,368 Federal Withholding Tax on Jackpots: \$385,063

Charitable Donations: \$35,251 Total Employment: 280 Minority Employment: 18 Female Employment: 149









City of St. Joseph

CATEGORY	FY2008/09	FY2009/10
City Sponsored Festivals / Celebrations	63,500	65,000
Tour of Missouri	15,000	10,000
ANG "Sound of Speed" Air Show	О	15,000
Downtown Development & Revitalization		
Downtown Clean-up Program	9,700	9,700
Downtown Revitalization DREAM Initiative	30,000	19,500
Downtown Partnership Contract	21,500	22,500
Allied Arts Contribution	0	10,000
Infrastructure		
Hike & Bike Trails	56,560	0
Living History Preserve Project	48,293	50,000
Phil Welsh Stadium Renovations	598,266	356,350
Projects for Better Historic Preservation/		
Property Maintenance Activity	165,084	200,000
Economic Development		
Professional Services - Outside Legal Issues	99,165	185,000
Chamber of Commerce - Marketing Campaign	25,000	25,000
C of C - Economic Development Contract	165,000	165,000
Community Alliance Partnership	12,000	12,000
Industrial Life Science Institute	40,000	20,000
Ferguson Group	18,933	18,933
MO-KAN	25,000	25,000
Professional Services-City initiated TIF proj.	34,730	5,000
Shop St. Joe Campaign	2,000	2,000
Minor Equipment	8,925	608
Other		
Public Awareness/Education	50,200	50,000
City's Rosecrans Airport-Operations Support	0	60,000
City's Parking Maintenance-Operations Support	0	12,950
City's Nature Center-Operations Support	100,000	50,000
Gaming Portion of State Petition Audit Cost	8,000	0
YMCA - Emergency Elevator Repair	33,040	0
Social Welfare Board - Supplemental Contribution	0	15,000
Teen Community Alcohol Awareness Program	3,000	0
Coleman Hawkins Statue - Contribution	500	0
State Legislative Lobbyist	9,900	9,900
Total Expenditures	1,643,296	1,414,441

SOURCE: City of St. Joseph



Improvements Accomplished from Local Gaming Revenues Living History Project







Buchanan County

	2008	2009	
	ACTUAL	ACTUAL	2010
	EXPENDITURES	EXPENDITURES	BUDGET
Health and Welfare			
Social Welfare Board	245,000.00	183,750.00	291,250.00
Health Department	124,471.71	79,209.27	95,008.50
Mercy Hosptial	15,000.00	0.00	0.00
Public Services			
Extension Council	92,900.04	92,900.04	92,900.00
Soil & Water Conserv.	10,000.00	10,000.00	5,000.00
General Accounts			
Community Support	96,818.79	34,152.75	55,000.00
Public Defender Lease	43,880.07	44,184.13	46,500.00
Hazmat Team Expenses	4,974.00	0.00	0.00
General Expenses	114,557.33	31,123.00	50,070.22
Professional Services	145,323.35	114,585.55	110,000.00
Empower Plant	100,000.00	0.00	0.00
Tower Expenses	184,000.00	275,836.71	271,160.00
General Fund Admin Fee	0.00	460,000.00	421,000.00
TOTAL	1,176,925.29	1,325,741.45	1,437,888.72

SOURCE: Buchanan County



Fiscal Year 2010 Project Summary

	25	8	82	85	88	78	41	\$	=	4	19	62	99	
Female Salaried Employees		65		1		2			101		1			755
Female Employment	104	776	510	149	574	187	219	584	722	284	133	613	464	5,319
Minority Salaried Positions	28	31	38	2	26	12	26	39	43	2		56	35	342
Minority Employees	137	641	384	18	394	6	238	496	617	75	20	189	375	4,132
City Lease Payments	\$ 415,899		\$ 4,847,802		\$ 3,889,949	\$ 100,000	\$ 2,801,840	\$ 215,000			•		\$ 1,000,000	13,270,490
Charitable Donations	\$ 5,244	\$ 248,015	\$ 475,241	\$ 35,251	\$ 432,255 \$	\$ 26,267	\$ 65,600	\$ 373,431	65,075	\$ 33,000	\$ 19,904	\$ 272,280	\$ 63,395	\$ 2,114,958 \$13,270,490
State Sales Tax	54,628	2,021,851	910,572	224,633	\$ 1,124,122	164,893	412,937	1,292,917	1,454,217	254,000	100,058	1,295,949	204,828	\$ 9,515,605
Real Estate Property Tax	208,016 \$	6,701,547 \$	2,870,934 \$	258,134 \$	3,688,717	284,372 \$	530,615 \$	4,885,642 \$	5,105,792 \$	611,000 \$	286,114 \$	\$ 956'096'9	22,180 \$	\$ 31,814,019 \$
Total Employee R Compensation Pro	8,318,009 \$	52,914,283 \$	37,944,328 \$	7,478,130 \$	41,059,475 \$	9,503,480 \$	17,009,600 \$	43,364,733 \$	50,208,207 \$	14,851,000 \$	5,667,795	41,040,457 \$	12,297,890 \$	341,657,387 \$
G TAX TAGE OF E TOTAL Com	\$ %0	69	%0	\$ %6	ક્ક	\$ %06.	\$ %	es	es	\$ %29	\$ %7	બ્ર	69	S
ES GAMING TAX OF PERCENTAGE O L STATE TOTAL	1.10%	16.52%	11.10%	2.19%	11.20%	1.90	4.67%	13.67%	16.47%	4.62	2.12%	11.16%	3.29%	100%
ADMISSION FEES GAMING TAX PERCENTAGE OF PERCENTAGE OF STATE TOTAL	1.84%	15.33%	9:94%	2.45%	10.20%	1.83%	5.55%	13.96%	14.31%	4.25%	2.25%	13.70%	4.36%	100%
SPACE (SQ FT)	29,145	130,000	62,000	18,000	006,8300	21,400	45,300	140,000	120,000	28,000	18,000	75,000	000'06	840,145
SLOT	674	2,748	1,973	220	1,761	623	1,197	2,925	2,703	981	929	2,062	2,102	20,955
TABLE	7	72	89	=	22	16	22	74	78	19	4	88	SS	539
EMPLOYEES	207	1,685	382	280	1,180	308	433	1,295	1,476	520	238	1,299	1,167	11,071
ESTIMATED CAPITAL INVESTMENT*	\$ 47,181,504	60,645,847 \$ 756,213,358	40,735,812 \$ 229,075,960	\$ 33,620,541	41,114,050 \$ 332,971,840	\$ 54,662,946	95,110,500	\$ 403,203,303	60,478,634 \$ 539,456,513	\$ 97,555,000	\$ 20,054,736	\$ 567,169,911	342,568,448	3,518,844,560
GAMING TAX (b)	4,036,188 \$			8,056,241		6,978,015	17,142,713 \$	50,189,087		16,944,818	\$ 929,277,7	40,966,780	12,074,564 \$	367,135,424
ADJUSTED GROSS RECEIPTS	19,219,945 \$	288,789,747	193,980,055 \$	38,363,052 \$	195,781,189 \$	33,228,641	81,631,967	238,995,653 \$	287,993,494	80,689,611	37,012,742	195,079,904	57,497,923	107,598,024 \$ 1,748,263,923 \$ 367,135,424 \$ 3,518,844,560
ADGROS	69	49		69		69	69	69		69	69	49	69	\$ 1,
ADMISSION FEES (a)	1,984,452 \$	16,492,440	10,700,366	2,640,414	\$ 10,975,996 \$	1,964,694	5,975,712 \$	15,026,062	15,400,462 \$	4,577,418	2,425,460 \$	14,738,772	4,695,776	
ADMISSIONS	992,226	8,246,220	5,350,183 \$	1,320,207	5,487,998	982,347	2,987,856	7,513,031	7,700,231	2,288,709 \$	1,212,730 \$	7,369,386	2,347,888	53,799,012 \$
LOCATION OPENING DATE	27-May-94	27-May-94	22-Jun-94	24-Jun-94	22-Sep-94	27-Apr-95	18-Oct-96	16-Jan-97	11-Mar-97	06-Dec-01	25-Jul-01	19-Dec-07	01-Mar-10	
CASINO / LOCATION	President Casino	Ameristar Casino St. Charles	Argosy Riverside Casino	Terrible's St. Jo Frontier Casino	Harrah's North Kansas City	Lady Luck of Caruthersville	Isle of Capri Kansas City	Ameristar Casino Kansas City	Harrah's Maryland Heights	Isle of Capri Boonville	Terrible's Mark Twain Casino	Lumiere Place	River City Casino	GRAND TOTALS



^{*} Figures reflect the current property investments since company purchase as reported to MGC.

(a) 50% of Admission Fees go to the State, with the remaining 50% to the Local Home Dock.

(b) 90% of Gaming Taxes go to the State, with the remaining 10% to the Local Home Dock.

The figures published in this report are subject to adjustment.