



NOAA activities in support of in situ validation observations for satellite ocean color products

Veronica P. Lance* With contributions from Mike Ondrusek and VIIRS Cal/Val Cruise Team Members

*Global Science & Technology, Inc.







Acknowledgements

- NOAA/JPSS Ocean Color Cal/Val team
- Officers and crew of the NOAA Ship Nancy Foster
- NOAA OMAO
- NOAA JPSS program
- NOAA STAR Ocean Color EDR team
- NOAA CoastWatch/OceanWatch Central







Outline

- NOAA dedicated to VIIRS Cal/Val cruises: 2014, 2015, upcoming 2016 (and beyond)
 Collaborations and other cruises of opportunity
- NOAA Optical Instrument Calibration Lab
 NOAA support of MOBY and four AERONET-OC sites
- Data assembly, distribution and archiving







NOAA dedicated to VIIRS Cal/Val cruises: 2014, 2015, upcoming 2016 (and beyond)



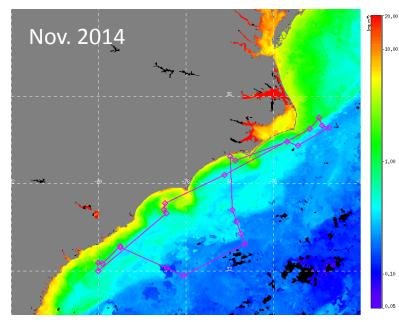


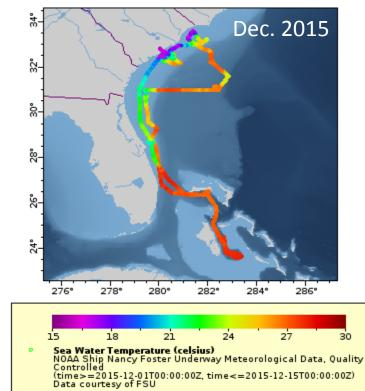
8/22/2016



Cruise Tracks

Both 2014 (November) and 2015 (December) cruises departed from *Foster's* home port of Charleston, SC







8/22/2016



Next Cruise: 3-21 October 2016 14 days at sea (+5 days staging, destaging) NOAA Ship *Nancy Foster* From Charleston, SC NF-16-08







Participating Institutions

US Agencies:

NOAA/STARU. Southern MississippiNASA/GSFCU. MiamiNational Institute ofU. South FloridaStandards and TechnologyU. Massachusetts – Boston(NIST)City College of NYNaval Research LabLDEO at Columbia(Stennis)Image: Standard Sta

International:

Universities:

Joint Research Centre of the European Commission (2014)







Representative Measurements

In water profiling, surface floating and above water ocean radiometry




Apparent Optical Properties (AOPs) – Remote sensing reflectance - Simultaneous profiles with several instruments (e.g. HyperPro; MicroPro (2014 only); C-OPS; also several handheld and deck-mounted instruments)





CONTRACTION OF CONTRACT

Representative Measurements In water profiling, surface floating and above water ocean radiometry










Representative Measurements In water profiling, surface floating and above water ocean radiometry



Inherent Optical Properties (IOPs) -Total absorption; CDOM absorption; scatter and backscatter; fluorometry (chlorophyll, CDOM, phycoerythrin)



8/22/2016






Representative Measurements Flow-through continuous measurements

IOPs - Beam

attenuation/scattering; backscatter; CDOM and chlorophyll fluorescence Phytoplankton characterization -

Dynamic imaging particle analysis (FlowCam); phytoplankton functional groups; chlorophyll and phycobilipigments; photosynthetic efficiency (2014 only)










Representative Measurements

Discrete water sampling and analyses Filter pad spectral absorption HPLC phytoplankton pigment analyses **CDOM** absorption **Dissolved organic carbon** Particulate organic carbon and particulate nitrogen Fluorometric extracted chlorophyll Suspended particulate material Particle fluorescence and digital imaging (FlowCam) Variable fluorescence (2014 only) Advanced Laser Fluorometer (ALF; 2014 only) Phycobilipigment concentration (2014 only)







Large (>10µm) Phytoplankton Cells








Data Submission and Archiving

•2014 Cruise (NF-14-09) Data– Initiated archive with NCEI with data on hand. Ascension number and DOI are TBD. Please submit outstanding datasets.

2014 Cruise (NF-15-13) Data— Assembling datasets now – please submit your data.







15

Accounting of Cruise Data Submissions NF-14-09

2014	Group	Dataset		2014
	NOAA/STAR (Mike)	Hyperpro profiling (Rrs, etc.)	only matchup stations (n=9)	
Pg 1 of 2		ECO Pucks on Hyperpro 2x triplets (Chl, CDOM,		
	NOAA/STAR (Mike)	phycoerythrin, bb at 443, 450 860)		
	NOAA/STAR (Mike)	chl-a fluorometric (method?)		
	NOAA/STAR (Mike)	Microtops		
	NOAA/STAR (Mike)	ASD (Rrs - above water)		
	NOAA/STAR (Eric)	TSM		
			only matchup stations (n=9 this might be	
	Stennis (Ryan - USM)	ASD (Rrs - above water)	everything for handheld)	
	Stennis (NRL)	ASD (Rrs - above water)	?	
			only matchup stations (n=9; check on whether	r
	Stennis (Ryan)	Hyperpro (Rrs - floating)	more stations for floating)	
	Stennis (Bob)	Flowthrough ac9 unfiltered (a, b, c)	X	
	Stennis (Bob)	Flowthrough ac9 filtered (ag, ap,	X	
	Stennis (Bob)	Flowthrough (bb)	x	
	Stennis (?)	Microtops		
	UMB (Jianwei)	SBA floating hyperpro (Rrs)	X	
	UMB (Jianwei)	IOP BB9 (bb)	X	
	UMB (Jianwei)	IOP ACS180 filtered and unfiltered (apg, cpg)	х	
	UMB (Junfang)	Spectral Evolution Handheld		
	USF (David)	Filter Pad Absorption (ap, ad, aph)	х	
	USF (David)	Chlorophyll (Welschmeyer)	х	
SATELLITE SLS	USF (David)	Chlorophyll (Acidification)	x	
ST CONTRACTOR	USF (David)	ASD HandHeld above water (Rrs)	7 stations - (this is probably everything they have	ave?)
UPSS a	USF (?)	Microtops	Meeting,	
07.	USF (?)	Hyperpro	st 2016	





2014	Group	Dataset		2014
2014	CCNY	Hypersas-POL		
Pg 2 of 2	CCNY	GER		
	CCNY	Microtops		
		Micropro (profiling; Es, Ed, Lu, Kl?, Kd, Eu,		
	JRC (Giuseppe)	Ku, R, Q, Rrs nLw	x	
	JRC (Giuseppe)	IOPs in same file, maybe calculated??	x	
		TRIoS- he says most data no good - good		
	JRC (Giuseppe)	at 5 stations)		
	NASA(Scott)	C-OPS (profilling Rrs: Ed, Lu, Es,	x	
	NASA(Scott)	IOPS (acs, unfiltered: cgp, agp, ag,)	x	
	NASA(Scott)	IOPS (ac9, filtered: ag)	x	
	NASA(Scott)	IOPS (bb3: bbp)	x	
	NASA(Scott)	IOPS (VSF-9: VSF)	x	
	NASA(Scott)	HyperSAS		
	NASA (Aimee)	POC		
	NASA (Aimee)	DOC		
	NASA (Aimee)	CDOM		
	NASA (Aimee/Crystal)	HPLC	x	
	LDEO (Joaquim)	ALF		
	LDEO (Joaquim)	FIRe		
	LDEO (Joaquim)	bbe		
A SATELLITE SUSTREE	LDEO (Joaquim)	phyocobilipigments		
	LDEO (Joaquim)	Flow Cam		
	LDEO (Joaquim)	microscopy		
	U. Miami (Ken)	NURADS (8 stations)	X	
	NIST	n/a		
NOAANASP.	8/22/2016	2016 STAR/JPSS Annual Science College Park, MD, 8-12 Augu		





VIIRS Cal/Val Cruises

Accounting of Cruise Data Submissions NF-15-13

2015	Group	Dataset	Dec-15
Pg 1 of 2	NOAA/STAR (Mike)	Hyperpro profiling (Rrs)	
. 8 - •		ECO Pucks on Hyperpro 2x triplets (Chl, CDOM,	
	NOAA/STAR (Mike)	phycoerythrin, bb at 443, 450 860)	
	NOAA/STAR (Mike)	chl-a fluorometric (Welschmeyer)	
	NOAA/STAR (Mike)	ASD (Rrs - above water)	check for completeness
	NOAA/STAR (Eric)	TSM	
	Stennis (Ryan - USM)	ASD (Rrs - above water)	check for completeness
	Stennis (NRL)	ASD (Rrs - above water)	check for completeness
	Stennis (Ryan)	Hyperpro (Rrs - floating)	
	Stennis (Bob)	Flowthrough ac9 unfiltered (a, b, c)	
	Stennis (Bob)	Flowthrough ac9 filtered (ag, ap,	
	Stennis (Bob)	Flowthrough (bb)	
	UMB (Jianwei)	RISBA (was SBA) floating hyperpro (Rrs)	
		IOP BB7FL2 (bb at 412, 440, 488, 532, 595, 695,	
	UMB (Jianwei)	715; CDOM fl; Chl fl)	
	UMB (Jianwei)	IOP ACS180 filtered and unfiltered (apg, cpg)	
	UMB (Guoqing)	Flow Cytobot	
	UMB (Junfang)	Spectral Evolution Handheld	check for completeness
	USF (David)	Filter Pad Absorption (ap, ad, aph)	x (rec'd but trouble unzipping)
	USF (David)	Chlorophyll (Welschmeyer)	x (rec'd but trouble unzipping)
	USF (David)	Chlorophyll (Acidification)	x (rec'd but trouble unzipping)
	USF (David)	CDOM absorption (new for 2015 from ap sampling)	x (rec'd but trouble unzipping)
SATELLINE SASA	USF (David)	ASD HandHeld above water (Rrs)	check for completeness
	USF (?)	Microtops	?
	USF (?)	Hyperpro - profiling	· x (rec'd but trouble unzipping)
NOAANASA.W		College Park, MD, 8-12 August 2016	(







	Group	Dataset	Dec-15
2015	CCNY	Hypersas-POL	only for matchup stations; only at VIIRS channels
Pg 2 of 2	CCNY	ASD	only for matchup stations; only at VIIRS channels
			only for matchup stations; only at VIIRS
	CCNY	GER	channels
	OSU (Nick)	Hyperpro - profiling	x
	OSU (Nick)	Spectral Evolution Handheld	check for completeness
	NASA(Scott)	C-OPS (profilling Rrs: Ed, Lu, Es,	
	NASA(Scott)	C-OPS (profilling Rrs: Ed, Lu, Es,	
	NASA(Scott)	IOPS (acs, unfiltered: cgp, agp, ag,)	
	NASA(Scott)	IOPS (ac9, filtered: ag)	
	NASA(Scott)	IOPS (bb3: bbp)	
	NASA(Scott)	IOPS (VSF-9: VSF)	
	NASA(Scott)	HyperSAS	
	NASA (Joaquin C.)	POC	
	NASA (Joaquin C.)	DOC	
	NASA (Joaquin C.)	CDOM	
	NASA (Joaquin C.)	HPLC	X
	LDEO (Joaquim G.)	Nutrients (N, P, Si)	
	LDEO (Joaquim G.)	Flow Cam	
	U. Miami (Ken)	NURADS (8 stations)	X
	NIST	n/a	







Collaborations and cruises of opportunity NOAA


JPSS/VIIRS external cal/val teams (ongoing) Puerto Rico; Hawaii; Gulf of Mexico; West Coast/California; **Chesapeake Bay; etc.** NOAA OAR Ocean Acidification Program ECOA – East Coast US WCOA – West Coast US NOAA Coral Reef Watch Puerto Rico; Hawaii; Australia NOAA/STAR research Chesapeake Bay, etc. **NASA/South Korea** ("KORUS" May-June 2016) Australia CSIRO – June-July 2016



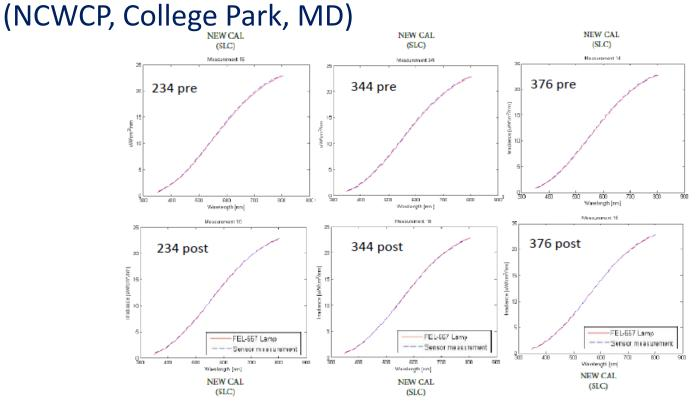
CORAL – Upcoming Late Aug – Oct 2016



VIIRS Cal/Val Etc.



NOAA Optical Instrument Calibration Laboratory






In collaboration with NIST



VIIRS Cal/Val Etc.



NOAA support of MOBY





8/22/2016





NOAA support of 4 AERONET-OC Sites



WavCIS
Stennis, Gulf of Mexico
Eureka
OSU & USC, US West Coast
LISCO
CCNY, Long Island Sound

Lake Erie NOAA/GLERL and UNH







Summary

Successful 2014 and 2015 cruises
 Next cruise NF-16-08: 3-21 October 2016 (14 days)
 Participants, please submit outstanding datasets

for 2014 & 2015

